

2020-21 AIA GIRLS BASKETBALL 2A-6A STATE CHAMPIONSHIPS

PRESENTIED BY LERNER AND ROWE

Tuesday, March 9 • First Round (3A-6A) (High Seed) Wednesday, March 10 • First Round (2A) (High Seed) Friday, March 12 • Quarterfinals (3A-6A) (High Seed) Saturday, March 13 • Quarterfinals (2A) (High Seed) Wednesday, March 17 · Semifinals (3A-6A) (High Seed) Friday, March 19 • Semifinals (2A) (Rancho Solano/Scottsdale Christian) Saturday, March 20 • Championship (2A/4A) (St. John Paul II - Avondale) Saturday, March 20 • Championship (3A) (Eastmark - Mesa) Saturday, March 20 • Championship (5A-6A) (Mesquite - Gilbert)



The AIA would like to thank the following individuals for their help with the AIA Boys Basketball State Championship presented by Lerner & Rowe.

The principals, athletic directors, athletic staff and district administrators for Rancho Solano Prep, Scottsdale Christian Academy, St. John Paul II Catholic High School, Eastmark High School and Mesquite High School.

Basketball administrator: Dan Nero

Program design and content: Seth Polansky, Jose Garcia, Andy Morales, Les

Willsey, George Werner, Jason Urasky Front cover photo: Chris Stanley/MaxPreps

Inside cover photo: Mark Jones/MaxPreps

AIA

ARIZONA INTERSCHOLASTIC ASSOCIATION

Welcome to the State Championships



On behalf of the Arizona Interscholastic Association, I would like to welcome all the participants, coaches, family and friends to our state championships. It is our pleasure to create an event that fans will enjoy and think about for years to come.

The AIA recognizes the hard work strength it took to get here, as well as the sacrifices made along the way. The membership continues to grow, opening more avenues for participation. And for that, we say thank you. The student-athletes, administrators, coaches and families have all earned our gratitude. You are what drives us.

While attending this championship, we hope that it is an enjoyable experience for all. The lessons learned regarding sportsmanship and fair play are elevated here. Athletics are an extension of the classroom, which is why we accentuate the "student" in student-athlete.

With the challenges we face this year it is even more important to adhere to guidelines and respect rules that are in place for the safety and well-being of our participants. With your help we can show all those involved with the championships that we can overcome external difficulties by coming together as an AIA community. These championships are only possible because of you.

State championships are just a springboard to the success these student-athletes will achieve when the competition is over. In the process of deriving enjoyment from participation in athletics, our student-athletes are learning lifelong skills that will help them develop into healthy adults and productive citizens. National research continues to validate that students involved in extracurricular activities attend more days of school, perform better in the classroom and have less behavioral issues. This also includes lower dropout, alcohol and drug abuse rates as compared to those who do not participate. The benefits of participation are extensive.

Since the AIA's inception in 1913, the association vigorously defends and promotes the positive developments of athletics, creates a culture that fosters self-governance and ethical behavior, and teaches, enforces, advocates and models the principles of the Arizona Accord and "Pursuing Victory With Honor." Today, over 130,000 student-athletes statewide benefit from the leadership of our Board, administrators and hard-working coaches on an annual basis as we are "building character now ... for the future."

As you enjoy all the championship contests, please show respect to those around you. Displays of good sportsmanship will place you in high regard along with your school and your community, and remind us all that, sports are meant to be fun and enjoyed by not only those participating, but those in attendance.

The AIA hopes this championship, as well as any others you may attend, achieves the level of excellence our student-athletes deserve. Remember that these are "our students, our teams ... our future."

DAVID HINES AIA Executive Director

A A INTERSCHOLAST ASSOCIATE BOARD



DAVID HINES Arizona Interscholastic Association



PRESIDENT TONI CORONA Athletic Director Safford HS 3A Conference



Athletic Director Superior Jr./Sr. HS 1A Conference



MEMBER RICKY GREER Athletic Director Hopi HS 2A Conference



JEANNINE BRANDEL Athletic Director Flagstaff HS 4A Conference



JIM DEAN District Administrator Dysart Unified School Dist. 5A Conference



ZACH MUNOZ, Ed.D District Administrator Phoenix Union HS Dist. 6A Conference



MEMBER RENEE REGIOLI Athletic Director Queen Creek HS AIAAA



JIM LOVE Governing Board Member Flowing Wells Unified School Dist. AZ School Boards Assoc.



MEMBER CAMILLE CASTEEL, Ed.D Superintendent Chandler Unified School Dist.

Arizona School Administrators



TIM CARTER Superintendent Yavapai County Schools Cognia





2021 AIA Girls Basketball 6A State Championship





VALLEY VISTA, HAMILTON HAVE SHOT AT 6A GIRLS HOOPS TITLE REMATCH

by Les Willsey, AZPreps365

For several weeks now it's been arguably apparent the four best teams in 6A girls basketball are Hamilton, Valley Vista, Xavier Prep and Perry.

With the bracket release, however, only three of the four have a chance to reach the semifinals. Perry ended up a slot lower after losing its final regular season game to remove the possibility of all four reaching the semis. That's no disrespect to Dobson, Westwood Mesa High and Highland, who have produced competitive, successful seasons. So prepare for a championship come March 20 featuring Hamilton or Perry against Valley Vista or Xavier. It's going to be that simple.

Here are the 6A first-round matchups:

#16 Cibola (13-3) at #1 Hamilton (16-1)

#9 Sandra Day O'Connor (12-4) at #8 Perry (12-5)

#12 Desert Vista (12-4) at #5 Westwood (15-3)

#13 Desert Ridge (13-5) at #4 Dobson (13-2)

#14 Tucson (8-5) at #3 Xavier Prep (11-3)

#11 Pinnacle (12-6) at #6 Mesa (12-4)

#10 Rincon (11-3) at #7 Highland (14-1)

#15 Boulder Creek (9-7) at #2 Valley Vista (13-1)

The aforementioned four teams at a glance for the tournament that begins Tuesday March 9:

#1 Hamilton earned its seed with a 16-1 record. The Huskies have won 10 games in a row since their only loss to Perry. They've knocked off Valley Vista, Perry, Xavier Prep twice and Mesa teams ranked in the top eight. They also locked up last week with 4A No. 1 Seton Catholic and won with a late run in the final quarter in highly-anticipated matchup.

#2 Valley Vista has won three of the last four 6A titles. The Monsoon enjoyed playing an improved schedule with substitute games for three region foes who had their seasons cancelled due to COVID-19. Their schedule was front-loaded with the likes of Xavier, biggest rival 5A Millennium, Westwood and 4A top 4 Mesquite . They won all those games and lone loss was to Hamilton. The schedule has lightened up the second half, but with no signs of letdown as evidenced by is 10-game winning streak.

#3 Xavier Prep started a little slow breaking in a couple of freshmen in its starting lineup. It didn't help the opening games were against Valley Vista and Hamilton. The Gators posted an 11-3 record, beat Perry twice in an 11-1 finish. Xavier's starting lineup consists of a senior, two sophomores and two freshmen.

#8 Perry's second loss to Xavier to end the season (a buzzer beater) dropped the Pumas to the same bracket with Hamilton. If Hamilton and Perry win first round games as expected they will meet in the quarterfinals. The good note for Perry is it split two games with its top region rival. Perry had four players who started last year transfer to various programs. That left several new faces joining two returning players and they took time to meld. Perry (12-5) opened the season 4-4 and had its eight-game win streak stopped last Friday.

#4 Dobson, #5 Westwood, #6 Mesa and #7 are likely to win first-round games. The best opportunity to reach the semi-finals should fall to Dobson or Westwood.



An all-around player, Valley Vista senior Marisa Davis leads the team in rebounds and is second in scoring. (Robert Knox photo/MaxPreps)







Alignment 6A Desert Southwest

Region 5-0

Standings #1

Conference 9-3

Rank #16

Overall 13-3

No.	Name	Pos.	Yr.	Ht.
1	Valeria Robles	G	So	5'4"
2	Isabela Molina	PG	Fr	5'4"
3	Kiara Hinton	G	So	5'7"
4	Madison Mathews	F	Sr	5'7"
5	Myna Johnson	G	Jr	5'6"
10	Quinn Thompson	F	Sr	5'8"
12	Rori Hoffmeyer	С	So	6'1"
13	Mia Soria	G	So	5'5"
23	Sierra Bomhower	G	Fr	5'8"
24	Ariana Luera	PG	Sr	5'3"
25	Sierra Buck	С	Sr	6'1"

Date		Opponent	Resu	ılt
1/22	vs	Basha	W	65-31
1/26	vs	San Lu <mark>is</mark>	W	87-10
1/28	@	Kofa	W	78-7
2/02	@	San Luis	W	86-18
2/04	@	Des. Ridge	L	31-34
2/05	vs	Kofa	W	92-2
2/11	@	Mtn Pointe	W	48-43
2/16	vs	Gila Ridge	W	50-10
2/18	@	Maricopa	W	56-25
2/19	@	Chandler	W	43-34
2/23	@	Yuma	W	57-30
2/24	@	Boulder Cr	L	37-47
2/25	@	Gila Ridge	W	56-34
3/02	VS	Yuma	W	60-29
3/04	VS	Corona Sol	W	45-38
3/05	@	Westwood	L	49-51
3/09	@	Hamilton		





Hamilton *Huskies*





Alignment 6A Premier

Region 7-1

Standings #1

Conference 15-1

Rank #1

Overall 16-1

No.	Name	Pos.	Yr.	Ht.	Date	Opponent	Res	ult
3	Graciela Roybal	PG, SG	Sr	5'3"	1/19 @	Perry	W	75-53
4	Amyah Reaves	PG, SG	Sr	5'6"	1/22 vs	Xavier	W	57-37
5	Amari Burnette	SG, SF	Sr	5'9"	C	Chandler	W	64-26
10	Haili Trevino gonzales	SG	Sr	5'4"	, and the second	O'Connor	W	62-55
11	Amy Knox	G	Sr	5'6"	1/29 vs		W	82-6
12	Amber Cly	G	So	5'6"	2/02 @		W	64-22
	•				2/05 vs	•	L	46-56
13	Sia Jonet Burley	G	So	5'6"	2/09 @	Xavier	W	66-47
21	Raina Campos-Scott	F	So	6'1"	2/10 @	Des. Ridge	W	52-32
22	Vanessa Washington	PG, SG	Sr	5'5"	2/11 vs	Mesa	W	59-44
24	Reanna Farrington	PF	Fr	5'8"	2/12 vs	Vall Vista	W	41-33
32	Ella Malee	G	Fr		2/16 @	Liberty	W	65-19
33	Savanna Creal	SG	Fr	5'8"	2/19 @	Pinnacle	W	61-29
34	Breanna Sommers	SF	Fr	5'8"	2/20 @	Corona Sol	W	61-24
					2/26 vs	Chandler	W	59-40
44	Raegan Farrington	PF, SF	Sr	6'1"	3/02 @	Seton	W	42-30
					3/05 vs	Basha	W	58-28
					3/09 vs	Cibola		





Sandra Day O'Connor Eagles





Alignment 6A Desert Valley
Region 8-1
Standings #1
Conference 11-4
Rank #9

Overall 12-4

No.	Name	Pos.	Yr.	Ht.	Date	Opponent	Resi	ult
1	Elle Walker	PG, SG	Sr		1/19 @	Pinnacle	W	53-30
2	Paris Atuahene	PG, SG	Sr	5'4"	1/22 VS	Mtn Ridge	W	71-42
3	Leyah Gewargis	PG	Jr	5'3"	1/28 vs	Hamilton	L	55-62
4	Alex Vasquez	G	Sr	5'3"	1/29 @	Chaparral	W	65-30
5	Diya Venkat	G	So	5'6"	2/02 vs	Boulder Cr	W	42-30
10	Thalia Daniels	Р	Fr	5'11"	C	Mtn Ridge	W	57-30
11	Tia Henry	Р	Jr	5'10"		Red Mtn	W	55-37
14	Sydney Larsen	Р	Sr	5'8"		Xavier	L	37-55
15	Mak Snyder	PG	So	5'6"	· ·	Basha	W	52-28
20	Jade Robey	G	So	5'7"		Pinnacle Vall Vista	L	39-42 29-60
21	Lana Croker	G, F	Jr	5'10"	· ·	Sun. Mtn	W	62-48
22	Maya Cobb	G	Jr	5'7"	Ū	Liberty	W	79-13
24	Jocelyn Erickson	PF	Jr	5'10"		Chaparral	W	67-24
32	Patience Like	PF, SF	Sr	5'8"		Sunnyslope	W	71-35
33	Amaya Washington	SF	So		· ·	Boulder Cr	W	60-50
42	Katy Frost	С	So		3/09 @	Perry		



The AIA requests that you model good sportsmanship by refraining from derogatory cheers, chants, or behavior toward students, coaches, officials, or other spectators. Speak out if you see inappropriate behavior by immediately notifying event management staff. Together, we can provide a safe and respectful environment for all.





Alignment 6A Premier

Region 5-3

Standings #3

Conference 11-4

Rank #8

Overall 12-5

Photo not Provided

No.	Name	Pos.	Yr.	Ht.	Date	Opponent	Resi	ult
1	Jayla Cal	PG	So	5'4"	1/19 vs	Hamilton	L	53-75
2	Caroline Carlson	PG, SG	Jr	5'4"	1/22 @	Chandler	W	73-51
3	Kira Patel	PG, SG	Jr	5'10"	1/26 @		W	88-16
4	Gabrielle Schwartz	PF, SF	Sr	6'1"	_	Dobson	L	42-44
5	Nicole Smith	SG	Sr	5'9"	1/28 vs		W	62-29
10	Leah Davis	SF	Jr	5'10"	2/02 vs	Hamilton	L W	52-62 56-46
12	Halena Hill	SG	So	5'10"	_	Mesquite	L	51-55
15	Savanah Rowley		Sr	6'0"		Chandler	W	77-37
21	Alyssa Banegas		So	5'8"	2/12 @	Chaparral	W	56-33
23	Laniya Rivers	SF	So	5'10"	2/15 @	Lead Edge	W	65-40
24	Khamil Pierre	SF, SG	So	6'2"	2/16 vs	Mtn Pointe	W	73-40
32	Tianna Mckinley	PG, SG	Sr	5'8"	2/18 @	Queen Cr.	W	75-39
	•	•			2/25 VS	Sunnyslope	W	79-35
					2/26 VS	MTV-Mesa	W	68-38
					3/02 @	Basha	W	67-43
					3/05 @	Xavier	L	60-62



3/09 vs O'Connor





Alignment 6A Central

Region 7-3

Standings #2

Conference 12-4

Rank #12

Overall 12-4

No.	Name	Pos.	Yr.	Ht.	Date	Opponent	Res	ult
0	Tatiana Fechter	SG, SF	So	5'7"	1/19 vs	Corona Sol	W	41-33
1	Madison Brown	G, F	Fr	5'8"	1/22 @	Des. Ridge	L	29-46
2	SaRae Kennard	PG	Fr	5'4"	1/26 @	Queen Cr.	W	52-33
3	Eliana Soanes	F, C	Fr	6'0"	1/29 VS	Mtn Pointe	W	53-40
4	Marissa France	G	Fr	5'6"	2/02 @	Highland	L	25-39
5	Milani Bankston	G	So	5'6"	2/05 @	Corona Sol	W	54-24
10	Katelyn Larney	G, F	Fr	5'8"	2/09 VS	Des. Ridge	W	48-44
11	Aislinn Conner	F	Sr	5'10"		Boulder Cr	W	43-34
14	Eanae Dagons	PG	Fr	5'3"	C	Vall Vista	L	30-61
23	Kailee Galassi	G	Sr	5'5"		Sunnyslope	W	53-21
30	Breanna Larney	G	Jr	5'6"		Queen Cr.	W	54-12
33	Kamiyah Hurd	PF	Jr	5'9"		Basha Sha. Ridge	W	49-38 61-35
34	Sydnie Taylor	SF, C	Fr	5'9"	C	Mtn Pointe	W	43-38
44	Evelyn Enos	F	So	5'5"		Chandler	W	58-39
	•					s Highland	L	23-35
						Westwood	_	







Alignment 6A East Valley

Region 8-2

Standings #1

Conference 14-3

Rank #5

Overall 15-3

No.	Name	Pos.	Yr.	Date Opponent	Result
2	Nyese Jones	G	Jr	1/19 vs Skyline	W 77-25
3	Jaden Atcitty	W	Fr	1/22 @ Red Mtn	W 62-39
4	Amber Johnson		Sr	1/26 vs MTV-Mesa	W 68-42
10	Samantha Martin	W	Sr	1/29 vs Mesa 2/02 @ Dobson	W 47-36 W 38-33
12	Briana Roanhorse	G	So	2/02 @ Dobson 2/04 @ Apollo	W 68-66
13	Angelina Montoya	SG	Fr	2/05 @ Skyline	W 84-29
20	Adrianna Munoz	F	Sr	2/09 vs Red Mtn	W 53-24
21	Aysia Mitchell	G	Jr	2/12 vs Maricopa	W 66-31
22	Leeann Kinsel	W	So	2/16 @ Mtn Ridge	W 67-41
23	Nikkianna Kinsel	PG, SG	Jr	2/17 @ Basha	W 71-48
24	Mya Johnson	SG, PG	Sr	2/19 vs Vall Vista	L 39-57
	wya Johnson			2/23 @ MTV-Mesa	W 81-56
30	Nashonti Curley	SF, W	Sr	2/25 vs Des. Ridge	W 49-36
32	Aubri Scabby	Р	Sr	2/26 vs Kofa	W 88-16
33	Kristine Scabby	G	So	3/02 @ Mesa	L 40-49
42	Kassandra Montano		Sr	3/04 vs Dobson 3/05 vs Cibola	L 22-52 W 51-49
50	K'ya Burrough	P, PG	So	3/09 vs Des. Vista	77 51 49







Alignment 6A Central

Region 7-3

Standings #3

Conference 13-5

Rank #13

Overall 13-5

No.	Name	Pos.	Yr.	Ht.	Date	Opponent	Resi	ult
3	Arielle Walker		So	5'6"	1/19 @	Highland	L	29-39
5	Paige Rearick		Sr	5'6"	1/21 vs	Basha	W	46-38
10	Layla Laguna		Jr	5'5"		Des. Vista	W	46-29
12	Afton Jaussi		Sr	5'10"		Queen Cr.	W	39-26
20	Tori Munguia		Sr	5'7"	2/02 @ 2/04 vs	Mtn Pointe	W	44-36 34-31
21	Sam Wattawa		Sr	5'11"		Highland	L	32-45
22	Alyssa Warwick		Jr	5'9"		Des. Vista	L	44-48
23	-		Jr	5'6"	2/10 VS	Hamilton	L	32-52
	Jadin Hughes				2/12 @	Chandler	W	49-40
24	Jenna Saidler		So	5'10"	2/16 @	Sha. Ridge	W	59-29
25	Saige Miller		Fr	6'0"	2/17 vs	Red Mtn	W	54-41
32	Kaitlyn Reekie		Jr	5'10"	2/23 VS	Sunnyslope	W	49-24
33	Asia Patterson		Jr	6'1"	2/25 @	Westwood	L	36-49
					2/26 @	Corona Sol	W	52-44
					3/01 vs	Corona Sol	W	48-23
					3/02 @	Queen Cr.	W	41-19
					3/05 VS	Mtn Pointe	W	46-38
					3/09 @	Dobson		









Alignment 6A East Valley

Region 7-2

Standings #3

Conference 11-2

Rank #4

Overall 13-2

No.	Name	Pos.	Yr.	Ht.	Date	Opponent	Resi	ult
2	Rachel Early	SG	Sr	5'7"	1/19 vs	MTV-Mesa	W	54-37
3	Jaden Leslie	PG	Sr	5'7"	1/22 @	Skyline	W	58-13
4	Camisha Fuson	G	Fr	5'4"	1/26 @	Mesa	W	46-43
10	Monique Hernandez	SG	Sr	5'8"	1/27 VS	Perry	W	44-42
12	Ashaunti Thompson	SG	Sr	5'5"	1/29 vs	Red Mtn	W	44-32
15	Alexis Petrini	Р	Jr	6'2"	2/02 VS	Westwood	L	33-38
21	Aaliyah Garcia	SG	So	5'4"	2/05 @	MTV-Mesa	W	51-36
22	Siarra Beck	PF	Jr	5'11"	2/10 vs	Campo Ver.	W	63-20
23	Jaedyn Brown	SG	Sr	5'4"	2/12 VS	Kofa	W	84-5
24	Allira Martin	SF	Jr	5'10"	2/16 @	Maricopa	W	51-16
25	Ahdiayh Chee	G	Fr	5'6"	2/18 @	Wms. Field	W	54-51
32	Kayliyah Begay	F	Jr	5'8"	2/24 VS	Mtn Ridge	W	55-16
33	Jolie King	SG	Jr	5'6"	2/26 vs	Mesa	L	38-41
					3/02 @	Red Mtn	W	58-36
					3/04 @	Westwood	W	52-22
					3/09 VS	Des. Ridge		











Alignment 6A Desert Southwest

Region 3-1

Standings #2

Conference 5-4

Rank #14

Overall 8-5

No.	Name	Pos.	Yr.	Ht.	Date	Opponent	Resi	ult
3	Skylar Begay	SF	Jr	5'9"	1/29 VS	MTV-Marana	W	66-26
5	Ahidali Dehuelbes	PG	Sr	5'5"	2/02 vs	Maricopa	W	64-47
10	Olivia Lara	W	Sr	5'9"	2/05 @	Xavier	L	26-77
11	Mya Camelot	G	Jr	5'4"	2/08 VS	Nogales	W	56-43
21	Jordyn Okougbo	SG	So		2/10 vs	Sunnyside	L	58-69
22	Tamia Clardy	SG	Jr		2/12 @	Red Mtn	L	44-51
25	Molly McMahon	SG, PG	Sr	5'2"	2/15 @	CFoothills	W	63-56
30	Makayla Luna	G	So	5'5"	2/16 VS	Queen Cr.	W	50-36
35	Kalani Dancer	SF	Jr		2/19 vs	Rincon/Uni	W	48-36
40	Calista McLean	PF	Sr	6'2"	2/22 vs	Mesa	L	48-64
45	Gabriella Sanchez	C, PF	So		2/23 @	Highland	W	44-39
					3/02 @	Maricopa	W	49-39
					3/05 @	Rincon/Uni	L	53-58
					3/09 @	Xavier		









Alignment 6A Premier

Region 6-2

Standings #2

Conference 11-3

Rank #3

Overall 11-3

No.	Name	Pos.	Yr.	Date	Opponent	Resu	ult
4	Rachel Orr	F	Sr	1/20 vs	Vall Vista	L	45-62
5	Sienna Cherwinski	G	So	1/22 @	Hamilton	L	37-57
10	Dominique Nesland	G	Fr	1/26 @	Basha	W	60-34
11	Mia Davis	G	So	1/28 VS	Chandler	W	90-27
12	Victoria Saucedo	G	Sr	2/02 @	Perry	W	62-52
13	Gabriela Trbovic	F	So	2/05 VS	Tucson	W	77-26
14	Toni Garcia	F	Jr	2/09 VS	Hamilton	L	47-66
15	Hannah Young	С	So	2/11 vs	Pinnacle	W	36-33
21	Sophia Alameddin	PF	Sr	2/12 VS	O'Connor	W	55-37
23	Sarah Miller	SF	Fr	2/16 @	Chaparral	W	81-19
25	Lauren Etsitty	G	Sr	2/23 @	Boulder Cr	W	52-31
30	Kaylan Doss	G	Fr	2/26 VS	Basha	W	67-36
33	Maureen Ulrich	G	Fr	3/02 @	Chandler	W	88-35
				3/05 VS	Perry	W	62-60
				3/09 vs	Tucson		







Alignment 6A Desert Valley

Region 8-2

Standings #2

Conference 11-5

Rank #11

Overall 12-6

		not			
1 110	OTO	n o t	Iro	1/10	\sim
		11/11		V/ I/ I	

	No.	Name	Pos.	Yr.	Ht.
	0	Morgan Escobedo	SG, SF	So	5'3"
	3	Chloe Strachan	PG, SG	Sr	5'3"
	4	Hope Anderson	SF, C	So	5'7"
	5	Gigi Sykora	G, PG	Fr	5'6"
	14	Kamri Gilliland	SF	Jr	5'8"
	15	Mackenzie Murphy	SG, PG	Fr	5'4"
	22	Sydney Murphy	SG, SF	Sr	5'4"
	23	Shay Figueroa	SG, PG	Sr	5'7"
	30	Zoe Duggan	SF, C	Jr	5'8"
	34	Mia Singstock	SF, SG	Fr	5'8"
	40	Britney Gramlich	С	So	5'9"

Date		Opponent	Resi	ult
1/19	VS	O'Connor	L	30-53
1/21	VS	Horizon	W	51-34
1/22	@	Boulder Cr	L	46-49
1/28	@	Rincon/Uni	W	55-37
1/30	VS	Mtn Ridge	W	53-33
2/02	vs	Chaparral	W	61-22
2/03	@	Seton	L	29-46
2/04	@	Vall Vista	L	41-75
2/09	VS	Boulder Cr	W	50-46
2/11	@	Xavier	L	33-36
2/18	@	Red Mtn	W	47-30
2/19	VS	Hamilton	L	29-61
2/22	@	O'Connor	W	42-39
2/23	@	Mtn Pointe	W	45-34
2/24	@	Liberty	W	69-12
2/26	@	Mtn Ridge	W	67-59
3/02	vs	Liberty	W	79-22
3/05	@	Chaparral	W	80-47
3/09	@	Mesa		





Mesa Jackrabbits





Alignment 6A East Valley

Region 8-2

Standings #2

Conference 12-3

Rank #6

Overall 12-4

No	o. Name	Pos.	Yr.	Ht.	Date	Opponent	Res	ult
1	Mackenzie Shivers	PG, SG	Jr	5'4"	1/19 @	Red Mtn	W	64-31
2	Josalyn McGuire	SG, PG	So	5'3"	1/22 @	MTV-Mesa	W	66-21
3	Rosie Arthur	SG, PG	Sr	5'1"	1/26 vs	Dobson	L	43-46
5	Matix Perkins	SG, SF	So	5'8"	1/29 @	Westwood	L	36-47
1	1 Ashiian Hunter	PG, SG	So	5'4"	2/02 @	Skyline	W	65-12
1:	2 Sarianna Buck	SG, PG	Sr	5'9"	2/05 VS	Red Mtn	W	62-38
2	O Aliyah Owens-Parso	ons SF, G	Jr	5'9"	2/09 vs	MTV-Mesa	W	56-27
2	1 Bri'annah Hardwick	SF	Sr	5'8"	2/11 @	Hamilton	L	44-59
2:	2 Karen Valdez	Р	Jr	6'0"	2/12 @	Mtn Pointe	W	53-38
		00.05			2/17 @	Seton	L	48-58
2	B Megan Freemole	SG, SF	Sr	5'8"	2/18 vs	Sunnyslope	W	50-26
3:	2 Camille Turcotte	PF, C	Jr	5'10"	2/22 (0	Tucson	W	64-48
3	B Dei'Jonae Moore	SG, SF	Sr	5'8"	2/24 @	Sha. Ridge	W	66-43
4	O Anaya Packer	PF, W	Fr	5'11"	2/26 @	Dobson	W	41-38
5	Rayen Angulo	PF	Sr	5'10"	3/02 vs	Westwood	W	49-40
					3/04 VS	Skyline	W	55-13
					3/09 vs	Pinnacle		



The AIA requests that you model good sportsmanship by refraining from derogatory cheers, chants, or behavior toward students, coaches, officials, or other spectators. Speak out if you see inappropriate behavior by immediately notifying event management staff. Together, we can provide a safe and respectful environment for all.





Alignment 6A Desert Southwest

Region 2-1

Standings #3

Conference 2-2

Rank #10

Overall 11-3

No.	Name	Pos.	Yr.	Ht.	Date	Opponent	Res	ult
1	Corinne Fanning	G	Sr	5'5"	1/26 vs	Maricopa	W	53-39
2	Kendall Jeong	G	Sr	5'7"	1/28 VS	Pinnacle	L	37-55
3	Jordyn Decker		So	5'5"	1/29 vs	Sunnyside	W	48-42
5	Sonia Almana	С	Sr	5'9"	2/10 @	Flow Wells	W	54-47
12	Taylar Shoup	F	Jr	5'5"	2/12 @	Palo Verde	W	38-33
21	Edie Cotton		Sr	6'0"	2/15 @	Cienega	W	49-39
22	Hannah Allred	G	Jr	5'6"	2/17 VS	Des. View	W	48-28
23	Naomi Holtzman	G	Jr		2/19 @	Tucson	L	36-48
23	Kaysee Tokach	F	Sr	5'7"	2/23 VS	Nogales	W	55-33
24	Michelle Ngo		So	5'4"	2/24 @	Salpointe	L	30-36
32	Madeline Greene		Sr	5'11"	3/02 VS	Sabino	W	63-51
35	Gracie Garcia	F	Sr	5'4"	3/03 VS	Buena	W	61-39
40	Aiko Levine		So	5'6"	3/04 @	Palo Verde	W	50-28
					3/05 vs	Tucson	W	58-53
					3/09 @	Highland		





Highland Hawks





Alignment 6A Central
Region 10-0
Standings #1
Conference 13-1
Rank #7

Overall 14-1

No.	Name	Pos.	Yr.	Ht.	Date	Opponent	Res	ult
2	Maddie Gewirtz	SG	Fr		1/19	vs Des.Ridge	W	39-29
10	Norah Washington	SG	Sr		1/22	@ Queen Cr.	W	43-13
11	Shyla King	SG	So	5'7"	1/26	@ Mtn Pointe	W	41-35
12	Avri Mathie	PF	Sr	5'11"	1/28	@ Gilbert	W	44-32
20	Mackenzie Crotts	SG	Sr		2/02	vs Des. Vista	W	39-25
23	Amity Hayward	SG	So		2/04	vs Skyline	W	54-15
24	Ky Skinner	SG	Sr		2/05	@ Des. Ridge	W	45-32
30	Gwen Lund		Sr		2/08	@ Corona Sol	W	40-30
32	Tieyah Rosier	C, PF	Sr	6'1"	2/09	vs Queen Cr.	W	47-25
34	Nicole Biscoe		Sr		2/11	vs Chandler	W	61-36
					2/12	@ Sha. Ridge	W	81-37
					2/23	vs Tucson	L	39-44
					2/26	vs Mtn Pointe	W	43-31
					3/02	vs Corona Sol	W	32-16
					3/05	@ Des. Vista	W	35-23
					3/09	vs Rincon/Uni		





Boulder Creek Jaguars



Alignment 6A Desert Valley

Region 6-4

Standings #3

Conference 9-6

Rank #15

Overall 9-7

No.	Name	Pos.	Yr.	Ht.
0	Jenna Cass	PG	So	5'2"
1	Violet Toon	F	Sr	6'0"
2	Joslyn Baumgartner	F	So	5'6"
3	Natalie Coffer	SG	So	5'6"
4	Tesla Corley	G	Jr	5'3"
10	Abby Dean	SG	Fr	5'6"
11	Sidra Perry	G	So	5'9"
21	Natalee Ward	F	Sr	5'5"
23	Kayla Clark	PG	Sr	5'6"
33	Kaitlyn Beall	F	So	6'0"
42	Karrigan Kimm	С	So	5'9"

Date		Opponent	Resu	ılt
1/19	@	Liberty	W	65-15
1/22	vs	Pinnacle	W	49-46
1/26	@	Chaparral	W	60-28
1/28	vs	Sha. Ridge	W	65-35
1/29	vs	Mtn Ridge	W	67-53
2/02	@	O'Connor	L	30-42
2/05	vs	Liberty	W	65-24
2/09	@	Pinnacle	L	46-50
2/11	@	Des. Vista	L	34-43
2/17	@	Deer Vall	L	29-38
2/18	vs	MTV-Mesa	W	70-29
2/23	vs	Xavier	L	31-52
2/24	vs	Cibola	W	47-37
2/26	VS	Chaparral	W	48-26
3/02	@	Mtn Ridge	L	32-52
3/05	vs	O'Connor	L	50-60
3/09	@	Vall Vista		







Alignment 6A Southwest

Region 3-0

Standings #1


Conference 10-1

Rank #2

Overall 13-1

No.	Name	Pos.	Yr.	Ht.	Date	Opponent	Resi	ult
0	Olivia Arvallo	PG, SG	So	5'3"	1/20 @	Xavier	W	62-45
1	Ava Ferraro	G, W	Sr	5'6"	1/29 VS	Sha. Ridge	W	103-19
2	Alanis Delgado	PG, G	Sr	5'5"	2/04 vs	Pinnacle	W	75-41
11	Marisa Davis	PF, P	Sr	6'1"	2/12 @	Hamilton	L	33-41
12	Micaela Chavers	G, SG	So	5'8"	2/15 vs	Des. Vista	W	61-30
20	Jaiden Renne	PF	Jr	5'10"	2/17 vs	Millennium	W	67-56
21	Zaria Watkins	PG, SG	Sr	5'5"	2/19 @	Westwood	W	57-39
22	Mikela Cooper	G, W	Jr	6'0"	2/20 vs	Mesquite	W	49-33
23	Jennah Isai	PG, SG	Jr	5'10"	2/23 VS	Maricopa	W	79-38
24	Madison Magee	PF, P	Sr	6'1"	2/24 vs	O'Connor	W	60-29
					2/26 VS	C. Shadows	W	61-32
					3/01 @	Sunnyslope	W	83-29
					3/02 @	Sha. Ridge	W	80-31
					3/05 @	Chandler	W	92-29
					3/09 vs	Boulder Cr		





FELL. BELLEVE.



THE BEST-SELLING BALL IN THE COUNTRY.
THE BEST FEEL IN THE GAME.
WILSON EVOLUTION.



LERNER&ROWE INJURY ATTORNEYS



In a Wreck? Need a Check?™

2701 East Camelback Road #140, Phoenix, AZ 85016. Kevin Rowe is the managing Arizona partner. Some work may be performed by, or referred to, other attorneys. Glen Lerner is only licensed in Nevada.

2021 AIA Girls Basketball 5A State Championship





NO. 1 RANKING ISN'T WHAT CASTEEL IS CHASING

by Jose Garcia, AZPreps365

Whatever they were feeding the Casteel High School winter student athletes at home or at the school's cafeteria during the pandemic, keep doing so.

The Colts have owned this winter season in the 5A Conference. Boys wrestling and girls and boys soccer are the top-ranked teams heading into their respective state tournaments.

Add one more to the herd of Colts winter No. 1's—girls basketball. Coach Daniel Trageser and his team welcome the target.

"We embrace the No. 1," he said. "Our kids love to compete."

Pardon for saying it, but Trageser's kids are also peeved. Not as much as they were last year at this point. But they are a highly motivated bunch after faltering in the 2020 state quarterfinals.

That's not where the Colts were expecting to finish. Not after a state semifinal run two years ago.

After last year's early exit, a 47-44 loss to Sunrise Mountain, a steady stream of tears hit the locker room floor from every team member except two, then juniors Daeja Johnson and Autymn Franks.

"I asked them if they were OK," Trageser said. "They were just stone faced for several minutes after losing. They just looked at us and said, "We can't repeat this. This isn't happening. We are not going to feel this again."

Johnson and Franks are one of the state's top backcourt transfers. It's all about the team." tandems.

Combined, they've played close to 200 varsity games. But they don't have a title to show for yet.

So they feel like they are long overdue for a gold ball. Johnson sets the tone on and off the court with her work ethic.

The 3.9 GPA student recently committed to Colorado State-Pueblo and is the school's career leading scorer with 1,300-plus points. Matching up with the 5-9 Johnson, a guard, is a task, and good luck trying to keep her from rebounding.

Against Casteel, opponents must protect the ball or Franks will swipe it away any chance she gets. She's also the second scoring option on offense.

The dynamic duo of Johnson and Franks are best friends and have shared the court since 7th grade. They also share the basketball.

The third threat on the team is junior forward Rayn Holton, who stepped up this year right from the start, posting a triple-double in her first game.

"She's 5-7 but plays like she's 6-2, 6-3," Trageser said. "She has a lot of putbacks and is a just a great athlete."

When Johnson or Franks drive and kick out they usually go to Camilla Norton, a senior leading the team in threes made and shooting 40 percent beyond the arc. Casteel (16-0) added some depth this year with the transfers of Grace Oken (37 points in the last two games) and junior guard Jaleah Hendrix.

"They love playing with each other," said Trageser about his team. "It's one of the more connected groups I've coached. They've embraced each other and took in the transfers. It's all about the team."





Seniors Daeja Johnson (24), Casteel's career scoring leader, and Autymn Franks (2), Casteel's career steals leader, want to finally win a ring before they graduate. (Mark Jones photos/MaxPreps)





Paradise Valley *Trojans*





Alignment 5A Northeast Valley

Region 4-5

Standings #3

Conference 7-6

Rank #16

Overall 9-6

No.	Name	Pos.	Yr.	Ht.	Date	Opponent	Resi	ult
1	Kaydee Newitt	PG, SG	So	5'2"	1/19 vs	Arcadia	W	49-20
2	Fanta Sackor	SG	So	5'7"	1/21 @	N. Canyon	W	44-31
11	Audrey Kinney	G	Jr	5'5"	1/22 @	Des. Mtn	W	49-37
12	Alyssa Anderson		So	5'4"	1/26 @	McClintock	W	58-49
14	Jadyn Collins	G	Sr	5'6"	1/29 VS	C. Shadows	L	36-47
22	Arianna Rayford	F, C	Jr	6'1"	2/12 @	Shad. Mtn	W	36-20
23	Jennifer Espinoza	PG, SG	Sr	5'5"	2/13 @	Arcadia	L	37-54
25	Ana Munoz	F, G	So	5'8"	2/18 VS	Sun. Mtn	L	21-54
33	Avery Graber	PF, C	So	6'2"	2/20 @	Horizon	L	43-49
42	Jasonna Fleming	С	So	6'1"	2/23 vs	Higley	W	44-28
					2/26 @	Casa Gr.	W	49-27
					3/02 VS	McClintock	L	44-48
					3/03 VS	Skyline	W	39-15
					3/04 @	C. Shadows	L	41-51
					3/05 vs	Horizon	W	30-29
					3/09 @	Casteel		









Alignment 5A San Tan
Region 8-0

Standings #1

Conference 13-0

Rank #1

Overall 16-0

No.	Name	Pos.	Yr.	Ht.	Date	Opponent
1	Kierney Murphy	G	Jr	5'6"	1/19 @	Higley
2	Autymn Franks	PG	Sr	5'3"	1/21 VS	Red Mtn
4	Jaleah Hendrix	G	Jr	5'4"	1/22 VS	Gilbert
10	Stella Burt	G	So	5'7"	1/26 @	Campo Ver.
11	Brooklyn Evans	G	Fr	5'2"	1/29 v s	Wms. Field
14	Rayn Holton	G	Jr	5'7"	2/02 vs	Casa Gr.
15	Maylee Williams	F	Sr	5'7"	2/04 VS	Higley
21	JorDyn Kearney	F	Sr	6'0"	2/09 @	Gilbert
22	Grace Oken	G	Sr	5'5"	2/13 vs	Horizon
23	Camilla Norton	G	Sr	5'7"	2/16 vs	Kellis
24	Daeja Johnson	G	Sr	5'10"		Des. Mtn
	•	F			2/23 @	Basha
32	Summer Fletcher		So	5'9"	2/26 @	Centennial
33	Megan Jones	G	So	5'5"	2/27 vs	Maricopa
					3/02 vs	Campo Ver.

Date		Opponent		ult
1/19	@	Higley	W	70-18
1/21	vs	Red Mtn	W	61-36
1/22	vs	Gilbert	W	51-43
1/26	@	Campo Ver.	W	70-41
1/29	vs	Wms. Field	W	62-42
2/02	vs	Casa Gr.	W	74-44
2/04	vs	Higley	W	60-14
2/09	@	Gilbert	W	45-33
2/13	vs	Horizon	W	77-32
2/16	vs	Kellis	W	75-35
2/18	vs	Des. Mtn	W	62-33
2/23	@	Basha	W	45-44
2/26	@	Centennial	W	60-28
2/27	vs	Maricopa	W	78-21
3/02	VS	Campo Ver.	W	98-28
3/04	@	Wms. Field	W	72-51
3/09	VS	PV		



Nο

Nama

Regult







Alignment 5A Southern
Region 6-0
Standings #1
Conference 6-2
Rank #9
Overall 11-5

Onnonent

NO.	name		POS.	Yr.	Date	Upponent	Kesi	JIL
0	Vitoria Perez		F	Sr	1/26 v	s Des. View	W	52-13
2	Natalya Rivera		G	So	1/28 (Nogales	W	40-35
3	Brianna Romero		F	Jr	1/29 (Rincon/Uni	L	42-48
4	Vanessa Genduso		G	Jr	2/08 V	s Wldn Grove	W	56-23
11	Lexi Delgado		PG	So	2/10 (① Tucson	W	69-58
14	Gabi Delgado	:	SG	So	2/12 V	s Nogales	W	39-30
15	Nayeli Nidez-Acuna		F	Fr		s Palo Verde	W	53-31
20	Alana Felix		G	Fr		s Salpointe	L	38-60
24	Destiny Hernandez		G	Sr		s Cienega	W	63-53
32	Anneliese Felix		PG	Jr		Sahuaro	L	42-62
34	Paola Mendivil		F	Sr		Cienega	W	56-50
44	Andrea De La Fuente		SF	Sr		s Gilbert s Buena	L	33-46 46-41
						s Sabino	W	72-56
						Sabino Sahuarita	W	52-21
						s Flow Wells	V V	47-50



3/09 @ Gilbert

Data





Alignment 5A San Tan

Region 5-3

Standings #3

Conference 11-5

Rank #8

Overall 11-6

NO.	name	POS.	Yr.	Ht.
0	Julia Kishimoto	G	So	5'0"
1	Missy Kretsch	F, G	So	5'8"
3	Rylee Baird	G	So	5'4"
5	Meisha Caserio	G	Fr	5'4"
11	Morgan Evenson	F, G	Fr	5'7"
12	Nicole Evenson	F, G	Jr	5'11"
13	Julia Womeldorf	F, G	So	5'6"
14	Emari Johnson	F	So	5'7"
15	Kayden Long	F, G	Jr	5'7"
21	Eileen Lucio	F	Jr	5'5"
24	Kiki Kowitz	G, F	Fr	5'7"
44	Saadia Salim	С	Jr	5'10"

Date			Opponent	Resu	lt
	1/20	@	Centennial	W	75-48
	1/22	@	Casteel	L	43-51
	1/26	@	Higley	W	63-31
	1/28	vs	Highland	L	32-44
	1/29	vs	Campo Ver.	W	64-40
	2/02	@	Wms. Field	W	56-46
	2/06	vs	C. Shadows	L	49-53
	2/09	vs	Casteel	L	33-45
	2/11	@	Horizon	W	35-24
	2/12	vs	Ironwood	W	55-27
	2/16	vs	Apollo	W	50-39
	2/23	vs	Des. Mtn	W	56-43
	2/26	@	Millennium	L	43-55
	2/27	@	Sunnyside	W	46-33
	3/02	vs	Higley	W	47-24
	3/04	@	Campo Ver.	W	69-29
	3/05	vs	Wms. Field	L	44-48
	3/09	vs	Sunnyside		







Alignment 5A Desert West

Region 3-4

Standings #3

Conference 6-4

Rank #12

Overall 9-4

Photo not Provided

No.	Name	Pos.	Yr.	Ht.	Date	Opponent	Res	ult
1	Caidyn Spickler	PG, G	Jr	5'8"	1/19 vs	Verrado	L	44-56
3	Ella Seymour	PG, G	So	5'7"	2/04 VS	Millennium	L	32-59
5	Madison Jacobs	G	Jr	5'5"	2/05 @	Verrado	L	23-61
10	Taylor Jacobs	F	Jr	5'11"	2/09 VS	Lk Havasu	W	59-9
11	Anayha Herrera	PG	Fr	5'2"	2/11 @	Centennial	W	60-59
20	Naima Stenson	G	Fr	5'5"	2/17 @	Agua Fria	W	46-13
21	Maylee Raegan	G, F	So	5'9"	2/18 VS	Liberty	W	48-16
22	Madison Reibel	PG, G	Fr	5'5"	2/19 @	Arcadia	W	42-19
23	Mis Burgess	G, F	Fr	5'10"	2/24 @	Ironwood	W	63-34
32	Avery Spickler	G, F	So	5'8"	2/26 vs	Sunnyslope	W	42-32
33	Zoe Bracey	F, C	Fr	6'1"	3/01 VS	Sha. Ridge	W	42-22
34	Sarah Obermeyer	G, F	So	5'7"	3/02 VS	Agua Fria	W	49-20
					3/04 @	Millennium	L	30-48



3/09 @ Flow Wells



Flowing Wells Caballeros





Alignment 5A Sonoran

Region 7-0

Standings #1

Conference 8-0

Rank #5

Overall 12-3

No.	Name	Pos.	Yr.	Date	Opponent	Res	ult
1	Leamsi Acuna		So	2/02 @	Rio Rico	W	61-30
2	Valentina Guzman		Sr	2/04 @	MTV-Marana	W	60-30
3	Maria Yanez		Sr	2/05 @	Empire	W	65-25
12	Nazary Viramontes		Jr	2/10 vs	Rincon/Uni	L	47-54
13	Milinda Arguellez		Sr	2/11 vs	Amphi	W	84-20
15	Cheyanne Yanez		Sr	2/12 @	Casa Gr.	W	61-33
20	Navine Mallon		So	2/16 VS	Pueblo	W	67-44
21	Corina Cunes		Sr	2/17 vs	Casa Gr.	W	70-32
32	Kansas Bible		Sr	2/20 VS	Salpointe	L	55-59
40	Nadine Cunes		So	2/22 vs	CFoothills	W	63-36
42	Sydney Lomeli-Capen		So	2/23 @	Marana	W	60-39
43	Delilah Sixkiller		Sr	2/25 VS	MTV-Marana	W	57-24
44	Celestine Rodriguez		Sr	3/01 vs	Sahuaro	L	54-57
45	Dana Ponce De Leon		Sr	3/02 @	CFoothills	W	56-47
				3/05 @	Sunnyside	W	50-47
				3/09 VS	Canyon View		









Alignment 5A Northeast Valley

Region 7-3

Standings #2

Conference 8-6

Rank #13

Overall 8-7

No.	Name	Pos.	Yr.	Ht.	Date	Opponent	Res	ult
0	Raine Hammel	SF	Sr		1/19 vs	Des. Mtn	W	49-21
3	Maggie Clements	PG, SG	Jr		1/21 @	Pinnacle	L	34-51
5	Marina Brown	G	So		2/05 @	Des. Mtn	W	50-36
10	Mia Brown	PG, SG	Fr	5'4"	2/09 VS	C. Shadows	L	35-42
14	Izzy Stringer	W	So		2/11 vs	Gilbert	L	24-35
20	Samantha Sebastiani	SG, SF	So	5'7"	2/13 @	Casteel	L	32-77
22	Kylie Esquibel	PG, SG	Sr		2/16 VS	McClintock	W	52-46
23	Maya Estrada	PG, SG	Jr		2/18 @	C. Shadows	L	39-60
24	Natalie Scherzer	PG, SG	So	5'7"	2/20 VS	PV	W	49-43
30	Isa Carrillo	SF, SG	Jr		2/22 @	Arcadia	W	45-44
32	Sedona Nuessle	SG, SF	Jr	5'9"	2/23 VS	Centennial	W	58-51
					2/26 VS	Verrado	L	35-51
					3/02 vs	Arcadia	W	41-39
					3/04 @	McClintock	W	41-38
					3/05 @	PV	L	29-30
					3/09 @	C. Shadows		





Cactus Shadows Falcons



WWW.AZPREPS365.COM



Alignment 5A Northeast Valley **Region** 9-0

Standings #1

Conference 14-2

Rank #4

Overall 14-3

No.	Name	Pos.	Yr.	Ht.
2	Camryn Koester	W, F	Fr	5'7"
3	Anna Schultz	G	So	5'6"
10	Gabby Pernice	PG, G	Jr	5'5"
11	Kaitlyn Elsholz	G, W	So	5'9"
15	Sierra LaBuwi	PG, G	So	5'6"
20	Madison Wilson	G, W	Sr	5'8"
21	Ashley Watkins	F, PF	Sr	5'10"
22	Ella Schott	F, C	Sr	6'0"
23	Lauren Schwartz-Olson	F, SF	Jr	5'8"

Date		Opponent	Resu	ılt
1/19	@	McClintock	W	62-51
1/21	@	Millennium	L	35-71
1/26	vs	Des. Mtn	W	54-40
1/29	@	PV	W	47-36
2/06	@	Gilbert	W	53-49
2/09	@	Horizon	W	42-35
2/10	@	Apollo	W	48-46
2/12	@	Wms. Field	L	50-58
2/16	VS	Wil Canyon	W	75-23
2/18	vs	Horizon	W	60-39
2/20	vs	McClintock	W	65-48
2/23	@	Sun. Mtn	W	65-55
2/25	vs	Agua Fria	W	63-20
2/26	@	Vall Vista	L	32-61
3/02	@	Des. Mtn	W	65-42
3/04	vs	PV	W	51-41
3/05	vs	Arcadia	W	65-20
3/09	VS	Horizon		









Alignment 5A Southern

Region 4-3

Standings #2

Conference 4-3

Rank #14

Overall 5-7

3 Laura Guerrero G Sr 5'3" 2/05 vs Nogales L	51-72 15-52 20-66 51-34
	20-66
10 Ella Dewitt So 2/09 vs Salpointe L	
	1-34
12 Aubrie Gonzales So 2/12 @ Sabino W	
14 Natalie Marx Jr 6'1" 2/15 vs Rincon/Uni L	39-49
15 Taylor Hitchcock Fr 2/16 @ Sahuaro L	29-53
20 Vanessa Kelley G Sr 5'8" 2/18 @ Sunnyside L	53-63
23 Kylee Edris So 5'2" 2/22 @ Buena W	17-38
24 Kenedie French matthews G So 5'6" 2/23 vs Sunnyside L	50-56
30 Ariyanna Sorensen F Sr 5'8" 2/24 @ Nogales W	51-48
33 Chloe Larson C Sr 5'10" 3/02 vs Des. View W	59-23
3/04 vs Buena W	17-31
3/09 @ Millennium	







Alignment 5A Desert West

Region 7-1

Standings #1

Conference 11-2

Rank #3

Overall 11-4

No.	Name	Pos.	Yr.	Ht.	Date	Opponent	Resi	ult
1	Elli Guiney	G, PG	Fr	5'10"	1/21 vs	C. Shadows	W	71-35
5	Grace McBride		So	5'5"	1/22 VS	Verrado	W	40-33
10	Alayna Boss	F, SF	So	5'8"	1/26 vs	Lk Havasu	W	92-12
11	Cynthia Lopez	G, F	So	5'8"	2/02 VS	Agua Fria	W	64-9
12	Reagan Grimsley	G, F	Jr	5'10"	2/04 @	Canyon View	W	59-32
13	Mia Amundsen	G	So	5'5"	2/09 @	Verrado	L	28-31
22	Rachel Hink	G	Jr	5'5"	2/10 vs	Centennial	W	59-35
23	Kassidy Dixon	G	Sr	5'9"	2/12 @	Seton	L	41-59
24	24 Cecilia Cabrero G, PG30 Danielle Villanueva G	G, PG	So	5'8"	2/16 VS	Ironwood	W	66-15
30		G	So	5'5"	2/17 @	Vall Vista	L	56-67
32	Kayda Pierce	F, C	So	6'0"	2/19 @	Sun. Mtn	L	48-56
33	Reese Grimsley	PF	Sr	6'1"	2/26 VS	Gilbert	W	55-43
					3/02 @	Lk Havasu	W	61-7
					3/04 VS	Canyon View	W	48-30
					3/05 @	Agua Fria	W	50-13
					3/09 VS	Cienega		







Alignment 5A Central

Region 8-0

Standings #1

Conference 10-1

Rank #11

Overall 13-1

No.	Name	Pos.	Yr.	Ht.	Date	Opponent	Resi	ult
1	Elena Zamora	F, G	Sr	5'8"	1/18 @	San Luis	W	67-4
3	Kandice McCall	G	So	5'1"	1/20 VS	Liberty	W	50-22
5	Nevaeh Henson	F	Fr	5'6"	1/22 vs	Washington	W	70-27
10	Mia Martinez	G	So	5'6"	1/26 @	N. Canyon	W	54-25
12	Azariah Morrison	G, F	So	5'5"	1/29 vs	Independ.	W	55-8
13	Lauren Fox	F, C	Jr	5'10"	2/08 @	Agua Fria	W	48-28
21	Leilani Soto	G	So	5'2"	2/12 VS	Kellis	W	57-46
22	Alyssa Schlosser	F, C	Jr	5'11"	2/16 @	C. Shadows	L	23-75
23	Makayla Ramirez	G	Jr	5'6"	2/19 VS	N. Canyon	W	66-51
34	Dakota Gilbertson	С	So	6'2"	2/22 @	Glendale	W	59-4
40	Keke Helman	G	Fr	5'2"	2/23 @	Sha. Ridge	W	39-37
44	Chloe Lobmeyer	F, C	Jr	6'2"	3/02 VS	Glendale	W	74-9
					3/03 @	Washington	W	66-37
					3/04 @	Independ.	W	50-43
					3/09 @	Wms. Field		









Alignment 5A San Tan
Region 5-3
Standings #2
Conference 10-4
Rank #6
Overall 10-5

No.	Name	Pos.	Yr.	Ht.	Date	Opponent	Resi	ult
1	Solaya Sanchez	G	Jr	5'4"	1/19 @	Campo Ver.	W	49-41
3	Tatyanna Clayburne	SG	Sr	5'7"	1/21 VS	McClintock	W	41-37
10	Erin Remfrey	G, F	Jr		1/22 @	Higley	W	36-35
11	Ava Corwin	SF	Jr		1/28 VS	Arcadia	W	52-37
12	Savanah Horton	G, F	Fr		1/29 @	Casteel	L	42-62
14	Trinity Flores	G	Jr		2/02 VS	Gilbert	L	46-56
20	Anyah Woods	SF, PF	Jr		2/05 VS	Campo Ver.	W	50-37
21	Grace Gloor	G	Fr		2/09 vs	Higley	W	65-24
21	Laci Heap	С	So		2/12 VS	C. Shadows	W	58-50
23	Alexa Hatch	F	Jr		2/16 @	Verrado	L	33-56
24	Alana West	G	Jr	5'3"	2/18 VS	Dobson	L	51-54
30	Taylor Breen	G, F	So		2/23 VS	Washington	W	72-31
32	Jordyn Chesir	PF, C	Sr	5'4"	2/26 @	Apollo	W	70-52
35	Val Dominguez	F	Jr		3/04 VS	Casteel	L	51-72
42	Sy'ra Strickland	F	So		3/05 @	Gilbert	W	48-44
					3/09 VS	Wil Canyon		



WWW.AZPREPS365.COM





Alignment 5A Northwest

Region 9-1

Standings #2

Conference 10-4

Rank #10

Overall 11-5

No.	Name	Pos.	Yr.	Ht.
12	Taylor Vu	G	Sr	5'4"
14	Mary Jo Gallegos	PG	Sr	5'7"
20	Bryanna Gumbs	F	Sr	6'0"
22	Auak Jok	F	Jr	6'1"
24	Desiree Martinez	PG	Jr	5'5"
30	Reyna Reyes	F	Sr	5'10"
32	Shelby Arismendez	G	Sr	5'5"
34	Mazi Musabwasoni	G	Sr	5'4"
40	Sierra Mitchell	Р	Jr	6'1"
44	Haylee Weathersby	Р	Sr	6'1"
52	Tessa Whitlock	Р	So	6'2"

Date		Opponent	Resu	ılt
1/19	vs	Ironwood	W	43-11
1/22	@	Gila Ridge	W	61-28
1/29	vs	Sun. Mtn	W	56-51
2/02	vs	Kellis	W	47-22
2/03	@	Centennial	W	54-43
2/04	vs	Westwood	L	66-68
2/09	vs	Gila Ridge	W	56-29
2/10	vs	C. Shadows	L	46-48
2/16	@	Gilbert	L	39-50
2/19	@	Higley	W	45-38
2/22	@	Ironwood	W	67-43
2/23	vs	Liberty	W	72-38
2/26	vs	Wms. Field	L	52-70
3/02	vs	Centennial	W	50-21
3/04	@	Sun. Mtn	L	38-72
3/05	@	Kellis	W	58-44
3/09	@	Sun. Mtn		





Sunrise Mountain *Mustangs*





Alignment 5A Northwest

Region 9-1

Standings #1

Conference 12-2

Rank #7

Overall 15-3

No.	Name	Pos.	Yr.	Ht.
4	Jacey Demaree	PG, SG	Jr	
10	Kelci Connolly	PG, SG	Jr	
11	Mackenzie Nielsen	SG	So	5'10"
12	Isabel Parra	PF	Jr	
14	Reena Bhakta	SG, SF	So	5'10"
21	Jenna Majewski	PF, C	So	
23	Julie Diveney	PG, SG	Sr	5'8"
24	Ysabel Puente	PG	Fr	
25	Keagan Bills	SG	So	
33	Mackenzie Dunham	PF	So	
34	Aliya Garrett	SF	Jr	

Date		Opponent	Resu	lt
1/19	vs	Centennial	W	79-34
1/21	@	Sha. Ridge	W	54-30
1/28	vs	Gila Ridge	W	70-26
1/29	@	Apollo	L	51-56
2/04	@	Mtn Ridge	W	57-38
2/05	@	Centennial	W	58-29
2/08	vs	Kellis	W	54-35
2/10	vs	Liberty	W	96-17
2/12	@	Des. Mtn	W	61-30
2/15	vs	Ironwood	W	87-15
2/17	@	Kellis	W	61-24
2/18	@	PV	W	54-21
2/19	vs	Millennium	W	56-48
2/23	vs	C. Shadows	L	55-65
2/25	vs	O'Connor	L	48-62
3/02	@	Gila Ridge	W	62-31
3/04	vs	Apollo	W	72-38
3/05	@	Ironwood	W	61-24
3/09	VS	Apollo		







Alignment 5A Sonoran

Region 4-2

Standings #2

Conference 4-3

Rank #15

Overall 5-6

Photo not Provided


4 Julia Ford Fr 2/05 vs Iron Ridge W 49-3 5 Gabi Oxnam So 2/15 vs Tucson L 56-6 5 Gabriella Oxnam SG So 2/18 vs Sahuaro L 55-8 10 Bridget Curtin Jr 2/19 @ Empire W 51-3 12 Anna Mendoza SG, SF Jr 2/22 @ Flow Wells L 36-6 14 Allison Carrier C, F Jr 2/23 @ MTV-Marana W 55-3 20 Alya Castellanos PF Sr 3/01 @ Salpointe L 42-5 23 Jasmine Brandhuber So 3/02 vs Flow Wells L 47-5	No.	Name	Pos.	Yr.	Date	Opponent	Res	ult
5 Gabi Oxnam So 2/15 vs Tucson L 56-6 5 Gabriella Oxnam SG So 2/18 vs Sahuaro L 55-6 10 Bridget Curtin Jr 2/19 @ Empire W 51-3 12 Anna Mendoza SG, SF Jr 2/22 @ Flow Wells L 36-6 14 Allison Carrier C, F Jr 2/23 @ MTV-Marana W 55-3 20 Alya Castellanos PF Sr 3/01 @ Salpointe L 42-8 23 Jasmine Brandhuber So 3/02 vs Flow Wells L 47-8	0	Katie Burns		So	2/03 vs	Casa Gr.	W	60-44
5 Gabriella Oxnam SG So 2/18 vs Sahuaro L 55-8 10 Bridget Curtin Jr 2/19 @ Empire W 51-3 12 Anna Mendoza SG, SF Jr 2/22 @ Flow Wells L 36-9 14 Allison Carrier C, F Jr 2/23 @ MTV-Marana W 55-3 20 Alya Castellanos PF Sr 3/01 @ Salpointe L 42-9 23 Jasmine Brandhuber So 3/02 vs Flow Wells L 47-9	4	Julia Ford		Fr	2/05 VS	Iron Ridge	W	49-36
10 Bridget Curtin Jr 2/19 @ Empire W 51-3 12 Anna Mendoza SG, SF Jr 2/22 @ Flow Wells L 36-6 14 Allison Carrier C, F Jr 2/23 @ MTV-Marana W 55-3 20 Alya Castellanos PF Sr 3/01 @ Salpointe L 42-3 23 Jasmine Brandhuber So 3/02 vs Flow Wells L 47-3	5	Gabi Oxnam		So	2/15 vs	Tucson	L	56-63
12 Anna Mendoza SG, SF Jr 2/22 @ Flow Wells L 36-6 14 Allison Carrier C, F Jr 2/23 @ MTV-Marana W 55-3 20 Alya Castellanos PF Sr 3/01 @ Salpointe L 42-8 23 Jasmine Brandhuber So 3/02 vs Flow Wells L 47-8	5	Gabriella Oxnam	SG	So	2/18 VS	Sahuaro	L	55-85
14 Allison Carrier C, F Jr 2/23 @ MTV-Marana W 55-3 20 Alya Castellanos PF Sr 3/01 @ Salpointe L 42-5 23 Jasmine Brandhuber So 3/02 vs Flow Wells L 47-5	10	Bridget Curtin		Jr	2/19 @	Empire	W	51-33
20 Alya Castellanos PF Sr 3/01 @ Salpointe L 42-3 23 Jasmine Brandhuber So 3/02 vs Flow Wells L 47-3	12	Anna Mendoza	SG, SF	Jr	2/22 @	Flow Wells	L	36-63
23 Jasmine Brandhuber So 3/02 vs Flow Wells L 47-9	14	Allison Carrier	C, F	Jr	2/23 @	MTV-Marana	W	55-38
	20	Alya Castellanos	PF	Sr	3/01 @	Salpointe	L	42-51
24 Doilly Clark SC So 2/04 vo Coop Cr W 49.9	23	Jasmine Brandhuber		So	3/02 VS	Flow Wells	L	47-56
24 Reilly Clark 36 30 3/04 VS Casa Gl. W 40-5	24	Reilly Clark	SG	So	3/04 vs	Casa Gr.	W	48-32
30 Syerra Perez Sr 3/05 @ Nogales L 40-4	30	Syerra Perez		Sr	3/05 @	Nogales	L	40-46



3/09 @ Verrado







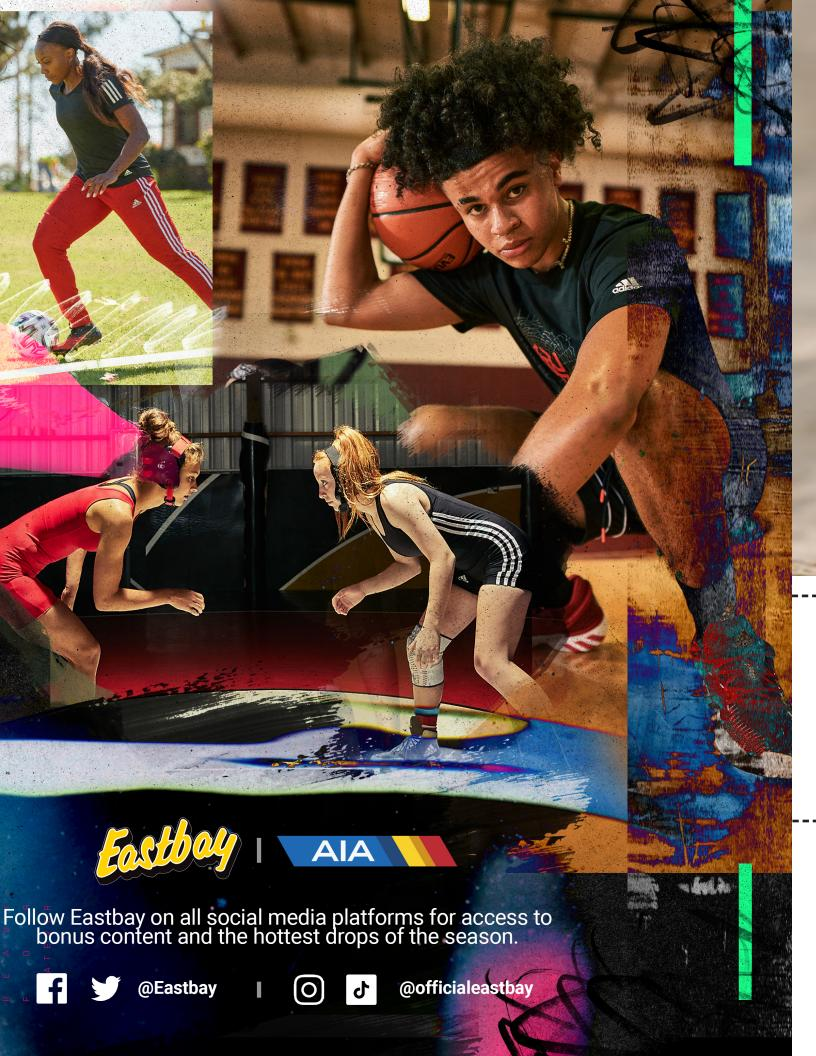
Alignment 5A Desert West
Region 6-1
Standings #2
Conference 11-1
Rank #2

Overall 15-1

No.	Name	Pos.	Yr.	Ht.
2	Janae By <mark>rd</mark>	G, F	Jr	5'7"
3	Hannah Beard	G	So	5'5"
11	Yasmeen Beltran	G	Sr	5'3"
14	Isabella Barrett	C, F	So	6'0"
22	Rachel Olson	G	Sr	5'6"
24	Tatyum Daye	C, F	Sr	5'10"
25	Amaya Felix	G	Jr	5'6"
32	Harlie Medrano	F, W	Jr	5'11"
35	Kaisha Henry	F, G	Jr	5'10"
42	Xavier Cuff	G, F	Sr	5'5"

Date	Opponent	ent Result	
1/19 @	Canyon View	W	56-44
1/22 @	Millennium	L	33-40
1/26 @	Sha. Ridge	W	53-44
1/28 vs	N. Canyon	W	79-14
1/29 VS	Agua Fria	W	76-13
2/02 @	Lk Havasu	W	74-12
2/04 @	Des. Edge	W	55-27
2/05 VS	Canyon View	W	61-23
2/09 vs	Millennium	W	31-28
2/11 vs	Shad. Mtn	W	59-28
2/12 VS	Glendale	W	79-4
2/16 vs	Wms. Field	W	56-33
2/23 @	Independ.	W	74-26
2/26 @	Horizon	W	51-35
3/04 @	Agua Fria	W	60-13
3/05 VS	Youngker	W	70-33
3/09 vs	CFoothills		







BUY ONE GET ONE **WITH CHEESE**



2754

Offer Expires 05/31/21

Carl's Fr.

Offer available at participating Carl's Jr.* restaurants for a limited time only. One coupon per customer per visit. Limit 2 discounts per coupon. Original coupon must be presented and surrendered at time of order. Tax not included. Not valid with any other offer discount or combo. Price may vary. While supplies last. Cash value 1/100th of 1 cent. Not for resale. © 2020 Carl's Jr. Restaurants LLC. All rights reserved.

SMALL HASH ROUNDS[®] WITH THE PURCHASE OF

ANY BREAKFAST BURRITO. SANDWICH OR BURGER

BUY ONE

GET ONE

WESTERN BACON

CHEESEBURGER®

Offer Expires 05/31/21





Offer available at participating Carl's Jr.® restaurants for a limited time only during regular breakfast hours. One coupon per customer per visit. Limit 2 discounts per coupon. Original coupon must be presented and surrendered at time of order. Tax not included. Not valid with any other offer, discount or combo. Price may vary. While supplies last. Cash value 1/100th of 1 cent. Not for resale © 2020 Carl's Jr. Restaurants LLC. All rights reserved.

FREE **SMALL FRIES AND** SMALL DRINK WITH PURCHASE OF

ANY 100% ANGUS THICKBURGER®

1935 Offer Expires 05/31/21





9895 Offer Expires 05/31/21



Carl's Fr.

Offer available at participating Carl's Jr.* restaurants for a limited time only. One coupon per customer per visit. Limit 2 discounts per coupon. Original coupon must be presented and surrendered at time of order. Tax not included. Not valid with any other offer, discount or combo. Price may vary, While supplies last. Cash value I/100th of I cent. Not for resale. © 2020 Carl's Jr. Restaurants LLC. All rights reserved

Offer available at participating Carl's Jr.® restaurants for a limited time only. One coupon per customer per visit. Limit 2 discounts per coupon. Original coupon must be presented and surrendered at time of order. Tax not included. Not valid with any other offer, discount or combo.

Price may vary, While supplies last. Cash value I/100th of I cent. Not for resale. "Coca-Cola" is a registered trademark of The Coca-Cola Company © 2020 Carl's Jr. Restaurants LLC. All rights reserved.

2021 AIA Girls Basketball 4A State Championship





WHO CAN CHALLENGE SETON CATHOLIC, THE QUEENS OF 4A?

by Andy Morales, AZPreps365

Karen Self has 11 state championships and five runner-up finishes to her name dating back to 1996. More recently, the longtime Seton Catholic coach won eight of the last 11 state championships, including four of the last five. And 2013 was the last time the Sentinels failed to reach the final game. Shadow Mountain won it all in 2019 but Seton came right back and beat Sahuaro to win the championship last year. The Sentinels are to top seed this year with a 16-1 record with that loss coming to 6A Hamilton.

The games are played for a reason and there are a few teams within striking distance of Seton Catholic including Sahuaro and their senior standout Alyssa Brown. Brown is only 8 points away from being only the second girls from Arizona to score over 2,600 points in a career and 19 away from the second spot on that career list:

Arizona Career Scoring Leaders: Girls

- 1 Julie Brase, Catalina Foothills (2,913) 1994-1998
- 2 Kayla Pedersen, Red Mountain (2,611) 2003-2007
- 3 Alyssa Brown, Sahuaro (2,592) 2017-Present
- 4 Christina Wirth, Seton Catholic (2,550) 2001-2005
- 5 Kayla MacKenzie, Kellis (2,515) 2006-2010

No. 1 Seton Catholic (16-1) vs. No. 16 Paradise Honors (11-6)

Sr. G Amanda Barcello (14.8 points a game), Jr. Lexi McNabb (13.2), Jr. Sasha Daniel (10.4), So. Amelie Cartagena (8.1) and Sr. Bella DiGiovanni (7.5) are leading the Sentinels. Barcello is headed to BYU and DiGiovanni to Dartmouth. Paradise Honors lost in the 3A quarterfinals last year. F. G Nakyah Williams (14.1) leads the Panthers.

No. 2 Salpointe (15-1) vs. No. 15 Desert Edge (10-5)

The Lancers lost in the quarterfinal round last year but with the high super seed the program is hoping to host the first three rounds this year. The only setback on the schedule was a loss at Sahuaro but the Lancers avenged that loss to end the regular season. Sr. Jaya Nelson leads the Lancers with 13.8 points a game. The Scorpions lost in the first ro9und last year but the team ended this year with three straight wins. Sr. Haley Montano has 17.4 points a game.

No. 3 Sahuaro (15-1) vs. No. 14 Thunderbird (13-4)

The Cougars held the top spot in the 4A Conference for a couple of weeks this year after starting out 14-0. The team took second last year behind the play of Gatorade Player of the Year Alyssa Brown. Brown is averaging 31.1 points a game this year. The Chiefs have four seniors on their roster and this will be the first state playoff game in two years for the program.

No. 4 Mesquite (13-4) vs. No. 13 Poston Butte (13-5)

The Wildcats lost in the quarterfinals to Sahuaro last year and the team dropped two games to Seton Catholic this year. Sr. G Alaya Fitzgerald is scoring 22.4 points an outing for the Wildcats. The Broncos lost in the play-in bracket last year but won their last four games to secure a spot in the playoffs this year. Poston Butte lost to Mesquite in February. So. Adriana Bachman has 13.9 points a game.

No. 5 Notre Dame Prep (15-2) vs. No. 12 Combs (13-3)

The Saints played in the 5A Conference last year and did not make the playoffs. Notre Dame Prep has losses to playoff teams Deer Valley and Seton Catholic but the team won the West Valley Region. Sr. F Alivia Pautz has 17.1 points a game for the Saints. The Coyotes did not make the playoffs last year. Sr. G Theresa de la Cruz has 132. Points an outing.

No. 6 Flagstaff (16-2) vs. No. 11 ALA-Queen Creek (7-8) Flagstaff lost to Seton Catholic in the semifinal round last year. The program went 110- to win the Grand Canyon Region this year. Jr. G Gracelyn Nez has 16.1 points a game. ALA Queen Creek made it to the 3A quarterfinals last year and the team started this year out 2-6 before finishing with three wins. Sr. G Morgan Christensen has 16.5 points a game.

No. 7 Deer Valley (14-2) vs. No 10 Pueblo (9-5)

Deer Valley lost in the first round last year and a close 35-33 loss to Notre Dame Prep to end the regular season put an end to a 12-game win streak. S. PG Rickelle Andrade has 10.8 points a game. The Warriors jumped from No. 30 last year to No. 10 this winter with So. F Victoria Cazares leading the way with 17 points a game.

No. 8 Estrella Foothills (13-2) vs. No. 9 Coconino (11-3)

The Wolves lost in the first round of the state playoffs last year but went 10-0 to win the Southwest Region this winter. Sr. W Kennedy Harper has 17.5 points a game to lead the Wolves. The Panthers also lost in the first round last year so one team will make it to the quarterfinals. Sr. G Kiana Manuelito has 16 points a game for Coconino.



Karen Self is 724-145 - and counting - in her 28th season as Seton Catholic's head coach. (Andy Morales photo/AZPreps365)

Recult







Alignment 4A Southwest
Region 7-3
Standings #2
Conference 10-5
Rank #16

Overall 11-6

Unnonont

Nata

	No.	Name	Pos.	Yr.	Ht.
	1	Nakyah Williams	PG	Fr	5'2"
	2	Hallie Karren	SG	Sr	5'7"
	3	Angelina Marsh	PG	Fr	5'4"
	5	Hannah Hughens	С	Fr	6'1"
	10	Tiana Bolden	SG, PG	So	5'7"
	11	Kennady Rolfe	PG, SG	Jr	5'6"
	14	Addison Sandusky	SG	Jr	5'8"
	15	Elena Padron	PG, SG	Jr	5'6"
	20	Scarlet Eberlein	PF, SF	Jr	5'11"
	23	Hannah Everingham	PG, SG	Jr	5'6"
	24	Alaysia Miles	C, PF	Sr	5'11"
	25	Ava Whedon	F	Jr	5'9"

Date		Upponent	Kesi	JIL
1/19	@	Youngker	W	62-42
1/22	vs	Yuma	W	72-51
1/26	@	Buckeye	L	80-85
1/29	vs	Dysart	W	76-53
2/02	@	EFoothills	L	58-63
2/05	vs	Youngker	W	61-50
2/06	VS	Flagstaff	L	38-41
2/10	@	Peoria	W	70-49
2/12	vs	Sunnyslope	W	66-53
2/18	vs	St. Mary's	L	32-50
2/19	@	Maricopa	L	43-74
2/24	@	Des. Edge	W	57-53
2/25	@	Greenway	W	70-58
2/26	vs	Buckeye	W	64-60
2/27	@	Yuma	W	61-38
3/02	@	Dysart	W	59-57
3/05	vs	EFoothills	L	66-74
3/09	@	Seton		





Seton Catholic Prep Sentinels



Alignment 4A Desert Sky

Region 8-0

Standings #1

Conference 13-0

Rank #1

Overall 16-1

Photo not Provided

No.	Name	Pos.	Yr.	Ht.	Date	Opponent	Resi	ult
1	Bella DiGiovanni	Р	Sr	6'1"	1/19 vs	ALA - QC	W	68-28
2	Sasha Daniel		Jr	5'4"	1/21 VS	Buckeye	W	62-14
4	Jamie Gillian	SF, W	Sr	6'0"	1/22 @	Marcos	W	65-10
5	Lexi McNabb			5'7"		Saguaro	W	78-25
10	Amelie Cartagena		So			Mesquite	W	58-31
	•				2/03 vs	Pinnacle	W	46-29
11	Madi Schweinberg		So		2/05 @	ALA - QC	W	61-45
13	Jordan Herrera	SG	So	5'5"	2/09 VS	Marcos	W	77-13
14	Caleigh Burns	G	So		2/11 VS	Post Butte	W	56-19
22	Bridget Morin-Brown	G			2/12 vs	Millennium	W	59-41
23	Amanda Barcello	SG, SF	Sr	6'0"	2/15 vs	Coconino	W	47-37
32	Bella Estes	G	Sr	5'5"	2/17 vs	Mesa	W	58-48
33	Annie Sifert	Р	Sr	5'6"	2/19 VS	ND Prep	W	48-38
					2/24 @	Shad. Mtn	W	74-22
35	Caitlyn Benally	Р	Fr	5'11"	2/26 VS	Saguaro	W	76-31
					3/02 vs	Hamilton	L	30-42
					3/05 vs	Mesquite	W	54-38



3/09 vs Prd. Honor





Alignment 4A Grand Canyon

Region 7-2

Standings #2

Conference 11-3

Rank #9

Overall 11-3

	4 -		D.,	:	
-	noto	not	Pro		

No.	Name		Pos.	Yr.	Ht.	Date	Opponent	Resi	ult
0	Hannah Cody		G, F	Jr	5'6"	1/19 @	Flagstaff	L	38-42
2	Elyce Palmer		PG	Jr	5'0"	1/21 @	Peoria	W	47-37
3	Soma Freeman		PG, G	Sr	5'2"	2/02 vs	Mohave	W	71-39
5	Kiana Manuelito		PG, SG	Sr	5'8"	2/04 @	L Williams	W	42-39
10	Akasha Ashley		G	Jr	5'3"	2/05 @	Mingus Un	W	60-50
11	Kiara Manuelito		F	Sr	5'7"	2/08 VS	Prescott	W	42-29
20	Wynter Huskie		PG, SG	Jr		2/09 VS	Flagstaff	L	65-80
21	Lorelei Tessmer		G, SF	So	5'6"	2/10 @	Prescott	W	49-36
22	Ashlynn Roberson		F, C	Jr	5'7"	2/15 @	Seton	L	37-47
40	Mahala Long		C, F	Sr	5'7"	2/18 @	Greenway	W	60-32
						2/19 VS	T-bird	W	55-52
						2/23 VS	Shad. Mtn	W	76-35
						3/03 vs	L Williams	W	47-37
						3/04 VS	Brad Mtn	W	71-49
						3/09 @	EFoothills		





Estrella Foothills *Wolves*





Alignment 4A Southwest

Region 10-0

Standings #1

Conference 13-2

Rank #8

Overall 13-2

No.	Name	Pos.	Yr.	Ht.	Date	Opponent	Resi	ult
10	Faith Ross	G	So	5'1"	1/19 @	Buckeye	W	57-42
12	Kayla Campbell	W	Jr	5'4"	1/22 @	Dysart	W	56-30
14	Olivia Niedzwecki	G	Sr	5'6"	1/26 @	Yuma	W	56-49
20	Faith Griego	W, G	So	5'4"	1/29 @	Youngker	W	65-46
22	Alyssa Gename	G, W	Jr	5'4"	2/02 VS	Prd. Honor	W	63-58
24	Madison Pond	W	Fr	5'9"	2/05 vs	Buckeye	W	48-34
30	Alexandra Nickeson	W	Jr	5'6"	2/09 VS	Dysart	W	57-49
32	Tianna Reeder	G	Jr	5'10"	2/10 vs	Moon Vall	W	56-31
40	Kennedy Harper	W, F	Sr	5'10"	2/12 VS	Vista Gr.	W	48-22
42	Viviana Moran	F, W	Fr	5'5"	2/16 @	Des. Edge	W	42-34
44	Alexa Jimenez	W	So	5'5"	2/18 @	Mesquite	L	29-57
50	Florencia Garcia	F	So	5'5"	2/25 vs	ALA - QC	L	37-40
54	Samantha Stockton	С	Sr	6'0"	2/26 VS	Yuma	W	67-40
					3/02 vs	Youngker	W	70-54
					3/05 @	Prd. Honor	W	74-66
					3/09 vs	Coconino		







Alignment 4A Black Canyon

Region 7-1

Standings #1

Conference 10-3

Rank #12

Overall 13-3

No.	Name	Pos.	Yr.	Date	Opponent	Resi	ult
1	Hailey Bates	G	Sr	1/19 @	Vista Gr.	W	47-44
2	Avery Swencki		So	1/26 VS	Coronado	W	67-15
3	McKala Wiltsie		So	1/28 @	Eastmark	W	48-35
4	Anya Mower		Fr	1/29 @	Post Butte	W	44-33
5	Aimee Hansen	Р	Jr	2/02 @	Cortez	W	58-28
10	Tierany Harvey	W	Jr	2/04 vs	Marcos	W	52-10
12	Theresa De La Cruz	G	Sr	2/05 VS	Vista Gr.	W	49-44
20	Acacia Melvin	Р	Jr		Saguaro	W	49-23
22	Julie Marr		So	· ·	Arcadia	W	36-14
24	Chloe Butler	Р	Sr		Mesquite	L	31-45
30	Zoe Loggins		Fr	2/17 @		L	50-58
32	Londyn Cunningham	G	Sr	_	San Tan	W	37-17
34	Ashlyn Tucker		Fr	2/23 VS	·	W	48-40
01	riomyn ruokei			2/26 VS		W	66-29
				_	Coronado	W	52-38
					Post Butte ND Prep	L	42-47





Notre Dame Prep Saints





Alignment 4A West Valley
Region 9-1
Standings #1
Conference 14-2

Rank #5
Overall 15-2

No.	Name	Pos.	Yr.	Ht.	Date	Opponent	Res	ult
3	Alexis Good	PG	Fr	5'1"	1/19 vs	Peoria	W	58-46
10	Paula Doherty	PG	Sr	5'7"	1/22 VS	Des. Edge	W	43-35
11	Shannon Nagel	SG, W	Sr	5'7"	· ·	Cactus	W	62-24
15	Payton Riggins	PG, W	So	5'4"		Marcos	W	66-22
20	Mia Tokish	PF	Sr	5'6"		Goldwater	W	63-24
22	Ava Pautz	W	Fr	5'8"	2/02 vs 2/05 @	Deer Vall	L W	32-37 63-47
23	Charlotte Kelmon	SG	Jr	5'10"	C	Des. Edge	W	48-35
24	Alivia Pautz	PF	Sr	5'11"	, ,	Saguaro	W	51-45
30	Gabby Kremerich				2/16 vs	Cortez	W	77-31
34	Anna Brodar	W	Fr	5'4"	2/19 @	Seton	L	38-48
40	Lilly Gutierrez	G	Sr	5'2"	2/22 @	T-bird	W	49-26
40	Gabby Kramerich	SG	So	5'8"	2/23 VS	ALA - QC	W	44-36
. •					2/26 VS	St. John Paul II Catholic	W	75-49
					3/02 @	Goldwater	W	62-49
					3/04 vs	Cactus	W	89-15
					3/05 @	Deer Vall	W	35-33
					3/09 VS	Combs		





Poston Butte Broncos



Alignment 4A Black Canyon

Region 7-1

Standings #2

Conference 10-5

Rank #13

Overall 13-5

Photo not Provided

No.	Name	Pos.	Yr.	Ht.	Date	Opponent	Resi	ılt
0	Kylee Dalton		So	5'3"	1/19 @	Coronado	W	56-25
1	Jordan Cooper		Jr	4'11"		Vista Gr.	W	55-33
3	Adriana Bachman		So	5'6"	1/26 @		W	66-39
5	Melissa Hansen		So	5'6"	1/29 vs 2/01 @	Combs	L W	33-44 42-34
12	Helaina Bachman		So	5'6"		Mesquite	L	36-67
15	Julia Harris	SG	Fr	5'4"	2/05 vs	Coronado	W	83-51
21	Ariya Aviado		So	5'2"	2/09 @	Vista Gr.	W	60-28
23	Kilah Fowler		So	5'6"		Seton	L	19-56
24	Valeria Martinez		So	5'2"	2/15 vs		L	37-38
30	Sierra Badger		Jr	5'4"		Shad. Mtn	W	65-37
34	Kyla Mills		Fr	5'1"		Youngker St. Mary's	W	58-52 49-47
	•				· ·	Sahuaro	L	15-62
40	Rachel Hansen		So	5'8"			W	69-25
50	Breyanah Olague		So	5'8"		San Tan		
						Eastmark	W	40-26
					3/02 VS	Cortez	W	69-30
					3/05 @	Combs	W	47-42



The AIA requests that you model good sportsmanship by refraining from derogatory cheers, chants, or behavior toward students, coaches, officials, or other spectators. Speak out if you see inappropriate behavior by immediately notifying event management staff. Together, we can provide a safe and respectful environment for all.

3/09 @ Mesquite





Alignment 4A Desert Sky

Region 6-2

Standings #2

Conference 12-3

Rank #4

Overall 13-4

Photo not Provided

No.	Name	Pos.	Yr.	Ht.	Date	Opponent	Resi	ult
1	Mya Way		So	5'3"	1/20 @	Shad. Mtn	W	74-24
2	Lucy Lohman		So	5'6"	1/22 @	ALA - QC	W	83-49
3	Priscila Varela		Sr	5'8"	1/26 @	Marcos	W	79-2
10	Alaya Fitzgerald		Sr	5'11"		Saguaro	W	79-42
11	Aubrey Boberg		Sr	5'5"	2/02 vs		L	31-58
12	Bri Campbell		Sr	5'3"		Post Butte	W	67-36
14	Jocelynn Walden		Sr	5'8"	2/08 VS	ALA - QC	W	55-51 41-36
21	Emma Besirevic		Sr	5'4"	2/12 @		W	45-31
23	Hattie Ogden	G	Jr	6'0"	· ·	Moon Vall	W	67-35
24	Gabriela Solis	G	Sr	5'6"	2/18 vs	EFoothills	W	57-29
25	Vanessa Sepulveda	G	Fr	5'7"	2/20 @	Vall Vista	L	33-49
32	Lyssea Mescal		Fr	5'0"	2/23 VS	Buckeye	W	66-19
40	Camila Ruiz		Sr	5'10"	2/26 VS	Marcos	W	81-15
40	Carrilla Kuiz		SI	3 10	2/27 VS	Salpointe	L	48-53
					3/02 @	Saguaro	W	76-36
					3/05 @	Seton	L	38-54



3/09 vs Post Butte



Thunderbird Chiefs





Alignment 4A Skyline
Region 8-1
Standings #1
Conference 10-4
Rank #14
Overall 13-4

No.	Name	Pos.	Yr.
10	Joceline Arciga		Jr
11	Ghena Albadri		Jr
12	Kennedy Hatch		Jr
22	Alea Lethridge		Sr
23	Susie Ayala		Sr
24	Lexi Bermudez		Sr
25	Kaily Ayala		So
32	Myka Salian		Sr
33	Grace Hall		Fr
42	Paris Rubell		Jr

Date		Opponent	Resu	lt
1/26	@	Tempe	W	47-40
1/29	vs	Moon Vall	W	51-39
2/01	vs	Cactus	W	55-20
2/02	@	Shad. Mtn	W	47-18
2/08	vs	St. Mary's	W	52-46
2/09	@	Greenway	W	42-37
2/11	@	ALA - QC	L	38-59
2/12	@	Independ.	W	49-29
2/16	vs	Arcadia	W	34-29
2/17	@	St. Mary's	L	20-33
2/19	@	Coconino	L	52-55
2/22	vs	ND Prep	L	26-49
2/25	@	Washington	W	52-34
2/26	vs	Tempe	W	57-38
3/01	vs	Greenway	W	51-29
3/02	@	Moon Vall	W	52-34
3/04	vs	Goldwater	W	44-22
3/09	@	Sahuaro		









Alignment 4A Kino
Region 5-1
Standings #1
Conference 6-1
Rank #3
Overall 15-1

	No.	Name	Pos.	Yr.	Ht.
	10	Alyssa Franke	G	Sr	5'5"
	12	Madison Eaton	F	Jr	5'7"
	20	Ayjianna Bonapart	G	So	5'8"
	22	Mia Boatner	G	Sr	5'6"
	24	Amyra Perry-Fultz	F	Sr	5'8"
	30	Cassandra Coolidge	G	Fr	5'10"
	32	Nashelle Ponds	G	So	5'10"
	34	Isabelle Saldivar-Hale	G	Jr	5'6"
	44	Alyssa Brown	F	Sr	6'1"
	50	Lilly Watson	F	Sr	5'9"
	52	Alyssa Vinsik	С	Sr	6'0"

Date		Opponent	Resu	ılt
1/26	@	Pueblo	W	74-50
2/03	vs	Iron Ridge	W	67-13
2/04	vs	Casa Gr.	W	93-42
2/08	vs	Marana	W	33-10
2/16	vs	Cienega	W	53-29
2/17	@	Palo Verde	W	58-29
2/18	@	CFoothills	W	85-55
2/19	vs	Sabino	W	62-19
2/22	vs	Sunnyside	W	62-42
2/23	vs	Salpointe	W	65-55
2/24	vs	Post Butte	W	62-15
3/01	@	Flow Wells	W	57-54
3/02	vs	Canyon Oro	W	79-8
3/03	@	Canyon Oro	W	76-16
3/04	@	Salpointe	L	31-61
3/05	vs	Pueblo	W	60-23
3/09	vs	T-bird		







American Leadership Academy - QCAZPREPS365



Alignment 4A Desert Sky

Region 3-5

Standings #3

Conference 7-8

Rank #11

Overall 7-8

No.	Name	Pos.	Yr.	Ht.	Date	Opponent	Res	ult
	T Brink				1/19 @	Seton	L	28-68
	Denita Skousen				1/22 VS	Mesquite	L	49-83
1	Tatum Matheny	SG	Jr	5'6"	1/27 @	Peoria	W	58-40
2	Holly Wood	PG	Sr	5'0"	1/29 @	Marcos	W	62-22
3	Sage Matheny	SG	Jr	5'6"	2/02 @	Saguaro	L	67-74
4	Mckartnie Skousen	PG, SG	Fr	5'6"	2/04 VS	Salpointe	L	24-68
5	Lilly Ward	SF	Fr	5'10"	2/05 vs	Seton	L	45-61
10	Kayli Madsen		So	5'9"	2/09 @	Mesquite	L	36-41
12	Anna Strong	PF, W	So	5'9"	2/11 vs	T-bird	W	59-38
14	Emma Burningham	W	Sr	5'4"	2/12 vs	Buckeye	W	50-44
15	Chloe Hancock	SF	Fr	5'10"	2/19 vs	Flagstaff	L	46-63
20	Mackenzie Marble		Fr	5'6"	2/23 @	ND Prep	L	36-44
21	Morgan Christensen	SG, PG	Sr	5'10"	2/25 @	EFoothills	W	40-37
22	Mckenzie Skousen	PF, SG	Sr	5'11"	3/02 VS	Marcos	W	70-18
24	Brinlee Clouse		Fr	5'9"	3/05 vs	Saguaro	W	63-56
					3/09 @	Flagstaff		







Alignment 4A Grand Canyon

Region 11-0

Standings #1

Conference 16-1

Rank #6

Overall 16-2

No.	Name	Pos.	Yr.	Ht.	Date	Opponent	Resi	ult
1	Grace Lindstedt	SG	Sr	5'5"	1/19 VS	Coconino	W	42-38
5	Jasmynn Tsosie	PG	So		1/22 vs	Mingus Un	W	66-37
10	Sage Begay	SG	So		C	Holbrook	L	41-54
12	Mariah Myerson	SF	Sr	5'7"	C	Brad Mtn	W	58-43
13	Kaitlyn Davis	G	Jr			Prescott	W	65-23
	•			F10"		Prd. Honor	W	41-38
14	Gracelyn Nez	SG, SF	Jr	5'8"	C	Coconino	W	80-65
20	Morningrain Honani	PG	Fr			Mohave	W	80-28
21	Jasmine Redhouse	SF	Jr			Coronado	W	63-15
22	Alyssa Harris	PG	Fr			Mohave	W	68-39
33	Melinda Calnimptewa	SF	Sr		C	ALA - QC L Williams	W	63-46 60-35
34	Mia Perez	G	So			Brad Mtn	W	70-61
				E!1"		Deer Vall	L	48-52
42	Ashley Talayumptewa	SG	Sr	5'1"		Prescott	W	67-34
44	Breonna Curtis	SF	Jr	5'8"	C			
50	Genacy Casados	F	Jr		- C	Buckeye	W	55-50
	•				3/03 @		W	93-35
					3/04 vs	L Williams	W	50-43
					3/09 vs	ALA - QC		







Alignment 4A Kino

Region 1-4

Standings #3

Conference 5-4

Rank #10

Overall 9-5

No.	Name	Pos.	Yr.	Ht.	Date	Opponent	Res	ult
1	Rebecca Celaya	SG	Jr		1/26 vs	Sahuaro	L	50-74
2	Maria Chavez	SG	Jr	5'4"	1/28 @	Des. View	W	66-23
3	Belle Brady	PF	Jr	5'6"	2/04 vs	Cienega	W	72-61
5	Alexis Enriquez	SG	Sr		2/05 @	Marana	W	48-35
12	Aritza Monge-Morales	С	So	5'10"	2/08 @	Salpointe	L	27-77
15	Getsemani Cazares	SF	Sr	5'7"	2/10 @	Vista Gr.	W	60-35
20	Myla Truitt	SG	So	5'2"	2/12 VS	Wldn Grove	W	83-32
22	Cryztal Rodriguez	SF	Jr	5'8"	2/16 @	Flow Wells	L	44-67
23	Sandra Perez	SF	So	5'5"	2/17 VS	Combs	W	58-50
24	Madison Williams	G	Fr	5'2"	2/20 @	Buena	W	53-40
30	Victoria Cazares	SF	So	5'5"	2/23 VS	Amphi	W	57-24
31	JaeDee Lopez	PG	Sr	5'4"	2/24 VS	Canyon Oro	W	70-42
33	Leilani Gomez	SG	Sr	5'3"	3/03 vs	Salpointe	L	32-55
					3/05 @	Sahuaro	L	23-60
					3/09 @	Deer Vall		





Deer Valley Skyhawks



Alignment 4A West Valley

Region 8-2

Standings #2

Conference 13-2

Rank #7

Overall 14-2

	- 4 -	not	D	
Pn	OTO	DOT	Pro	
	ULU			

No.	Name	Pos.	Yr.	Ht.
1	Galilea Rivero		Jr	
2	Eliyah Brosseau	SG	So	
3	Eden Brosseau	F	Sr	5'4"
4	Izzy Majarucon	PG, F	Fr	5'5"
5	Mirella Funari		So	
12	Rickelle Andrade	PG	So	
15	Nadya Gutierrez		Fr	
23	Gloria Hines		Fr	
32	Michaela Lee	С	So	
44	Olivia Holub		Fr	

Date		Opponent	Resi	ult
1/19	@	Cactus	W	69-6
1/22	@	Goldwater	W	55-22
1/26	@	Des. Edge	L	40-44
1/29	@	Peoria	W	45-21
2/02	@	ND Prep	W	37-32
2/04	@	Buckeye	W	57-34
2/05	vs	Cactus	W	62-8
2/09	vs	Goldwater	W	51-18
2/12	@	Tempe	W	64-19
2/17	VS	Boulder Cr	W	38-29
2/19	vs	Mingus Un	W	45-34
2/23	vs	Moon Vall	W	61-18
2/25	@	Flagstaff	W	52-48
2/26	vs	Des. Edge	W	53-39
3/02	VS	Peoria	W	46-20
3/05	vs	ND Prep	L	33-35
3/09	vs	Pueblo		







Alignment 4A West Valley

Region 7-3

Standings #3

Conference 10-6

Rank #15

Overall 10-7

Photo not Provided

No.	Name	Pos.	Yr.	Date	Opponent	Res	ult
10	Madison Gardner	G	Sr	1/19 vs	Goldwater	W	57-22
12	Haley Montano		Sr	1/22 @	ND Prep	L	35-43
14	Anysia Gallegos		Jr	1/26 VS	Deer Vall	W	44-40
20	Reanna Campbell		Jr	1/29 VS	Cactus	W	65-13
21	Christina Sausedo	G	Jr	2/02 @	Peoria	W	47-39
		G		2/04 vs	Verrado	L	27-55
22	Eliana Navarro	G	So	2/05 @	Goldwater	W	52-15
23	Anaira Ortiz		Fr	2/09 VS	ND Prep	L	35-48
24	Samyia Davis	G	Sr	2/11 @	Buckeye	L	35-47
30	Kyra Dean		So	2/15 @	Brad Mtn	W	40-38
32	Samantha Jimenez		So	2/16 vs	EFoothills	L	34-42
33	Anicka Johnson	G	Jr	2/19 vs	Mohave	W	47-34
44	Denali Macias		Fr	2/24 VS	Prd. Honor	L	53-57
77	Denail Wacias		11	2/26 @	Deer Vall	L	39-53
				3/01 vs	Prescott	W	45-31
				3/02 @	Cactus	W	59-31
				3/05 vs	Peoria	W	40-25
				0.400	O - In - double		



3/09 @ Salpointe



Salpointe Catholic Lancers



Alignment 4A Kino

Region 4-1

Standings #2

Conference 6-1

Rank #2

Overall 15-1

No.	Name	Pos.	Yr.	Ht.	Date	Opponent	Res	ult
1	Janaya Morgan		Jr		1/26 @	Cholla	W	59-45
3	Maya Ballesteros	SG	Jr		1/28 VS	Marana	W	66-23
5	Bria Medina	PG	So		1/29 @	Sabino	W	74-33
10	llena Gonzales	PG, SG	Sr		2/02 VS	Nogales	W	72-14
12	Brianna Arizmendi	PG			2/04 @	ALA - QC	W	68-24
20	Madeline Namanny	PF, SF	Sr		2/08 vs	Pueblo	W	77-27
21	Tessa Hastings	SF, PF	Jr		2/09 @	Cienega	W	66-20
24	Mireya Hernandez	SG, PG	Sr	5'7"		MTV-Marana	W	67-23
25	Mia Ronstadt	С	Sr			Sunnyside	W	60-38
31	Kylee Callahan				Č	Flow Wells	W	59-55
32	Jaya Nelson					Sahuaro	L	55-65
33	Jillian Soulvie		Jr			Rincon/Uni	W	36-30
34	Kimmy McDaniels				· ·	Mesquite CFoothills	W	53-48 51-42
42	Annika Arvayo	PF, C	Jr			Pueblo	W	55-32
42	Achol Magot	C	So		C	Sahuaro	W	61-31
44	Achol Magot	С	So	6'7"		Des. Edge	VV	01-31
77	Action iviagot	J	30	0 /	3/U9 VS	Des. Luge		



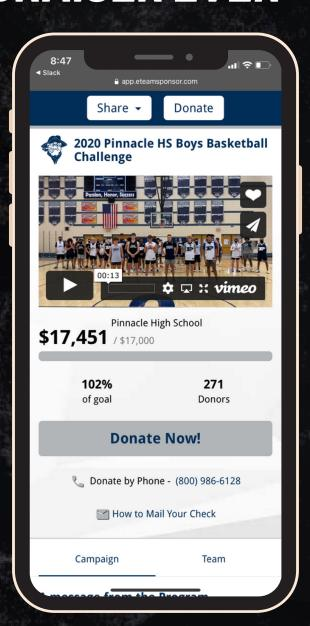


THE EASIEST FUNDRAISER EVER

- Our system completes 95% of the work
- \$356 avg. per student-athlete
- ZER0 financial risk
- Get started today in person or virtually

Contact Your Local Rep:

Drew Bender drew@eteamsponsor.com 602-541-5731



Scan QR code for more info!





Official Fundraising partner

2021 AIA Girls Basketball 3A State Championship





PAGE LOOKS TO GET THE DREAM RIGHT THIS TIME...UNBEATEN **VALLEY CHRISTIAN, ONE-LOSS SNOWFLAKE AWAIT**

by George Werner, AZPreps365

Although Page High School head girls basketball coach Ryan Whitehorse has not lost this season, he still remembers his team's seven-point Sabino might suggest a defense that would work. There is only so much loss to Sabino in the 3A title game last season like it was yesterday.

ourselves this season," said Whitehorse, whose Sand Devils, besides a 1-0 started a two-game skid for the Sabercats, who don't want to end their forfeit over Fountain Hills High School, beat every one of their 14 opponents by 19 points or better this winter. "We want to get back to the finals again and win it all."

20 points and 10 rebounds per contest, courtesy of the notorious gamelong press Page has consistently capitalized on even in a 40-21 blowout of navirus stoppages. "So we know what to expect and how hard it is to No. 2 seed Snowflake, its closest game.

out star forward Emily Davis. When healthy enough to get a post-entry to, or I should say choose to deal with it. Not all played on the same level pass--as she is entering the postseason--the junior Davis is every bit Be- playing field." Runners-up in the East Region, the Roadrunners got a huge gay's equal in the post.

they're a great defensive team, just like us," Whitehorse said. "They've gotten better as a program in recent years fundamentally, and of course of," Perkins said. "It kind of gave us some of our confidence back at the their athleticism and physicality.

"We're looking forward to playing them again and it'll be a very competitive game."

Hopefully, Whitehorse doesn't look past No. 5 seed Valley Christian, which matched the boys' 16-0 unbeaten record this season behind seven seniors, including six-foot, one-inch post Kendahl Moodie, who averages nearly seven rebounds per night.

clear team to beat.

"They have several seniors who have played in the state championship each of the past three seasons and a great coach," he said. "Page is No. 4 Thatcher (14-3, 10-0) vs. No. 13 Florence (10-6, 7-3) still the class of the North and of the state in 3A. Someone will have to play a great game to beat them."

Below, how they all match up in the first round then, potentially, for the next two weeks, including overall and region records:

1. No. 1 Page (14-0, 8-0) vs. No. 16 Wickenburg (11-6, 5-3)

The road trip to Page is long and draining enough for any team, much less the last team into the girls basketball postseason that has never faced Rez ball this season. That is the road in front of the Wranglers, however, West Region runners-up, coming off a 12-point loss at Anthem Prep.

the game before to lead Wickenburg to a 58-40 thumping of No. 7 seed. Although just four players played every game for Trojans head coach Kevin. Fountain Hills that punched the Wranglers' ticket. Fellow junior Clare Peterson added 14 points and 7 assists, while freshman Katie Chavarria and omore forward Michaela Barbanente has been rock-steady on rebounds senior Pasyn Leavitt each had eight boards of their own. They will need to match, if not exceed, those totals against Page, whose relentless press has made that impossible for most 3A teams. Junior Miquedah Taliman Bagley, who at just five feet, four inches tall has still managed to score averages over three steals and 13 points per game as a five-foot, 10-inch over 14.5 points a night while posting 5.5 steals. guard--at a level where most teams are happy to have that height in their center. Also capitalizing off the Page press are sophomore Keira Jenkins, Runners-up in the South Central, Safford sports a six-point win at Sabijunior Chamique Nez and senior Emma Yazzie.

No. 2 Snowflake (15-1, 10-0) vs. No. 15 Sabino (6-6, 4-0)

The last team to beat Page has to travel to Snowflake to face the team that gave the Sand Devils the toughest test this season. And that was with forward Emily Davis on the bench, nursing a sprained ankle. Although Kamri for Safford, averaging less than six points per game. Ballard and Macee LeSueur have contributed key outside shooting for the Lobos at points this season, the scores tell the story: Davis is the straw that stirs the drink in head coach Joe Clare's offense. "She's awesome," he

said after Davis had 23 points to fuel a 24-point win at No. 6 seed Winslow. "What more can I say about her?"

that Kadie Healy and Emma Wall can do. The two juniors combined for "We still have that bad taste, so we've been using that to motivate 42 points and 17 rebounds in a loss to Rincon/University High School that championship defense by backing out of the postseason.

No. 3 Holbrook (12-4, 8-2) vs. No. 14 Blue Ridge (5-11, 2-8)

Seniors Torrance Begay and Neve Redhair combine to average nearly Roadrunners head coach Greg Perkins feels lucky to have a veteran team, which has persisted through a schedule shortened and disrupted by Coroadvance in the bracket," he said. "Basketball seems secondary this year. The Lobos that night, however, were playing, for the most part, with- COVID implications may be the biggest threat for those schools who have boost to their seeding by handing 4A power Flagstaff its only loss in their "I anticipate to have a rematch with Snowflake in the finals because third game of the season. "We came into that game having dropped the first two of the season, and that game reminded us what we were capable time." Junior Talynn Spencer scored 13 points in the 54-41 win over the Eagles, and senior Matehya Aberle added 12 to go with her 11 rebounds to pace Holbrook.

Although it finished fifth in the East Region, Blue Ridge made it into the postseason on the strength of wins over Willcox, Safford, Northland Prep and two victories over Payson. The Yellow Jackets are led by five seniors, But even Holbrook head coach Greg Perkins agrees that Page is the including Olana Lee, Jaelynn Begay, Valida Carroll, Addasyn Brimhall and Raine Tate.

This first-round matchup is a rematch of a 20-point blowout Thatcher administered to the Gophers at home Feb. 23. In that contest, three seniors finished in double figures in the scoring column, two Eagles finished with eight rebounds each and the team totaled seven steals. Cassidy Wakefield enjoyed the best of both worlds with 10 points and 8 rebounds, while sophomore Ashlyn Thompson had eight boards of her own. Senior guards Mia Carter and Marleigh Nicolas added 12 points each for the Eagles. Although senior Angelica Gortariz countered with 12 points of her own, there was not the production nor the rebounding around her to keep pace on the road.

Power forward Mercy Uldrickson had 20 points to go with 7 rebounds No. 5 Valley Christian (16-0, 10-0) vs. No. 12 Safford (9-8, 7-3)

Allen this winter, two of them led Valley Christian in scoring. In fact, sophas she has on points, averaging 11.5 of each a game to go with nearly four steals. That point total is second to team leader and senior forward Josie

no and two double-digit blowouts of Coolidge on its tournament resume. But, especially after losing their only double-figures scorers last season to graduation, when the Bulldogs go cold, games can turn ugly fast. Five of the Bulldogs' eight losses were from 19- up to 32-point margins this season. Sophomore guard Brianna Camarena is the leading returning scorer

No. 6 Winslow (11-5, 6-4) vs. No. 11 Bourgade Catholic (12-4, 6-2)

on nearly six rebounds per game, is the best at this. Senior Sierra Singer is usually Winslow's only post on the floor, and she has made the most of it, scoring an average of 7.5 points and nearly five boards a night. Junior Jayleigh Meyers helps Singer out in the rebounding department, but the rest of Winslow's points are converted by senior guards Kristin Wagner and Oniah Barton-Paddock off steals and the fast break.

The Metro West Region runners-up Bourgade Catholic forces its opponents into mistakes as well, but in a more deliberate way. The Golden Eagles look for the good shot and otherwise converts turnovers and rebounds. That is why its three seniors--Vivian Hull, Louisa Ibanez and Natasteals, while junior Emma Henke was the team's leading rebounder.

No. 7 Show Low (10-9, 4-6) vs. No. 10 Globe (10-3, 7-1)

This rematch of the Tigers' third game of the season head coach Emily Belvado hopes her team can make a little closer. Losing by 30 on your They will need them against the dangerous Shamrocks, whose only loss home court is not an experience any basketball team cares to remember, particularly in the postseason. To close the gap, the smaller Metro East Region runners-up will look to their six seniors, particularly five-foot, ten-inch forward Allison Hudgings. Working the ball inside to her will be Natasha George and Jessie Swift, who also are the team scoring leaders. They each average over 10 points and 4 rebounds a game.

Show Low head coach Michael Brogan has a chance to break out from the shadow of Snowflake and make its own path through the 3A tournament. That could happen if senior guard Laura Ellsworth continues her hot shooting from the perimeter like she did in a 44-35 loss to the Lobos on Feb. 11. If not, Brogan will need to rely on his daughter, Kyra, a five-foot, nine-inch junior, to find opportunities on the interior.

No. 8 Yuma Catholic (12-1, 9-1) vs. No. 9 Gilbert Christian (16-4, 7-1)

Playing a four-in, one-out offense for head coach Jerron Jordan, the Unusually for an 8-9 seed matchup, both the Shamrocks of Yuma Catholic sixth-seeded, undersized Bulldogs have to be crafty around the basket to and new head coach Albert Wilson's Gilbert Christian Knights are region get their points. Junior guard Kylie Begay, who averages over 12 points champions. "Which is a significant accomplishment," said Wilson, whose team finished the regular season atop the Metro West Region. "Being new to Gilbert Christian, our coaching staff's expectation was for our young ladies to glorify God by their efforts and give their very best." Which they did for all but one game, an eight-point loss to runner-up Globe. They also kept it that close with sixth-seeded Winslow and top seed Valley Christian. But Wilson points to the team's closest win, its fifth game of the year at Florence, as one indicative of the Knight's execution and mental toughness. It also started a six-game win streak. "Florence is a well coached team with a style of play that requires physical and mental toughness," Wilson said. "We obviously were pleased with the win, but our execution and mental toughness is what stood out to me." Wilson spreads out lia Ramirez--didn't take that many shots last season. Hull led the team in minutes among his nine-player rotation, but the leaders are sophomore Lilli Juve, junior Sierra Nielsen and senior post Katelynn Gross. She and her backup, junior Cameryn Jones, combine to average over 10 rebounds a game.

> this season was by 12 points at No. 16 seed Wickenburg. "We had a stretch at home where we played great basketball, with our defense creating turnovers which led to easy transition baskets," head coach Bobby McGalliard said. "Our schedule was tough in terms of travel, but we are appreciative of the fact we got to play. I know it's not an original saying, but our motto is 'Control the controllables,' and we can't control where the AIA decides to play the games." What they can control is offensive execution, and Yuma Catholic can win as long as it isn't relying on senior Kylie Meerchaum to score on her own like she did at Wickenburg, where she had 17 but no other player scored more than eight points. McGalliard needs senior Rori Martinez and sophomore Reese Sellers to score to their double-figure averages, and he needs senior Isabel Torok and sophomores Hannah Swarthout and Rian Martinez to create more opportunities for these players.



Yuma Catholic's record of 28-4 over the past two season is proof that this is a program on the rise (Yuma Catholic photo)





Photo not Provided

Alignment 3A West

Region 5-3

Standings #2

Conference 10-4

Rank #16

Overall 11-6

NO.	Name	Pos.	Yr.
1	Katie Cushman		Jr
3	Cailin Almstedt	G	So
3	Cailin Almstedt		So
4	Emma Wayas	PG	Fr
11	Danitza Acosta		Fr
12	Katie Chavarria	G	Fr
14	Clare Peterson		Jr
22	Pasyn Leavitt	PF	Sr
23	Mercy Uldrickson	PF	Jr
24	Taylum Leavitt		So
34	Madi Farella		Fr

Date	Opponent	Resi	ılt
1/19 @	Bourgade	L	35-45
1/22 VS	Odyssey	W	50-22
1/23 VS	Chino Vall	W	41-29
1/26 VS	T'pah Vall	W	44-24
1/28 vs	Camp Verde	W	36-35
1/29 @	Parker	W	45-35
2/02 vs	Kingman	L	43-55
2/03 vs	NW Christ	W	48-25
2/05 @	Yuma Cath.	L	30-45
2/11 @	Mayer	L	30-37
2/12 @	T'pah Vall	W	50-26
2/16 vs	Parker	L	43-45
2/19 @	Kingman	W	45-43
2/23 VS	Yuma Cath.	W	49-37
2/25 vs	Salome	W	44-28
2/26 @	Ftn Hills	W	58-40
3/01 @	Anth. Prep	L	36-48
3/09 @	Page		





Page Sand Devils





Alignment 3A North Central
Region 8-0
Standings #1

Rank #1

Overall 14-0

Conference 12-0

No.	Name	Pos.	Yr.	Ht.	Date	Opponent	Res	ult
1	Francine Keyonnie	PG, G	Sr		1/19 (Winslow	W	52-41
3	Emma Yazzie	SG, SF	Sr	5'6"	1/30 v	s Chino Vall	W	53-16
4	Nadya Begay	PG, SG	Sr	5'6"	2/02 (Ftn Hills	W	75-15
5	Lynzie-Erin Tree	PG, G	So		2/04 V	s El Capitan	W	63-15
10	Neve Redhair	SG	Sr	5'7"	2/05 v	s NW Christ	W	76-18
12	Keira Jenkins	G, SG	So		2/09 (Camp Verde	W	63-14
14	Diana Secody	С	Sr	5'9"	2/13 v	s Snowflake	W	40-21
20	Miquedah Taliman	PG, SG	Jr	5'10"	2/16 (Chino Vall	W	70-24
23	Jade Reid	PG	Fr	5'4"	2/19 v	s Ftn Hills	W	1-0
25	Arianna Jenkins	PF, C	Jr		2/20 v	s Kingman	W	62-19
30	Calla Smith	PF, C	Sr		2/23 (NW Christ	W	71-35
34	Chamique Nez	SF, PF	Jr		2/26 V	s Camp Verde	W	75-15
50	Torrance Begay	С	Sr	6'0"	2/27 (Brad Mtn	W	55-20
					3/02 () Holbrook	W	52-26
					3/09 v	s Wickenburg		





Gilbert Christian Knights





Alignment 3A Metro East **Region** 7-1

Standings #1

Conference 15-4

Rank #9

Overall 16-4

No.	Name	Pos.	Yr.	Ht.
2	Maycee Finkbeiner	PF	Jr	
3	Lauren Spencer	G	So	5'6"
4	Cassidy Anderson	F	Jr	
10	Lilli Juve		So	
12	Katelynn Gross	С	Sr	
13	Sierra Nielsen		Jr	
14	Kenzie Drager		So	
15	Alexis Gross		So	
21	Cameryn Jones	С	Jr	
23	Jordan Simpson		Jr	
24	Marlee Hebbring	PG, G	So	5'6"
44	Tieya Crank	SG	So	

Date		Opponent	Resi	Result		
1/19	@	Pusch	W	36-30		
1/22	٧s	San Tan	W	37-20		
1/23	٧s	Thatcher	L	28-50		
1/26	@	Ben Frank	W	31-26 37-36		
1/27	@	Florence	W			
1/29	٧s	Odyssey	W	38-23		
2/02	@	ALA - Ironwood	W	39-25		
2/03	٧s	Scott Chr.	W	33-16		
2/05	@	Globe	W	36-27		
2/10	٧s	Eastmark	W	45-24		
2/12	٧s	Ben Frank	W	44-28		
2/13	٧s	Winslow	L	52-61		
2/16	@	Odyssey	W	40-20		
2/17	٧s	AZ Prep	W	38-32		
2/19	vs	ALA - Ironwood	W	52-17		
2/23	٧s	Globe	L	37-45		
2/24	@	NW Christ	W	51-13		
2/26	@	Eastmark	W	38-25		
3/02	@	ALA - Gilbert N.	W	52-27		
3/05	vs	Vall Chr.	L	33-41		
3/09	@	Yuma Cath.				







Alignment 3A West

Region 7-1

Standings #1

Conference 9-1

Rank #8

Overall 12-1

No.	Name	Pos. Yr.	Ht.	Date	Opponent	Result		
4	Reese Sellers	PG, G	So	5'6"	1/22 @	Scott Chr.	W	36-33
10	Rian Martinez	F	So	6'2"	1/26 VS	Parker	W	61-30
11	Armina Piedra	W	So	5'5"	1/29 vs	Kingman	W	62-23
12	Kylie Meerchaum	W, PG	Sr	5'7"	2/01 @	Marcos	W	57-21
13	Hannah Swarthout	W	So	5'8"	2/05 vs	Wickenburg	W	45-30
22	Eva Garcia	PF	Fr	5'10"	2/09 @	T'pah Vall	W	59-18
23	Franky Sandoval	SG	Fr	5'1"	2/12 @	Parker	W	69-64
25	Ximena Poo	PF	Fr		2/19 @	Campo Ver.	W	34-30
30	Rori Martinez	SF, PG	Sr	5'11"	2/23 @	Wickenburg	L	37-49
33	Briyanna Pisano	SG	Fr	5'3"	2/26 vs	T'pah Vall	W	59-15
44	Isabel Torok	PF, F	Sr	5'11"	2/27 @	Kingman	W	66-37
					3/02 @	Pusch	W	49-34
					3/04 @	Ben Frank	W	59-31







ARIZONA INTERSCHOLASTIC ASSOCIATION





Alignment 3A South Central
Region 7-3
Standings #2

Conference 8-5 Rank #12

Overall 9-8

	No.	Name	Pos.	Yr.	Ht.	Date	Opponent	Resi	ılt
	10	Ashlyn Schilling	Р	Jr	5'2"	1/19 vs	Pima	L	25-57
	12	Brooke Lucas	F	Sr	5'11"	1/22 VS	Snowflake	L	34-64
	14	Mia Abalos	G, F	Fr	5'10"	•	San Tan	W	49-20
	20	Noah Santana	G	Sr	5'2"	1/29 VS		W	46-22
	23	Koree Villereal	G	Sr	5'5"		Ft Thomas	L	47-56
	24	Jaidyn Mortensen	G	Fr	5'9"		Thatcher	L	45-64
		•				2/05 @	Coolidge	W	45-30
	25	Alissa Jameson	G	Sr	5'7"	2/09 vs	Florence	W	69-34
	30	Brynzee Hansen	G, F	So	5'8"	2/11 @	Sabino	W	50-44
	33	Lexi Lucas	F	So	6'1"	2/12 vs	Miami	W	61-8
	34	Brianna Camarena	G	So		2/16 @	Pusch	W	50-25
	44	Hannah Fairchild	F	So	5'8"	2/19 @	Thatcher	L	32-57
50	50	Jasmyn Rios	F	So	5'8"	2/20 @	Blue Ridge	L	48-49
	00			00		2/23 VS	Coolidge	W	60-35
						2/24 @	Pima	L	37-62
						2/26 @	Florence	L	36-38



3/02 vs San Tan

3/09 @ Vall Chr.

54-22



Valley Christian *Trojans*



Alignment 3A Metro West

Region 8-0

Standings #1

Conference 15-0

Rank #5

Overall 16-0

No.	Name	Pos.	Yr.	Ht.
1	Sophia Moron	SG	So	
3	Abbey Mello		So	
5	Adeline Bodle	SG	Sr	5'4"
10	Bree Hanzal	SG	Fr	
11	Megan Mello	SF	Sr	5'5"
12	Macy McClain	SG	Sr	5'6"
20	Kendahl Moodie	С	Sr	6'1"
21	Josie Bagley	PG	Sr	5'4"
22	Kirsten Denbleyker	SF	Sr	5'7"
23	Brenna Hungerford	PG	Sr	5'4"
30	Michela Barbanente	SF	So	5'9"
45	Amelia Wolf	С	So	6'0"

Date		Opponent	Resu	ılt
1/19	@	NW Christ	W	45-28
1/26	vs	Bourgade	W	61-20
1/27	vs	Hzon Honor	W	49-48
1/29	@	ALA - Gilbert N.	W	53-22
2/02	@	Eastmark	W	32-26
2/05	vs	AZ Prep	W	30-23
2/06	@	Pusch	W	29-26
2/09	@	Odyssey	W	76-16
2/12	@	Bourgade	W	53-21
2/16	vs	ALA - Gilbert N.	W	42-21
2/19	vs	Eastmark	W	52-17
2/23	@	AZ Prep	W	27-24
2/25	vs	Parker	W	42-33
2/26	vs	Odyssey	W	58-15
3/02	vs	Florence	W	34-32
3/05	@	Gil Christ	W	41-33
3/09	vs	Safford		





Florence Gophers



Alignment 3A South Central

Region 7-3

Standings #3

Conference 10-6

Rank #13

Overall 10-6

No.	Name	Pos.	Yr.	Ht.	Date	Opponent	Res	ult
1	Aubrey Farmer	PG	Fr		1/19 @	T'pah Vall	W	56-18
2	Leticia Crespin		Fr	5'6"	1/21 VS	ALA - Ironwood	W	47-17
3	Jordyn Castaneda hinton	SF	So	5'7"	1/22 VS	Eastmark	W	43-33
10	Araceli Gortariz		Sr	5'2"	1/26 VS	Coolidge	W	42-25
11	Angelica Gortariz	SG	Jr	5'4"	1/27 vs	Gil Christ	L	36-37
12	Liliana Ramos	PG, SG	Sr	5'6"	1/29 @	San Tan	W	60-35
14	Mckayla Carletello	SG	Fr		2/02 @	Pusch	W	52-35
21	Mackenzie Heikes	С	Sr	6'1"	2/05 VS	Thatcher	L	41-45
22	Payton Hynes	SG	Sr		2/09 @	Safford	L	34-69
23	Keylee Scarbrough	PF	Fr		2/12 @	Coolidge	W	36-23
25	Elaina Lunquist				2/16 vs	San Tan	W	53-41
	·	0	0		2/19 VS	Pusch	W	46-27
33	Julianna Paulson	С	Sr		2/23 @	Thatcher	L	36-55
					2/26 vs	Safford	W	38-36
					3/02 @	Vall Chr.	L	32-34
					3/05 @	Winslow	L	18-60
					3/09 @	Thatcher		







Alignment 3A South Central

Region 10-0

Standings #1

Conference 11-2

Rank #4

Overall 14-3

Photo not Provided

No.	Name	Pos.	Yr.	Ht.	Date	Opponent	Res	ult
4	Aubrey Pace	G	Jr	5'4"	1/23 @	Gil Christ	W	50-28
5	Jaiden Davis	G, SG	So	5'7"	1/26 @	Pusch	W	52-22
10	Marleigh Nicholas	SG	Sr	5'10"	1/28 VS		L	42-62
15	Cassidy Wakefield	SF	Sr	5'10"	_	Coolidge	W	52-28
20	Olivia Lunt	PF	Jr	6'0"	O .	Safford	W	64-45
21	Haley Nicholas	PG	So	5'7"		Holbrook Florence	L W	39-62 45-41
23	Mia Carter	G	Sr	5'8"	· ·	Round Vall	W	45-35
25	Chesney Cooke	F	Jr	5'8"	2/12 VS		W	52-18
30	Macey Carter	F	Fr	5'9"	2/16 vs	Coolidge	W	72-35
32	Ashlyn Thompson	PG, PF	So	5'8"	2/19 vs	Safford	W	57-32
42	Mickenzi Drage	С	Sr	5'10"	2/22 @	St. Johns	W	57-48
45	Jade Griffin	С	Fr	6'1"	2/23 VS	Florence	W	55-36
.0		· ·	• •	•	2/26 @	San Tan	W	51-22
					2/27 @	Snowflake	L	45-59
					3/01 @	Pima	W	63-61
					3/05 vs	San Tan	W	58-28



3/09 vs Florence

Recult





Photo not Provided

Alignment 3A East Region 2-8 Standings #5 Conference 3-8 Rank #14 Overall 5-11

Unnonent

Data

Roster Not Available

	Upponent	Kesi	IIL
@	Willcox	W	56-28
vs	Winslow	L	32-77
vs	Holbrook	L	38-61
@	Snowflake	L	21-61
vs	Show Low	L	39-42
@	Payson	W	43-37
vs	North Prep	W	51-18
@	Holbrook	L	41-59
vs	Pima	L	39-51
@	Winslow	L	58-73
vs	Snowflake	L	22-55
vs	Safford	W	49-48
@	Show Low	L	44-58
vs	Payson	W	57-25
vs	St. Johns	L	41-55
vs	Morenci	L	40-48
@	Holbrook		
	vs v	© Willcox vs Winslow vs Holbrook © Snowflake vs Show Low © Payson vs North Prep © Holbrook vs Pima © Winslow vs Snowflake vs Safford © Show Low vs Payson vs Payson vs Holbrook Holbrook	 @ Willcox ws Winslow L vs Holbrook L @ Snowflake L ws Show Low L @ Payson w vs North Prep W @ Holbrook L ws Pima L @ Winslow L vs Snowflake L vs Safford W @ Show Low L vs Payson W vs St. Johns L vs Morenci L









Alignment 3A East
Region 8-2
Standings #2
Conference 10-3
Rank #3
Overall 12-4

No.	Name	Pos.	Yr.	Ht.	Date	Opponent	Res	ult
3	Jineane Cummings	G	Sr	5'4"	1/23 @	St. Johns	L	49-53
10	Raelle Yazzie	G	Fr	5'6"	1/28 @	Snowflake	L	39-50
11	Samathay Billie	G	Jr	5'3"	1/30 VS	Flagstaff	W	54-41
12	Abigayle Nez	G	Jr	5'6"	2/01 @	Blue Ridge	W	61-38
14	Abigail Benally	G, G	Sr	5'2"	2/02 vs	Payson	W	71-26
15	Talynn Spencer	G	Jr	4'11"	2/04 vs	Thatcher	W	62-39
20	Alyssa Yazzie	G	Jr	5'5"	2/05 @	Winslow	W	61-47
22	Mika Joe	G	Sr	5'3"	Č	Show Low	W	43-16
23	Terryana Nez	G	Jr	5'6"		Blue Ridge	W	59-41
24	Makani Tsipai	F	Jr	5'6"		Snowflake	L	40-50
42	Noheah Aberle	F	Fr	5'7"	C	Round Vall	W	52-37
45	Shand Footracer	F	Jr	5'8"		Show Low	W	43-28
50	Matehya Aberle	F	Sr	6'0"	C	Chino Vall	W	53-18
	materija / wene	•	0.			Winslow	W	54-47 26-52
					3/02 vs		L	59-43
					Č	Payson Blue Ridge	W	39-43



Pocult



Bourgade Catholic Golden Eagles





Alignment 3A Metro West
Region 6-2
Standings #2
Conference 11-2
Rank #11
Overall 12-4

No.	Name	Pos.	Yr.	Date	Opponent
2	Frida Cruz		So	1/19 vs	Wickenbu
3	Sabrina Erran		So	1/21 vs	St. John F Catholic
5	Sofia Garcia		Fr	1/26 @	Vall Chr.
10	Hailey Miranda		Jr	1/29 vs	AZ Prep
12	Vivian Hull		Sr	2/02 @	Odyssey
15	Emma Henke		Jr	2/05 VS	ALA - Iron
21	Adriana Hernandez		So	2/06 vs	Veritas
23	Avis Rojas		So	2/09 VS	ALA - Gilb
24	Marissa Quihuis		Jr	2/10 @	Hzon Hon
25	Luisa Ibanez			2/12 vs	Vall Chr.
			Sr	2/16 @	AZ Prep
32	Natalia Ramirez		Sr	2/17 vs	T'pah Vall
33	Alice Gallegos		Fr	2/19 VS	Odyssey
45	Krystina Rabadi		So	2/23 @	ALA - Iron
				2/26 @	ALA - Gilb

Date Upponent		Upponent	Ke	sult
1/19	vs	Wickenburg	W	45-35
1/21	vs	St. John Paul II Catholic	L	36-42
1/26	@	Vall Chr.	L	20-61
1/29	vs	AZ Prep	W	34-26
2/02	@	Odyssey	W	47-38
2/05	vs	ALA - Ironwood	W	49-24
2/06	vs	Veritas	W	57-8
2/09	vs	ALA - Gilbert N.	W	51-32
2/10	@	Hzon Honor	L	41-60
2/12	vs	Vall Chr.	L	21-53
2/16	@	AZ Prep	W	52-42
2/17	vs	T'pah Vall	W	39-22
2/19	vs	Odyssey	W	67-26
2/23	@	ALA - Ironwood	W	51-41
2/26	@	ALA - Gilbert N.	W	43-25
3/02	vs	Eastmark	W	46-42
3/09	@	Winslow		









Alignment 3A East
Region 6-4
Standings #3
Conference 11-5
Rank #6
Overall 11-5

	No.	Name	Pos.	Yr.
	10	Kristin Wagner	G	Sr
	12	Jaylynn Edgewater	G	Sr
	14	Jaci Gonnie	G	Fr
	20	Shaelene Singer	G	So
	22	Anysa Tso	G	So
	24	Kylie Begay	G	Jr
	30	Oniah Barton-Paddock	G	Sr
	32	Tiuriah Tsosie	G	So
	40	Jayleigh Meyrs	F	Jr
	50	Sierra Singer	F	Sr

Date	Opponent	Resi	ult
1/19 vs	s Page	L	41-52
1/21 @	Chino Vall	W	83-26
1/22 V	s Coolidge	W	69-25
1/29 @) Blue Ridge	W	77-32
2/02 vs	s Show Low	W	67-47
2/05 vs	s Holbrook	L	47-61
2/09 @	Snowflake	L	41-58
2/12 V	s Payson	W	79-29
2/13 @) Gil Christ	W	61-52
2/16 vs	s Blue Ridge	W	73-58
2/19 @	Show Low	W	45-31
2/26 V	s Snowflake	L	43-67
2/27 @	Payson	W	75-47
3/01 @) Holbrook	L	47-54
3/04 @	Camp Verde	W	76-33
3/05 vs	s Florence	W	60-18
3/09 V	Bourgade		







Alignment 3A Metro East

Region 7-1

Standings #2

Conference 9-2

Rank #10

Overall 10-3

Photo not Provided

No.	Name	Pos.	Yr.	Ht.	Date	Opponent	Res	ult
1	Natasha George	G, PG	Sr	5'3"	2/02 @	Ben Frank	W	54-19
5	Kera Smith		So		2/05 VS	Gil Christ	L	27-36
10	Jayden Meeks	G	Jr	5'4"	2/06 vs	Show Low	L	21-51
11	Jessi Swift	G	Sr	5'4"	2/09 @	ALA - Ironwood	W	49-31
12	Victoria Hosay	G	Sr	5'6"	2/12 vs	ALA - Gilbert N.	W	65-31
15	Allison Hudgings	F	Sr	5'10"	2/16 @	Eastmark	W	58-45
20	Kaydance Tober	С	So	5'11"	2/17 @	Ft Thomas	L	32-52
24	Georgie Jones	G, SF	Sr	5'6"	2/19 vs	Ben Frank	W	45-27
25	Arianna Gonnie		So		2/23 @	Gil Christ	W	45-37
30	Keiana Anderson	G	So	5'5"	2/26 vs	ALA - Ironwood	W	65-35
40	Cedar Crowe	F	Jr	5'7"	2/27 VS	Eastmark	W	48-39
42	Phinis Fall	F	Sr	5'8"	3/01 @	ALA - Gilbert N.	W	52-17
					3/02 @	Miami	W	56-18



3/09 @ Show Low





Alignment 3A East

Region 4-6

Standings #4

Conference 7-6

Rank #7

Overall 10-9

No.	Name	Pos.	Yr.	Ht.	Date	Opponent	Res	ult
5	Alex Swanson		So	5'4"	1/19 vs	St. Johns	L	28-32
10	Laura Ellsworth		Sr	5'4"	1/22 VS	St. David	W	46-31
12	Kyra Brogan		Jr	5'9"	1/23 @		W	44-17
13	MiKenzie Kulish		Fr	5'2"		Snowflake	L	37-56
			11	32		Morenci Winslow	W L	51-32 47-67
14	Tyann Wallantine							
20	Amberlynn Lindsey		Fr	5'6"		Round Vall	L	38-40
21	Grace Moore		Fr	5'9"		Blue Ridge	W	42-39
00			1		2/06 @		W	51-21
22	Nicole Roten		Jr	5'5"	2/09 VS	Holbrook	L	16-43
23	Hanna Buchholz		So	5'5"	2/11 @	Snowflake	L	35-44
24	Addison Kotterman		So	5'6"	2/13 @	St. Johns	L	36-38
25	Gracie Kerr		So	5'7"	2/16 @	Payson	W	64-43
23	Gracie Reif		30		2/19 VS	Winslow	L	31-45
30	Kinzee Brogan		Fr	5'9"	2/20 vs	Eastmark	W	47-15
40	Sadee Hall		So	5'9"	2/23 vs	Blue Ridge	W	58-44
					2/24 @	Round Vall	W	32-29
					2/26 @	Holbrook	L	28-43
					3/02 VS	Payson	W	57-26
					3/09 vs	Globe		







Alignment 3A South

Region 4-0

Standings #1

Conference 5-1

Rank #15

Overall 6-6

No.	Name	Pos.	Yr.	Ht.	Date Opponent	Result
3	Kadie Healy	W	Jr	5'10"	1/26 @ Santa Rita	W 52-14
4	Samantha Valentine	G	Jr	5'5"	1/29 vs Salpointe	L 33-74
5	Laney Shepherd	W	Sr	5'7"	2/05 vs Palo Verde	W 50-38
15	Aaliyah Linn	G, F	So	5'11"	2/09 @ Empire	W 58-47
23	Hailee French	W	Jr	5'4"	2/11 vs Safford	L 44-50
24	Emma Wall	G, F	Jr	5'11"	2/12 vs Cienega	L 34-61
32	Riley Shepherd	C, F	Sr	6'0"	2/18 vs Pusch	W 52-27
34	Amelie Buffill	G	So	5'5"	2/19 @ Sahuaro	L 19-62
44	Reyna Bullock	F	Jr	5'6"	2/23 @ Palo Verde	W 60-39
					2/26 vs Empire	W 62-33
					3/02 @ Rincon/Uni	L 51-63
					3/03 @ Sunnyside	L 56-72
					3/09 @ Snowflake	









Alignment 3A East
Region 10-0
Standings #1
Conference 13-1
Rank #2
Overall 15-1

No.	Name	Pos.	Yr.	Ht.
1	Hannah Nichols	PG, SG	Sr	
2	Emily Davis	SF, PF	Jr	5'9"
3	Trysten Hancock	PG, SG	Sr	
4	Kadee Penrod	PG	So	5'2"
5	Azure Green	PF	So	5'10"
10	Kimberlee Eich	SG	Jr	5'7"
11	Marynda Caldwell	С	Sr	
12	Austin Stratton	SG, PG	Jr	
20	Kaelynn Hipps	SG, SF	Jr	5'3"
21	Kamri Ballard	PG, SG	Jr	5'8"
22	Macee Lesueur	SF	Jr	5'8"
25	Brooklyn Greer	SG	Jr	5'5"

Date		Opponent	Resi	ult
1/19	vs	Chino Vall	W	62-15
1/21	VS	Round Vall	W	61-35
1/22	@	Safford	W	64-34
1/27	@	Show Low	W	56-37
1/28	vs	Holbrook	W	50-39
2/02	vs	Blue Ridge	W	61-21
2/04	@	Payson	W	67-32
2/09	VS	Winslow	W	58-41
2/11	vs	Show Low	W	44-35
2/13	@	Page	L	21-40
2/16	@	Holbrook	W	50-40
2/19	@	Blue Ridge	W	55-22
2/23	VS	Payson	W	65-18
2/26	@	Winslow	W	67-43
2/27	vs	Thatcher	W	59-45
3/02	@	St. Johns	W	49-39
3/09	vs	Sabino		





CAN YOU ANSWER THESE QUESTIONS QUICKLY, WITH CONFIDENCE?

nade the form update and when? Is he is on both rosters? Were they inform ? Which forms are missing signatures? How many physicals expire this wee ade check? Do we have the attendance record? Who has discipline receive iin the data? Did she follow return-to-play protocol? Who has diabetes? Do ment? Does anyone still have equipment? Who needs contacts? When ad tion kept private? Is she certified to drive the van? Did he pass the physical year? How quickly can we update our social media policy? How much are ergies? Can she travel without medication? Are they calling sports? How er surance company? Do we have the COVID-19 screening records? Can we ic the list to the sheriff? Who was on the damaged bus? Did the coach have a ning a lawsuit? Can we provide the paper trail to legal? Can we review the o with our Athletic Trainer? Is the father authorized for pickup? Who has phy ware of every AED location? Did we deactivate the key fob? Did he sign hi ract? Did we know he had a pacemaker? How much the family pay? Do we for the field trip? Did they read the policy in their native language? Are co res? Which coaches completed all certifications? Who is taking attendance er? Can we alert parents regarding weather? Who tacts? Does coach know he is on suicide watch? Ca dei ? Did she sign the fitness center waiver? \mathbb{W}_{l}^{\prime} rs? Are signatures time-stamped? Can we $\sqrt{ }$ 01 **COMPLIANCE & COMMUNICATION.**

FORMS & PHYSICALS.
HEALTH & SAFETY.





THE BEST SERVICE AND SUPPORT IN THE BUSINESS.

You have options. Choose FinalForms to partner with a team of educators and experts that care.





THE PERFECT POST-GAME MEAL! OPEN FOR DINE-IN, CARRYOUT & DELIVERY



MENTION THIS EMAIL AND RECEIVE 15% OFF

I per check. Not valid on Meal Deals. Cannot be combined with any other offer. Not valid towards alcohol, gift cards, tax or gratuity. Some restrictions apply. See store for details.

Experience the Pizza that Make the Brooklyn Bridge Famous!

Visit www.GRIMALDISPIZZERIA.com to find the nearest location.

2021 Girls Basketball 2A Conference Play-In



Play In March 5

Play In March 5

G1: 3/5, 6:30pm St. John Paul II Catho...

#24 Tombstone 33

#9 St. John Paul II 68

G5: 3/5, 7pm Scottsdale Christian Ac...

Rancho Solano Prep #22

Scottsdale Christian #11

G2: 3/5, 7pm Scottsdale Preparatory ...
#17 Kingman Academy 29
#16 Scottsdale Prep 37

G6: 3/5, 4pm Phoenix Country Day Sc...

Gilbert Classical #20
Phoenix Country Day #13

G3: 3/5, 5pm Glendale Preparatory A...
#18 Chandler Prep 12
#15 Glendale Prep 67

G7: 3/5, 5pm Arete Preparatory Acad...

35 Desert Heights Prep Acader#19

54 Arete Prep#14

G4: 3/5, 5pm Morenci Jr./Sr. HS
#21 Trivium Prep 24
#12 Morenci Jr./Sr. 55

G8: 3/5, 5pm Horizon Honors HS

O Northland Prep #23

1 Horizon Honors #10

Forfeit

2021 AIA Girls Basketball 2A State Championship

Quarterfinals

March 13

Semifinals

March 19

Round 1

March 10



Final

March 20

G1: 3/10, 5pm Pima HS #16 Scottsdale Prep #1 Pima G9: 3/13, 7pm @ High Seed G2: 3/10, 7pm Phoenix Christian Jr./Sr.. #9 St. John Paul II #8 Phoenix Christian G13: 3/19, 5pm TBD G3: 3/10, 7pm Round Valley HS #12 Morenci Jr./Sr. #5 Round Valley G10: 3/13, 7pm @ High Seed G4: 3/10, 7pm St. Johns HS #13 Phoenix Country Day #4 St. Johns G15: 3/20, 5pm St. John Paul II Cathol.. The bottom team in the matchup is the home team. G5: 3/10, 7pm Sedona Red Rock Dates, times and locations subject to change. #14 Arete Prep #3 Sedona Red Rock G11: 3/13, 7pm @ High Seed G6: 3/10, 5pm Benson HS #11 Scottsdale Christian #6 Benson G14: 3/19, 5pm TBD G7: 3/10, 7pm Valley Lutheran HS #10 Horizon Honors #7 Valley Lutheran G12: 3/13, 7pm @ High Seed G8: 3/10, 7pm Arizona Lutheran Acad... #15 Glendale Prep #2 Arizona Lutheran

ROAD LITTERED WITH TALENT IN 2A STATE BRACKET

by Jose Garcia, AZPreps365

Lord of the Rings has a good ring to it for a coach with a championship pedigree.

But Arizona Lutheran Academy basketball coach Benjy Wells, a fan of the Lord of the Rings volumes, isn't looking ahead. The English teacher may be new to the Arizona girls basketball scene, but Wells is keenly aware that the journey to a 2A Conference title this year will be bumpy.

Wells' undefeated Coyotes, the No. 2 seed, isn't the only team in the hunt to raise the 2A trophy at the end. Last year's 2A titlist, Thatcher, is now competing for the 3A crown as the 4th seed.

But before earning its 3A berth, Thatcher had to sweat out a two-point victory over another 2A favorite, Pima, in their final regular season game. Its lone loss of the year, however, didn't keep Pima, a quarterfinalist last year, from being awarded the top seed in this year's 2A tourney.

Undefeated Sedona Red Rock and Round Valley as well as the rest of the competitive field also figure to have a say in who ultimately winds up as 2A champ. The last time Arizona Lutheran cut the nets was 30 years ago.

Wells is a Nebraska native, where he coached for 11 years, who was ready for a change. Through his contacts at an Arizona Lutheran sister school, the coach was informed about the opening at the Phoenix school, where he made a good first impression.

He guided his team to a 17-0 mark and 2A West Region title with only two seniors on the team. But those two upperclassmen, Olivia Meyer and Paige Martin, aren't too shabby.

They are the captains of an unselfish team with depth. "They both lead by example and vocally," Wells said. "They are high character kids who represent who we want to be as a team and program on and off the court."

Meyer and Martin are also best friends as well as students of the game. Paige, a guard, has a good sense of when to shoot or penetrate, Wells said.

Meyer understands the game as well as any kid Wells has coached. That's not surprising since the 5-9 forward is the daughter of Arizona Lutheran's well-respected boy's coach Doug Meyer.

But the Coyotes have more than just two weapons. The team's starters have each scored in double figures at some point this season.

Starters Rachel Stahmann, a 6-1 junior forward, and Elise Bayer, a 5-11 junior forward, are each contributing seven boards or more per game as well as sophomore bench player Eleana Massadeh. Having depth has allowed the Coyotes to play more in transition this year and keep up with the demands of Wells' man-to-man defense.

"It does start on the defensive end," he said. "It's a big focus, and every last person has bought in to playing good defense, great defense at times. The team concept and being connected and being in the right spot and committed to that, they've taken a lot of pride in that."

Arizona Lutheran's opponents are averaging only about 22 points per game.

The first postseason test for the Coyotes arrives on March 10 against a team it hasn't seen this season, 15thseed Glendale Prep, in a first round home game. But Arizona Lutheran is prepared for the first potential roadblock.

"The character and leadership of this group is very strong," Wells said. "Our seniors set a great example for what they do and how they represent our program, their families, and ultimately their Lord both on and off the floor. Our juniors and sophomores show great leadership qualities and hold themselves to high standards as well, and we've been really united in displaying those qualities this season as individuals and collectively."



Paige Marten (left) and Olivia Meyer are the only seniors for an Arizona Lutheran Academy team seeded No. 2 at state. (Photo courtesy of Anna Bebee)



Arizona Lutheran is 17-0 and seeking its first state title since 1991. (Photo courtesy of Anna Bebee)

Notes

Sedona Red Rock: The Scorpions couldn't win the big games last year, but that's not the case for 12-0 Red Rock this season. Defense and balanced scoring are what you get with the Sedona program with only one senior, Lesly Suarez. "We are sort of quiet up here in Sedona," coach Kirk Westervelt said. "I'm a blue collar, lunch pail coach. If you can't share you aren't going to play for us." Two years ago, the team was losing some games by 40 points. But things started to change when Westervelt took over last year. He took a page out of Hall of Famer Nolan Richardson's 40 minutes of hell game plan at Arkansas when it comes to playing defense. "I loved watching Nolan. He was unselfish and always played trapping defense. We've got two hours of practice every day, but it's running and trapping every day." Westervelt's roster is also filled with 4.0 students, including his daughter Helen, a sophomore guard who's been starting since last year. … Pima: The Roughriders are also young and getting contributions from a lot of players. Sophomore Ashlynn Chlarson averages 9.3 rebounds per game and is one of four players with double figures in points every night. Junior Saydee Allred is the scoring leader with 13.6 per game. Pima played in probably the toughest 2A Region, the East, this season. … Round Valley finished second in the 2A East. The team returned four seniors and a new coach, Cheryl Tysseling. … St. Johns is 11-6 but lost a couple of its games to 3A teams. It wound up with the 4th seed in the 2A tournament. … Emily Darwin is averaging 17 points and 8.9 rebounds per game for 13-1 Benson.





Coach Kirk Westervelt and his daughter Helen helped Sedona Red Rock turn into a contender. (Chris Stanley photos/MaxPreps)



Scottsdale Prep *Spartans*



Alignment 2A Central

Region 5-7

Standings #4

Conference 8-8

Rank #16

Overall 9-8

No.	Name	Pos.	Yr. Ht.
2	Abigail Benham	SG, SF	Jr 5'3"
3	Kathryn Neumann		Sr
4	Samantha Ferro		Fr
5	Shreya Akula		Jr
11	Helen Zhang		Jr
13	Orchide Nguyen		So
20	Reese Mankins		Fr
21	Abigail Mills		Fr
22	Claire Kurtz		Sr
24	Sarah Hurley		Fr
25	Isabella Munoz		Fr

Date		Opponent	Resu	ılt
1/19	vs	Red Rock	L	29-70
1/21	@	Lincoln Pr	W	40-35
1/22	@	Trivium	W	33-22
1/26	@	N. Pt Prep	W	63-32
1/29	@	Desert Heights Prep Academy	W	40-24
2/02	vs	Gdale Prep	L	24-60
2/05	vs	North Prep	W	42-21
2/08	VS	Gil Class	W	30-18
2/09	@	Vall Luth.	L	25-55
2/12	@	Red Rock	L	24-68
2/16	vs	Desert Heights Prep Academy	L	31-32
2/19	vs	N. Pt Prep	W	37-17
2/20	@	Veritas	W	53-37
2/23	@	North Prep	W	43-32
2/26	@	Gdale Prep	L	23-46
2/27	@	Scott Chr.	L	23-25
3/02	vs	Vall Luth.	L	28-51
3/05	vs	King Acad.	W	37-29
3/10	@	Pima		









Alignment 2A East
Region 8-0
Standings #1
Conference 10-0
Rank #1
Overall 16-1

No.	Name	Pos.	Yr.	Ht.	Date	Opponent	Res	ult
5	Jayci Mcclain	G	So		1/19 @	Safford	W	57-25
10	Aubrie Sherwood	G	Jr		1/22 VS	Benson	W	62-42
11	11 Ashlie Sherwood	G	Jr		1/28 @	Thatcher	W	62-42
12	Nevaeh Grant		Sr	5'5"	1/29 @	St. David	W	68-46
13	Kyli Mattice		Fr		2/02 @		W	85-10
14	Braylyn G		Fr		2/05 vs	Morenci	W	65-35
					2/06 @	Ft Thomas	W	69-53
15	Madison Gann		Fr		2/09 VS	Round Vall	W	57-34
20	Maya Mattice	G	Jr		2/10 VS	St. Johns	W	56-37
21	Samantha Piippo	Р	Jr		2/12 @	St. Johns	W	48-40
22	Saydee Allred	G	Jr		2/13 @	Blue Ridge	W	51-39
24	Ashlynn Chlarson	С	So		2/19 vs	Miami	W	72-26
25	Ella Wiltbank		Fr		2/20 @	Scott Chr.	W	63-42
20	Lifa Willballk		• • •		2/23 @	Morenci	W	70-19
					2/24 VS	Safford	W	62-37
					2/26 @	Round Vall	W	58-37
					3/01 vs	Thatcher	L	61-63
					3/10 vs	Scott Prep		







Alignment 2A West

Region 6-2

Standings #2

Conference 8-2

Rank #9

Overall 10-3

No.	Name	Pos.	Yr.	Date	Opponent	Res	ult
2	Diana Valencia		Fr	1/21 @	Bourgade	W	42-36
3	Mia Solorsano		Jr	1/22 VS	Arete Prep	W	47-31
4	Steffy Cervantes		So	1/26 @	Heritage	W	68-8
11	Maritza Valencia		So	2/13 VS	Trivium	W	65-20
12	Shariffa Piamonte		Fr	2/15 @	Gil Class	W	58-25
20	Alondra Salazar		So	2/16 VS	AZ Luth.	L	35-45
22	Keyla Cervantes		Jr	2/18 @	King Acad.	W	44-43
30	Isabella Fernandez		So	2/22 @	AZ Luth.	L	36-63
44	Jacquelin Esparza		Jr	2/23 @	Trivium	W	53-23
				2/24 @	T'pah Vall	W	33-21
				2/26 @	ND Prep	L	49-75
				3/01 vs	Heritage	W	64-21
				3/02 vs	King Acad.	W	74-22
				3/05 vs	Tombstone	W	68-33
				3/10 @	Phx Christ		





Phoenix Christian Cougars





Alignment 2A Metro
Region 4-1
Standings #2
Conference 7-2
Rank #8
Overall 10-3

No.	Name	Pos.	Yr.	Ht.	Date	Opponent	Resi	ult
3	Honestye Russell	G	So	5'4"	1/21 @	AZ Luth.	L	31-37
10	Enrietta Kamara	PG, SG	Jr	5'1"	1/26 @	Hzon Honor	W	60-56
12	Evelyn Ramirez	PG, G	So	5'1"	1/28 vs	Lead Edge	L	46-59
13	Malia Towne	F, PF	Jr	5'10"	1/29 vs	Arete Prep	W	46-34
21	Aurora Grimwade	SG, PG	So	5'5"	2/08 @	Anth. Prep	W	41-33
22	Ainsley Ebert	PF, W	Sr	5'11"	2/09 VS	Phoenix CD	W	44-31
23	Brooklynne Blake	P, PF	So	5'5"	2/12 @	Scott Chr.	L	39-44
24	Azzy Carrillo	W	So	5'5"	2/15 @	Des. Chris	W	45-34
32	Nancy Felix	SG, W	So	5'6"	2/16 vs	North Valley Christian Acad	1 _W	64-14
					2/19 @	Santa Cruz	W	67-4
					2/23 vs	NFL Yet	W	53-8
					3/01 vs	Trivium	W	56-13
					3/02 VS	Veritas	W	53-40
					3/10 vs	St. John Paul II Catholic		







Alignment 2A East

Region 2-6

Standings #4

Conference 4-6

Rank #12

Overall 6-7

No.	Name	Pos.	Yr.	Ht.	Date	Opponent	Res	ult
1	Elicia Esquivel	G	Sr	5'4"	1/23 @	Phoenix CD	W	54-39
2	Jadah Cortez	С	Sr	5'8"	1/27 VS	Round Vall	L	40-61
3	Keirah Chee	С	So	5'7"	1/29 @	St. Johns	L	50-75
4	Elena Leonard	G	Fr	5'5"	1/30 @	Show Low	L	32-51
5	Thalia Martinez	G	Jr	5'4"	2/04 vs	Willcox	W	45-17
10	Julianna Aguilar	F	Jr	5'9"	2/05 @	Pima	L	35-65
11	Amaya Sanchez	С	Sr	5'7"	2/09 @	Miami	W	58-22
12	Hannah Silvester	G	So	5'5"	2/12 @	Round Vall	L	44-52
13	Mia Ontiveros	G	So	5'5"	2/18 @	St. David	W	54-46
14	Devonee Medina	F	Jr	5'6"	2/23 vs	Pima	L	19-70
20	Delicia Roybal	G	Jr	5'5"	2/25 VS	Miami	W	65-27
23	Zenayah Cortez	С	Jr	5'9"	3/01 VS	St. Johns	L	47-50
24	Destanee Marquez	F	Sr	5'6"	3/02 @	Blue Ridge	W	48-40
					3/05 VS	Trivium	W	55-24
					3/10 @	Round Vall		







Photo not Provided

Alignment 2A East **Region** 6-2

Standings #2

Conference 6-2

Rank #5

Overall 9-6

No.	Name	Pos.	Yr.	Date	Opponent	Res	ult
1	Keyala Bevell		Sr	1/21 @	Snowflake	L	35-61
2	Kyrie Walker		Jr	1/27 @	Morenci	W	61-40
3	Belle Walker		Sr	1/30 vs	Mogollon	W	55-28
4	Emily Muth		Jr	2/02 V	s St. Johns	W	28-25
5	Macie Soderquist		So	2/03 @	Show Low	W	40-38
11	Karli Haws		Sr	2/09 @	Pima	L	34-57
12	Mary Kate Hunt		So	2/11 @	Thatcher	L	35-45
20	Shiloh McCall		Jr	2/12 vs	Morenci	W	52-44
22	Ada Mortensen		Sr	2/16 @	Miami	W	87-26
23	Kayla Logan		So	2/17 vs	s Holbrook	L	37-52
24	Emma Young		Jr	2/19 @	St. Johns	W	45-43
30	Ryli Haws		Jr	2/20 @	Payson	W	56-39
				2/24 vs	Show Low	L	29-32
				2/26 VS	s Pima	L	37-58
				2/27 vs	s Miami	W	80-9
				3/10 v s	Morenci		





Phoenix Country Day Eagles





Alignment 2A Metro
Region 3-2
Standings #3
Conference 6-5
Rank #13

Overall 8-5

No.	Name	Pos.	Yr.	Date	Opponent	Resi	ılt
3	EESHA NARWANI	G	Sr	1/23 vs	Morenci	L	39-54
4	KIMI CAHOON	G	Fr	1/29 VS	Hzon Honor	L	48-49
5	MANYA MADALA	F	Fr	2/03 vs	King Acad.	W	42-41
13	ELLA BRENES	F	So	2/06 @	Scott Chr.	W	43-39
15	SOPHIA CRISALLII	F		2/09 @	Phx Christ	L	31-44
23	NARA KAIBARA	G	So	2/12 VS	Veritas	W	54-23
				2/13 VS	Camp Verde	W	56-18
				2/16 vs	NFL Yet	W	62-15
				2/23 VS	Santa Cruz	W	50-9
				2/24 vs	Gdale Prep	W	60-49
				2/26 VS	Cicero Prep	W	51-26
				3/01 VS	Vall Luth.	L	22-64
				3/02 vs	Scott Chr.	L	30-40
				3/05 VS	Gil Class	W	47-29
				3/10 @	St. Johns		







Alignment 2A East

Region 4-4

Standings #3

Conference 4-4

Rank #4

Overall 11-6

Photo not Provided

No.	Name	Pos.	Yr.	Ht.	Date	Opponent	Resi	ult
10	Brooke Smith		Jr	5'4"	1/19 @	Show Low	W	32-28
11	Kinley Crosby	PG	Jr	5'4"	1/22 VS	Joe City	W	46-32
12	Liberty Raban		Sr	5'4"	1/23 VS	Holbrook	W	53-49
13	Audrey Patterson		So	5'6"	1/29 VS	Morenci	W	75-50
20	Aubrie Wilson		Fr	5'7"	_	Round Vall	L	25-28
21	JoAnn Wahl	G	Sr	5'7"	2/05 vs		W	71-17
22	Hannah Burt		So	5'6"	_	Mogollon	W	47-36
23	Mariso Begay		Sr	5'6"	2/10 @ 2/12 vs		L	37-56 40-48
24	Lizzie Farmer		Jr	5'7"		Show Low	W	38-36
				5'9"		Round Vall	L	43-45
32	Hope Burt		Jr			Duncan	W	59-27
33	Olivia Wiltbank		So	5'9"		Thatcher	L	48-57
40	Karli Wengert		So	5'9"	2/23 @	Miami	W	53-21
43	Ashtyn Crosby		Jr	5'6"	2/27 @	Blue Ridge	W	55-41
					3/01 @	Morenci	W	50-47
					3/02 vs	Snowflake	L	39-49



3/10 vs Phoenix CD





WWW.AZPREPS365.COM



Alignment 2A Valley Region 3-1 Standings #2 Conference 8-3 **Rank** #14 Overall 10-5

	No.	Name	Pos.	Yr.	Ht.		
	2	Hanna Tollen	F	So	5'7"		
	3	Charis Vaughn	G	Fr	5'4"		
	5	Rachel Garver	G	So	5'6"		
	10	Sara Tollen	SF, SG	Sr	5'7"		
	11	Addison Bell	F	So	5'10"		
	12	Claire Njaguna	G	So	5'6"		
	13	Mariah Dominguez	PG	Jr	5'5"		
	15	Alissa Kassebaum	SF	Jr	5'8"		
	21	Riley Emery	F	Fr	5'10"		
	23	Grace Howell	G	Fr	5'4"		

Date		Opponent	Result		
1/20	@	Lead Edge	L	41-53	
1/22	@	St. John Paul II Catholic	L	31-47	
1/26	vs	Santa Cruz	W	74-5	
1/27	vs	Gil Class	W	51-9	
1/29	@	Phx Christ	L	34-46	
2/04	vs	Anth. Prep	L	42-46	
2/05	vs	Chand Prep	W	39-20	
2/09	@	Gil Class	W	62-27	
2/10	vs	Des. Chris	W	51-40	
2/12	vs	Rancho	W	42-17	
2/17	vs	Heritage	W	58-7	
2/18	@	Trivium	W	41-14	
2/23	@	Hzon Honor	L	19-52	
2/24	vs	Lincoln Pr	W	55-27	
3/02	@	Chand Prep	W	57-29	
3/05	vs	Desert Heights Prep Academy	W	54-35	
3/10	@	Red Rock			







Alignment 2A Central

Region 9-0

Standings #1

Conference 9-0

Rank #3

Overall 12-0

No.	Name Pos. Yr.		Yr.	Ht.	Date		Opponent	Resu	ılt
	Izzy Griffin	G, F	Fr	5'8"	1/19	@	Scott Prep	W	70-29
	Maddie Stevenson		Fr	5'9"	2/02	@	North Prep	W	92-14
1	Annabelle Cook	PG, G	So	5'3"	2/04	@	Cicero Prep	W	79-21
3	Skyla Bird	PG, G	Fr	5'4"	2/10	@	Chino Vall	W	52-25
5	Helen Westervelt	PG, SF	So	5'11"	2/12	vs	Scott Prep	W	68-24
10	Hannah Lanchbery	SG, G	Jr	5'7"	2/13	vs	N. Pt Prep	W	92-14
11	Nyah Valdez	SG, G	Jr	5'7"	2/16	@	Gdale Prep	W	54-43
15	Stephanie Medel	PF, C	Jr	5'11"	2/17	vs	Desert Heights Prep Academy	W	61-26
21	Leah Pedersen	SG, G	So	5'7"	2/19	@	Desert Heights Prep Academy	W	57-23
30	Rachel Roderick	C, PF	Fr	6'2"	2/20	vs	Camp Verde	W	55-38
40	Mayra Parra-Landaverde	PG, G	So		2/23	VS	Vall Luth.	W	47-32
44	Lesly Suarez	F	Sr	5'7"	2/24	@	Vall Luth.	W	45-25
55	Annalee Dearden	G	So	5'7"	3/10	vs	Arete Prep		







WWW.AZPREPS365.COM

Alignment 2A Metro

Region 5-0

Standings #1

Conference 8-3

Rank #11

Overall 9-5

Photo not Provided

No.	Name	Pos.	Yr.	Ht.	Date	Opponent	Res	ult
3	Bree Tobin	SF	Fr	5'5"	1/19 @	Gdale Prep	W	40-39
4	Brooke Hancock	PF	Jr	5'10"	1/21 @	Santa Cruz	W	71-16
10	Julia Claus	SF	Fr	5'6"	1/22 vs	Yuma Cath.	L	33-36
11	Allyson Lund	SG, SF	Jr	5'10"	1/26 @	Chand Prep	W	42-20
21	Baylee Tobin	SG, SF	Jr	5'10"	2/03 @	Gil Christ	L	16-33
22	Savannah Cardona	SG, PG	Jr	5'5"	2/06 VS	Phoenix CD	L	39-43
25	Ashlyn Fink	SF	Fr	5'2"	2/10 @	AZ Luth.	L	33-39
30	Izzy Thiessen	PF	Fr	5'7"	2/12 vs	Phx Christ	W	44-39
32	Ana Faustinos	PG, SG	So	5'4"	2/15 VS	NW Christ	W	50-27
35	Kathryn Dick	SF	Sr	5'9"	2/18 vs	NFL Yet	W	64-10
44	Lily Richardson	SG, PG	Jr	5'5"	2/20 VS	Pima	L	42-63
					2/24 VS	Veritas	W	59-19
					2/27 vs	Scott Prep	W	25-23
					3/02 @	Phoenix CD	W	40-30
					3/05 vs	Rancho	W	47-30
					3/10 @	Benson		



The AIA requests that you model good sportsmanship by refraining from derogatory cheers, chants, or behavior toward students, coaches, officials, or other spectators. Speak out if you see inappropriate behavior by immediately notifying event management staff. Together, we can provide a safe and respectful environment for all.





Alignment 2A South

Region 5-0

Standings #1

Conference 5-1

Rank #6

Overall 13-1

No.	Name	Pos.	Yr.	Ht.	Date	Opponent	Res	ult
1	Seneca Wilson	SF, G	Sr	5'7"	1/22 @	Pima	L	42-62
2	Kayla Sherman	SG	Sr	5'7"	1/26 VS	Des. Chris	W	53-23
3	Siarra Wilson	SF	So	5'6"	1/27 @	Santa Rita	W	65-5
5	Celina Wilharm	PG	So	5'6"	1/29 @	Willcox	W	53-18
10	Jennifer Barker	SF	Sr	5'7"	2/03 vs	St. David	W	49-36
11	Ellie Palmer	PG	So	5'3"	2/05 @	Sahuarita	W	61-31
12	Ally Jennings	PF	So	5'11"	2/08 @	Patagonia	W	59-10
14	Emily Darwin	PG, PF	Sr	5'10"	2/09 vs	Tombstone	W	66-21
21	Allison Hackett	Р	Sr	5'9"	2/12 VS	Willcox	W	53-8
22	Chloe Martin	G	Jr	5'6"	2/16 @	Tombstone	W	60-12
23	Shaylin Taylor	G, PF	Jr	5'11"	2/19 @	Des. Chris	W	60-42
24	Tatum Benson	SF, G	So	5'6"	2/23 VS	Buena	W	58-45
42	Jessica Barker	SG	So	5'5"	2/25 @	St. David	W	49-46
					3/02 @	Sahuarita	W	56-28
					3/10 vs	Scott Chr.		







Alignment 2A Valley

Region 5-0

Standings #1

Conference 6-2

Rank #10

Overall 8-4

No.	Name	Pos.	Yr. Ht.		Date	Opponent	Res	ult
	Jadyn Dykstra		Sr		1/20 @	ALA - Gilbert N.	W	58-13
3	Keira Bertagna		Fr		1/26 VS	Phx Christ	L	56-60
4	Sofia Gagnier	SG	So		1/27 @	Vall Chr.	L	48-49
5	Kendall Santacruz	PG	Jr	5'8"	1/29 @	Phoenix CD	W	49-48
10	Brittany Raymond		So		2/02 vs	AZ Luth.	L	36-43
10	Brittany Raymond	PF	So	5'11"	2/09 VS	Rancho	W	46-13
15	Piper Corey		Sr		2/10 VS	Bourgade	W	60-41
22	Kayden Cosgrove		So		2/12 @	Gil Class	W	55-33
23	Mackenzie Anderson		Sr		2/16 @	Chand Prep	W	36-24
42	Jessica Leake		Jr		2/19 vs	Sequoia Pathway	W	71-7
44	Reese Bennett		Jr		2/23 VS	Arete Prep	W	52-19
50	Tabitha Aljets		Jr		3/02 @	Lead Edge	L	45-66
					3/05 vs	North Prep	W	1-0
					3/10 @	Vall Luth.		







Alignment 2A Central

Region 10-2

Standings #2

Conference 12-2

Rank #7

Overall 15-2

No.	Name Pos. Yr.		Yr.	Date	Opponent	Resu	ılt
0	Grace Rohloff		Jr	1/22 vs	Desert Heights Prep Academy	W	57-12
1	Brianna Measel		Jr	1/23 @	Anth. Prep	W	55-26
3	Naomi Hernandez		Sr	1/26 @	Gdale Prep	W	59-44
4	Emily Deignan		So	2/08 @	North Prep	W	66-21
5	Lucy Starkle		Fr	2/09 vs	Scott Prep	W	55-25
	•			2/11 @	N. Pt Prep	W	68-17
10	Bianca Sanabria		Sr	2/13 @	Desert Heights Prep Academy	W	59-28
15	Flora Mina Butler		Fr	2/16 VS	North Prep	W	76-9
21	Maddie Brooks		So	2/18 @	Tempe Prep	W	64-2
23	Cheyenne Rubio		Jr	2/19 vs	Gdale Prep	W	59-56
33	Hope Sielaff		Fr	2/20 @	Heritage	W	72-0
				2/23 @	Red Rock	L	32-47
				2/24 VS	Red Rock	L	25-45
				2/25 VS	N. Pt Prep	W	63-18
				2/27 @	North Valley Christian Acad	W	47-15
				3/01 @	Phoenix CD	W	64-22
				3/02 @	Scott Prep	W	51-28
				3/10 vs	Hzon Honor		





Glendale Prep Griffins





Alignment 2A Central
Region 8-3
Standings #3
Conference 10-5

Rank #15 **Overall** 10-6

No. Nan		Name	Pos.	Yr.	Ht.
	3	Sophia Allaway	SG, G	Jr	
	5	madison winkleble <mark>ch</mark>	SF, PF	Sr	
	11	Lauren Kawashima	PG, SG	Sr	
	12	Peyton Allaway	SG, PF	Sr	
	13	Izzie Ayer	PG, SG	Sr	
	14	Abby Smith	PG, G	So	
	15	Emma Smith	F, C	So	
	21	Rachel Schmidt	PF, C	Sr	
	23	Abbe Fleming	PG, SG	So	
	31	Aarushi Parikh	PG, SG	Jr	
	41	Madeline Wiest	SG, SF	Sr	5'6"

Date		Opponent	Resu	lt	
1/19	vs	Scott Chr.	L	39-40	
1/22	vs	North Prep	W	65-12	
1/26	vs	Vall Luth.	L	44-59	
2/02	@	Scott Prep	W	60-24	
2/04	vs	Lead Edge	L	32-65	
2/05	vs	N. Pt Prep	W	91-12	
2/09	vs	Desert Heights Prep Academy	W	58-33	
2/11	vs	Trivium	W	81-27	
2/16	vs	Red Rock	L	43-54	
2/18	vs	Veritas	W	64-25	
2/19	@	Vall Luth.	L	56-59	
2/22	@	North Prep	W	52-24	
2/23	@	N. Pt Prep	W	70-6	
2/24	@	Phoenix CD	L	49-60	
2/26	vs	Scott Prep	W	46-23	
3/02	@	Desert Heights Prep Academy	W	57-27	
3/05	vs	Chand Prep	W	67-12	
3/10	@	AZ Luth.			









Alignment 2A West
Region 8-0
Standings #1
Conference 13-0
Rank #2
Overall 17-0

No.	Name	Pos.	Yr.	Ht.		
3	Grace Gray	G	Jr	5'1"		
4	Paige Marten	G	Sr	5'6"		
11	Kadence Peter	G	So	5'6"		
12	Sierra Gomez	G	So	5'7"		
13	Olivia Meyer	SF	Sr	5'9"		
22	Heidi Schmidt	G	Jr	5'4"		
23	Eleana Massadeh	F	So	5'8"		
24	Krista Wiechmann	G	So	5'3"		
32	Elise Bayer	F	Jr	5'11"		
35	Rachel Stahmann	F	Jr	6'1"		
41	Hope Patterson	F	So	5'7"		

Date		Opponent	Resu	ılt
1/18	@	Camp Verde	W	43-31
1/21	vs	Phx Christ	W	37-31
1/22	vs	T'pah Vall	W	43-5
1/26	@	Trivium	W	47-22
2/02	@	Hzon Honor	W	43-36
2/05	@	King Acad.	W	52-23
2/09	@	Heritage	W	54-2
2/10	vs	Scott Chr.	W	39-33
2/12	vs	Trivium	W	53-10
2/16	@	St. John Paul II Catholic	W	45-35
2/17	vs	Gil Class	W	24-14
2/18	vs	Anth. Prep	W	40-27
2/19	vs	Veritas	W	59-22
2/22	vs	St. John Paul II Catholic	W	63-36
2/23	vs	King Acad.	W	65-22
2/25	vs	Heritage	W	46-0
3/01	@	NW Christ	W	47-21
3/10	VS	Gdale Prep		





OUFIZ

NOW OFFERING SCHOLARSHIPS FOR

- SPORTS MEDICINE CLUB
- MUSICAL THEATER
- ESPORTS
- BUSINESS CLUB
- WRESTLING
- LEADERSHIP
- AND BOWLING

PROMO CODE: LEADTHEPACK





6	Δ
•	_

Year	Winning Team	Head Coach	Runner-up Team	Head Coach	Score
2020	Valley Vista (29-3)	Rachel Matakas	Hamilton (23-8)	Trevor Neider	42-38
2019	Hamilton (26-5)	Trevor Neider	Xavier Prep (23-5)	Jennifer Gillom	45-33
2018	Valley Vista (25-6)	Rachel Matakas	Xavier Prep (27-6)	Jennifer Gillom	68-55
2017	Valley Vista (23-6)	Rachel Matakas	Millennium (24-8)	Cory Rojeck	44-36
			<u>5A</u>		
Year	Winning Team	Head Coach	Runner-up Team	Head Coach	Score
2020	Millennium (27-4)	Cory Rojeck	Sunrise Mountain (26-5)	Jennifer Tolle	59-30
2019	Millennium (23-3)	Cory Rojeck	Gilbert (25-6)	Kyle Pederson	66-40
2018	Chaparral (26-5)	Brian Porth	Mesquite (27-4)	Candice Gonzales	63-55
2017	Mesquite (31-1)	Candice Gonzales	Sierra Linda (27-3)	Desirae Carranza	59-38
			<u>4A</u>		
ear/	Winning Team	Head Coach	Runner-up Team	Head Coach	Score
2020	Seton Catholic (26-3)	Karen Self	Sahuaro (28-2)	Steve Botkin	70-40
2019	Shadow Mountain (28-2)	Erica Farnsworth	Seton Catholic (24-7)	Karen Self	54-31
2018	Seton Catholic (29-3)	Karen Self	Pueblo Magnet (30-3)	Ismael Galindo	55-42
2017	Seton Catholic (29-4)	Karen Self	Cactus Shadows (26-5)	Richie Willis	61-27
			<u>3A</u>		
Year	Winning Team	Head Coach	Runner-up Team	Head Coach	Score
2020	Sabino (28-4)	Jamaal Rhodes	Page (25-6)	Ryan Whitehorse	42-35
2019	Page (27-4)	Ryan Whitehorse	Holbrook (26-5)	Greg Perkins	46-33
2018	Page (22-9)	Ryan Whitehorse	Monument Valley (14-16)	Jason Franklin	44-41
2017	Valley Christian (26-3)	Scott Timmer	Page (26-4)	Ryan Whitehorse	41-40
			<u>2A</u>		
Year	Winning Team	Head Coach	Runner-up Team	Head Coach	Score
2020	Thatcher (28-4)	Dennis Griffin	Camp Verde (29-3)	Mark Showers	51-50
2019	Alchesay (26-7)	Rick Sanchez	Scottsdale Christian (26-5)	Bob Fredericks	40-36
2018	Leading Edge Academy (27-4)	Erik Gray	Sedona Red Rock (27-2)	Dave Moncibaez	50-44
2017	Valley (Sanders) (31-2)	Dorothy Mitchell	Leading Edge Academy (30-3)	Erik Gray	70-39
			<u>1A</u>		
		Hand Cards	Runner-up Team	Head Coach	Score
ear '	Winning Team	Head Coach	•		
	Winning Team Rock Point (25-4)	Andrew Reed	Baboquivari (24-7)	Joseph Mease	69-61
2020			· · · · · · · · · · · · · · · · · · ·	Joseph Mease Joseph Mease	69-61 58-42
/ear 2020 2019 2018	Rock Point (25-4)	Andrew Reed	Baboquivari (24-7)	•	



Division I

Year	Winning Team	Head Coach	Runner-up Team	Head Coach	Score
2016	Hamilton (26-4)	Trevor Neider	Mesquite (26-6)	Candice Gonzales	56-46
2015	Dobson (30-2)	Tyler Dumas	Millennium (28-5)	Cory Rojeck	58-49
2014	Desert Vista (30-2)	J'ontar Coleman	Westview (26-7)	Lisa Contreras	53-37
2013	St. Mary's (29-1)	Curtis Ekmark	Pinnacle (33-3)	Troy Wiese	49-37
2012	St. Mary's (30-0)	Curtis Ekmark	Hamilton (27-8)	Jeff Kain	65-40
			<u>Division II</u>		
Year	Winning Team	Head Coach	Runner-up Team	Head Coach	Score
2016	Seton Catholic (31-1)	Karen Self	Cactus Shadows (28-5)	Richie Willis	49-40
2015	Maricopa (30-5)	Kati Burrows	Seton Catholic (29-6)	Karen Self	52-49
2014	Seton Catholic (32-3)	Karen Self	Cienega (26-2)	Paul Reed	37-30
2013	Saguaro (26-9)	Chris Young	Flowing Wells (29-5)	Michael Perkins	49-38
2012	Seton Catholic (26-8)	Karen Self	Peoria (31-5)	Leslie Saulsby	52-44
		<u>!</u>	Division III		
Year	Winning Team	Head Coach	Runner-up Team	Head Coach	Score
2016	South Mountain (25-8)	Kisha Gqyn	Valley Christian (30-3)	Scott Timmer	58-55
2015	Page (35-1)	Justin Smith	Tuba City (24-10)	Kim Williams	54-42
2014	Fountain Hills (25-3)	Amanda Baca	Valley Christian (33-1)	Scott Timmer	51-36
2013	Winslow (27-5)	Jerron Jordan	Valley (Sanders) (27-4)	Julia Six	45-40
2012	Page (31-2)	Justin Smith	Winslow (24-6)	Jerron Jordan	46-38
		<u>!</u>	Division IV		
Year	Winning Team	Head Coach	Runner-up Team	Head Coach	Score
2016	Thatcher (23-6)	Russ Jones	Ganado (24-11)	Mike Bitsuie	36-33
2015	Phoenix Christian (30-5)	Bruce Consier	Valley (Sanders) (28-4)	Dorothy Mitchell	67-61
2014	Gilbert Christian	Daryl Young	St. David	Laron Richardson	32-30
2013	Salt River (29-0)	Shawn Lytle	Tempe Prep (22-6)	Nancy Calahan	37-35
2012	Tempe Prep (22-3)	Nancy Calahan	Joseph City (18-7)	John Bryant	46-38
			Division V		



Runner-up Team

Rock Point (18-3)

Head Coach

Marlla Begay

Score

77-40

Head Coach

Dee Mitchell

Winning Team

Valley (Sanders) (28-1)

Year

2016

Class 5A

Division I

Year	Winning Team	Head Coach	Runner-up Team	Head Coach	Score
2011	St. Mary's (28-2)	Curtis Ekmark	Chandler (25-6)	Zon Thompson	73-60
2010	Dobson	Tyler Dumas	St. Mary's	Curtis Ekmark	61-59 (OT)
2009	Highland (35-1)	Miner Webster	St. Mary's (26-3)	Curtis Ekmark	51-48
2008	Highland (33-3)	Miner Webster	Chandler (22-9)	Zon Thompson	49-39
2007	Red Mountain (26-6)	Martin Appel	Mountain View (Mesa) (31-3)	Henry Bribiescas	46-34
2006	St. Mary's (26-4)	Frank Denogean	Red Mountain (27-5)	Martin Appel	69-57

Division II

Year	Winning Team	Head Coach	Runner-up Team	Head Coach	Score
2011	Tolleson (27-5)	Todd Nelson	Pinnacle (24-8)	Jackie Clayton	65-47
2010	Tolleson	Todd Nelson	Pinnacle	Jackie Clayton	52-43
2009	Tolleson (29-3)	Todd Nelson	Pinnacle (26-5)	Jackie Van Patten	59-57
2008	South Mountain (24-4)	Szudia Bragg	Pinnacle (29-5)	Jackie Van Patten	55-50
2007	Tolleson (26-7)	Todd Nelson	Westview (25-9)	Francisco Villa	52-29
2006	Deer Valley (31-1)	Bill Gollihare	Flowing Wells (28-5)	Michael Perkins	50-44

Class 5A

Year	Winning Team	Head Coach	Runner-up Team	Head Coach	Score
2005	Highland (32-5)	Miner Webster	St. Mary's (28-5)	Frank Denogean	55-51
2004	St. Mary's (35-0)	Frank Denogean	Desert Vista (25-7)	Henry Bribiescas	72-62
2003	Highland (35-0)	Miner Webster	Tucson Salpointe (31-2)	Pete Fajardo	41-38
2002	Mountain Pointe (30-5)	Dwayne Dobbeleare	Corona del Sol (25-6)	Larry Hughes	41-38
2001	Corona del Sol (31-0)	Larry Hughes	Dobson (27-5)	Frank Campos	70-52
2000	Chandler (29-3)	Meg Gianesello	Mountain Pointe (30-2)	Ed Dawson	46-34
1999	Chandler (32-3)	Michael Desper	Mountain Pointe (32-6)	Ed Dawson	54-37
1998	Mountain View (Mesa) (30-5)	Greg Sessions	Highland (32-4)	Miner Webster	47-39
1997	Chandler (32-1)	Michael Desper	Mountain Pointe (30-6)	Ed Dawson	43-37
1996	Chandler (30-4)	Michael Desper	Mountain Pointe (27-3)	Ed Dawson	46-33
1995	South Mountain (27-2)	George Wray	Mountain Pointe (25-5)	Ed Dawson	52-40
1994	Corona del Sol (25-6)	Larry Hughes	Shadow Mountain (24-2)	Ruben Cervantez	56-51 (OT)
1993	Corona del Sol (25-4)	Larry Hughes	Chaparral (26-2)	Joe English	53-36
1992	Gilbert (29-1)	Miner Webster	Marcos de Niza (27-2)	Mike Matwick	72-67
1991	Gilbert (29-2)	Miner Webster	Marcos de Niza (26-4)	Mike Matwick	61-54
1990	Marcos de Niza (23-4)	Mike Matwick	Dobson (22-3)	Frank Campos	47-31

Spring

Year	Winning Team	Head Coach	Runner-up Team	Head Coach	Score
1993	St. Mary's (26-2)	Frank Denogean	Moon Valley (22-8)	Bud Greer	58-38
1992	St. Mary's (26-2)	Frank Denogean	Cibola (13-9)	Ben Ramirez	44-38
1991	Maryvale (24-3)	Osborn Shackelford	Shadow Mountain (17-11)	Ruben Cervantez	46-44
1990	Maryvale (19-6)	Osborn Shackelford	St. Mary's (26-2)	Frank Denogean	46-42
1989	Marcos de Niza (26-3)	Mike Matwick	Mountain View (Mesa) (26-4)	Greg Sessions	60-41
1988	Mountain View (Mesa) (26-3)	Greg Sessions	Marcos de Niza (24-5)	Mike Matwick	57-44
1987	Canyon del Oro (28-0)	Dan Huff	Mesa (16-14)	Betty Matwick	69-53
1986	Marcos de Niza (27-2)	Mike Matwick	Xavier Prep (25-4)	John Chambers	52-49 (OT)



Class 5A cont'd

Spring

Year	Winning Team	Head Coach	Runner-up Team	Head Coach	Score
1985	South Mountain (24-4)	Clement Chapman	Canyon del Oro (25-3)	Dan Huff	43-42
1984	Santa Rita (28-0)	Dave Lynch	Sabino (25-5)	John Bart	69-43
1983	Chandler (28-0)	Richard Pacheco	Sabino (22-5)	John Bart	54-49
1982	Chandler (27-0)	Richard Pacheco	South Mountain (24-2)	Moody Jackson	44-32
1981	Coronado (27-1)	Jerry Smith	Marcos de Niza (18-6)	Bob Yniguez	51-35
1980	Marcos de Niza (17-7)	Bob Yniguez	Coronado (23-2)	Jerry Smith	39-38 (OT)
1979	Coronado (23-2)	Jerry Smith	Apollo (18-5)	Jim Wilson	46-31
1978	Chaparral (19-4)	Joe English	Saguaro	Lou Hallman	49-37
1977	Buena (22-1)	Larry Neidich	Xavier Prep (14-5)	Sister Lynn Winsor	33-30

All Classes Combined

Year	Winning Team	Head Coach	Runner-up Team	Head Coach	Score
1975	Valley Union (13-1)	Dale Mortenson	Florence (17-5)	Carol Gomes	56-48
1974	McNary (14-2)	Marie Velonis	Chinle (17-6)	Imogene Edwards	46-38



Class 4A

Division I

Year	Winning Team	Head Coach	Runner-up Team	Head Coach	Score	
2011	Apollo (25-5)	Susan Prado-Ortiz	Shadow Mountain (16-3)	Gerrard Carmichael	58-48	
2010	Shadow Mountain	Gerrard Carmichael	Apollo	Susan Prado-Ortiz	43-34	
2009	Canyon del Oro (32-1)	Kerri Brown	McClintock (23-8)	Eric Magana	49-45	
2008	Flowing Wells (33-1)	Michael Perkins	Marana (23-5)	Corey Duck	56-24	
2007	Cactus (28-5)	Jim Graham	Pinnacle (21-14)	Jackie Van Patten	65-56	
2006	Cactus (28-3)	Jim Graham	Saguaro (24-9)	Brent Carter	79-71	

Division II

Year	Winning Team	Head Coach	Runner-up Team	Head Coach	Score
2011	Seton Catholic (29-3)	Karen Self	Thunderbird (24-7)	Barry Ringel	61-49
2010	Seton Catholic (29-4)	Karen Self	Page (21-5)	Justin Smith	57-34
2009	Raymond Kellis (29-3)	Samantha Middagh	Page (25-6)	Jim Adkins	50-43
2008	Washington (26-3)	Ty Bauer	Page (25-5)	Mike Beall	60-39
2007	Washington (31-2)	Ty Bauer	Page (25-5)	Mike Beall	60-47
2006	Washington (24-7)	Ty Bauer	Sinagua (26-6)	Jennifer Parker	66-62 (OT)

Class 4A

Year	Winning Team	Head Coach	Runner-up Team	Head Coach	Score
2005	Thunderbird (23-9)	Steve Burke	Page (23-9)	Mike Beall	45-32
2004	Cactus (29-2)	Jim Graham	Thunderbird (26-7)	Steve Burke	65-54
2003	Thunderbird (30-2)	Steve Burke	Chaparral (26-8)	Joe English	40-28
2002	Thunderbird (30-1)	Steve Burke	Centennial (24-9)	Vance Setka	70-45
2001	Chaparral (33-1)	Joe English	Sahuaro (39-3)	Jim Scott	44-35
2000	Moon Valley (28-6)	Bud Greer	Chaparral (27-6)	Joe English	46-45 (OT)
1999	Page (28-5)	Mike Beall	Sahuaro (29-2)	Jim Scott	43-38
1998	Sahuaro (30-1)	Jim Scott	Saguaro (26-8)	Brent Carter	57-35
1997	Catalina Foothills (31-2)	Patty Patton Shearer	Thunderbird (27-4)	Steve Burke	50-29
1996	Chaparral (32-2)	Joe English	Thunderbird (31-3)	Steve Burke	48-38
1995	Highland (32-0)	Miner Webster	Chaparral (25-6)	Joe English	50-31
1994	Highland (27-3)	Miner Webster	Chaparral (27-2)	Joe English	35-31
1993	Sahuaro (28-4)	Jim Scott	Flowing Wells (28-3)	Marc Janis	50-34
1992	Flagstaff (18-13)	Doug Baker	Page (19-9)	Jim Adkins	77-67
1991	Page (12-16)	Jim Adkins	Sunnyside (19-5)	Tom Hoopingarner	62-51
1990	Sabino (25-3)	John Bart	Nogales (19-6)	Jeanne Coil	60-37
1989	Marana (25-1)	Mike Dyer	Page (22-7)	Michael Desper	60-45
1988	Marana (25-1)	Mike Dyer	Sunnyside (25-3)	Steve Olguin	64-39
1987	Cactus (27-1)	Jim Graham	Marana (24-2)	Mike Dyer	78-67
1986	Gilbert (26-2)	Don Hornbeck	Saguaro (20-8)	Lou Hallman	37-30
1985	Marana (20-3)	Mike Dyer	Flowing Wells (17-6)	Ed Nymeyer	50-41
1984	Gilbert (23-1)	Don Hornbeck	Marana (19-5)	Mike Dyer	22-20
1983	Mingus Union (22-4)	Bill Thompson	Buckeye (18-4)	Jerry Nunez	58-50
1982	Marana (25-1)	Mike Dyer	Safford (20-7)	John Bonefas	41-32
1981	Corona del Sol (25-2)	Larry Hughes	Marana (21-4)	Mike Dyer	63-45
1980	Snowflake (20-6)	Mike McCauley	Corona del Sol (23-3)	Larry Hughes	57-56
1979	Winslow (23-2)	Don Petranovich	Gilbert (20-6)	Jim Pastor	58-54
1978	Safford (24-4)	John Bonefas	Globe (unk)	Lou Rich	61-31



Class 4A cont'd

Year	Winning Team	Head Coach	Runner-up Team	Head Coach	Score
1977	Snowflake (23-3)	Loa Kay Bowthorpe	Globe (21-5)	Lou Rice	67-47
1976	Tuba City (14-5)	Kathy Lenington	Kingman (18-3)	Mary Lou Petijean	44-41

Spring

Year	Winning Team	Head Coach	Runner-up Team	Head Coach	Score
1993	Cactus (30-1)	Jim Graham	Coronado (21-4)	Jim Ferrando	56-40
1992	Coronado (24-2)	Jim Ferrando	Agua Fria (23-2)	David Goitia	53-48
1991	Coronado (26-0)	Jim Ferrando	Prescott (21-6)	Tom Bunger	46-13
1990	Coronado (25-2)	Jim Ferrando	Cactus (21-6)	Jim Graham	57-32
1989	Peoria (29-0)	Bill Gollihare	Cactus (19-10)	Jim Graham	63-50
1988	Peoria (22-6)	Bill Gollihare	Cactus (25-4)	Jim Graham	75-68



Class 3A

Dots Monument Valley (26-8) Robert Nash 41-20	Year	Winning Team	Head Coach	Runner-up Team	Head Coach	Score
2009 Monument Valley (22-9) Robert Nash Winslow (29-2) Don Petranovich 47-46 2008 Winslow (20-2) Don Petranovich Ganado (20-2) Pete Butler 54-50 2007 Ganado (27-4) Nathan Brady Winslow (28-4) Don Petranovich 63-52 2005 Monument Valley (28-3) Robert Nash Snowflake (30-5) Don Godfrey 64-53 2004 Winslow (26-5) Don Petranovich Monument Valley (27-4) Robert Nash 76-69 2003 Round Valley (31-1) Chris Matthews Monument Valley (27-4) Robert Nash 68-63 2002 Tuba City (27-5) Manuel Begay Seton Catholic (31-4) Karen Self 42-32 2001 Tuba City (30-3) Tamrya Rogers Winslow (24-6) Don Petranovich 62-44 2000 Tuba City (27-5) Tamrya Rogers Winslow (23-8) Don Petranovich 62-32 2001 Tuba City (27-5) Tamrya Rogers Winslow (23-8) Don Petranovich 64-37 1999 Window Rock (21-1) Robert Nash <td>2011</td> <td>Window Rock (33-1)</td> <td>Charles Chong</td> <td>Monument Valley (26-8)</td> <td>Robert Nash</td> <td>41-20</td>	2011	Window Rock (33-1)	Charles Chong	Monument Valley (26-8)	Robert Nash	41-20
2008 Winslow (20-2) Don Petranovich Ganado (20-2) Pete Butler 54-50 2007 Ganado (27-4) Nathan Brady Winslow (28-4) Don Petranovich 63-52 63-52 2006 Monument Valley (28-3) Robert Nash Snowflake (30-5) Don Godfrey 64-53 2004 Winslow (26-5) Don Petranovich Monument Valley (28-7) Karen Self 61-35 2003 Round Valley (31-1) Chris Matthews Monument Valley (27-4) Robert Nash 76-69 2002 Tuba City (27-5) Manuel Begay Seton Catholic (31-4) Karen Self 42-32 2001 Tuba City (27-5) Manuel Begay Seton Catholic (31-4) Karen Self 42-32 2001 Tuba City (30-3) Tamrya Rogers Winslow (28-4) Don Petranovich 62-44 2000 Tuba City (27-5) Tamrya Rogers Winslow (29-4) Don Petranovich 46-33 1999 Monument Valley (21-10) Robert Nash 58-45 46-37 1999 Mindow Rock (24-7) Amelia Holtsoi Monument Valley (2	2010	Winslow (18-4)	Don Petranovich	Window Rock (19-3)	Charles Chong	51-40
2007 Ganado (27-4) Nathan Brady Winslow (28-4) Don Petranovich 63-52 2006 Monument Valley (28-3) Robert Nash Snowflake (30-5) Don Godfrey 64-53 2005 Winslow (26-5) Don Petranovich Seton Catholic (28-7) Karen Self 61-35 2004 Winslow (29-2) Don Petranovich Monument Valley (29-5) Robert Nash 76-69 2002 Tuba City (27-5) Manuel Begay Seton Catholic (31-4) Karen Self 42-32 2001 Tuba City (27-5) Manuel Begay Seton Catholic (31-4) Karen Self 42-32 2001 Tuba City (27-5) Tamrya Rogers Winslow (24-6) Don Petranovich 62-44 2000 Tuba City (27-5) Tamrya Rogers Winslow (24-6) Don Petranovich 41-33 1999 Monument Valley (21-10) Robert Nash 44-63 31 1999 Minslow (30-2) Don Petranovich 52. Johns (24-9) Ken Pulsopher 74-33 1995 Window Rock (24-7) Amelia Holtsoi Monument Valley (22-7)	2009	Monument Valley (22-9)	Robert Nash	Winslow (29-2)	Don Petranovich	47-46
2006 Monument Valley (28-3) Robert Nash Snowflake (30-5) Don Godfrey 64-53 2005 Winslow (26-5) Don Petranovich Seton Catholic (28-7) Karen Self 61-35 2004 Winslow (29-2) Don Petranovich Monument Valley (29-5) Robert Nash 66-63 2003 Round Valley (31-1) Chris Matthews Monument Valley (27-4) Robert Nash 68-63 2001 Tuba City (27-5) Manuel Begay Seton Catholic (31-4) Karen Self 42-32 2001 Tuba City (27-5) Manuel Begay Seton Catholic (31-4) Karen Self 42-32 2001 Tuba City (27-5) Tamrya Rogers Winslow (23-8) Don Petranovich 41-33 1999 Monument Valley (21-10) Robert Nash Winslow (23-8) Don Petranovich 46-37 1998 Winslow (31-2) Don Petranovich 55. Johns (24-9) Ken Pulsopher 74-33 1997 Snowflake (30-2) Don Godfrey Monument Valley (22-7) Robert Nash 74-49 1995 Window Rock (22-3)	2008	Winslow (20-2)	Don Petranovich	Ganado (20-2)	Pete Butler	54-50
2005 Winslow (26-5) Don Petranovich Seton Catholic (28-7) Karen Self 61-35 2004 Winslow (29-2) Don Petranovich Monument Valley (29-5) Robert Nash 76-69 2003 Round Valley (31-1) Chris Matthews Monument Valley (27-4) Robert Nash 68-63 2002 Tuba City (27-5) Manuel Begay Seton Catholic (31-4) Karen Self 42-32 2001 Tuba City (30-3) Tamrya Rogers Winslow (24-6) Don Petranovich 62-44 2000 Tuba City (27-5) Tamrya Rogers Winslow (23-8) Don Petranovich 46-37 1998 Window (31-2) Don Petranovich 51. Johns (23-49) Ken Pulsopher 74-33 1997 Snowflake (30-2) Don Godfrey Monument Valley Robert Nash 78-49 1995 Window Rock (24-7) Amelia Holtsoi Monument Valley (22-7) Robert Nash 74-49 1995 Window Rock (23-3) Jimmy Skeet Winslow (23-6) Don Petranovich 62-52 1994 Window Rock (30-0) Jimmy Sk	2007	Ganado (27-4)	Nathan Brady	Winslow (28-4)	Don Petranovich	63-52
2004 Winslow (29-2) Don Petranovich Monument Valley (29-5) Robert Nash 76-69 2003 Round Valley (31-1) Chris Matthews Monument Valley (27-4) Robert Nash 68-63 2002 Tuba City (27-5) Manuel Begay Seton Catholic (31-4) Karen Self 42-32 2001 Tuba City (30-3) Tamrya Rogers Winslow (24-6) Don Petranovich 62-44 2000 Tuba City (27-5) Tamrya Rogers Winslow (23-8) Don Petranovich 41-33 1999 Monument Valley (21-10) Robert Nash Winslow (29-4) Don Petranovich 46-37 1998 Winslow (31-2) Don Petranovich 55. Johns (24-9) Ken Pulsopher 74-33 1997 Snowflake (30-2) Don Godfrey Monument Valley Robert Nash 78-49 1995 Window Rock (24-7) Amelia Holtsoi Monument Valley (22-7) Robert Nash 74-49 1995 Window Rock (23-3) Jimmy Skeet Winslow (22-10) Robert Nash 74-49 1994 Window Rock (30-0) Jimmy Sk	2006	Monument Valley (28-3)	Robert Nash	Snowflake (30-5)	Don Godfrey	64-53
2003 Round Valley (31-1) Chris Matthews Monument Valley (27-4) Robert Nash 68-63 2002 Tuba City (27-5) Manuel Begay Seton Catholic (31-4) Karen Self 42-32 2001 Tuba City (30-3) Tamrya Rogers Winslow (24-6) Don Petranovich 62-44 2000 Tuba City (27-5) Tamrya Rogers Winslow (22-8) Don Petranovich 41-33 1999 Monument Valley (21-10) Robert Nash Winslow (29-4) Don Petranovich 46-37 1998 Winslow (31-2) Don Petranovich St. Johns (24-9) Ken Pulsopher 74-33 1997 Snowflake (30-2) Don Godfrey Monument Valley Robert Nash 58-45 1996 Window Rock (24-7) Amelia Holtsoi Monument Valley (22-7) Robert Nash 74-49 1995 Window Rock (23-3) Jimmy Skeet Monument Valley (21-10) Robert Nash 74-49 1994 Window Rock (20-2) Jimmy Skeet Monument Valley (21-7) Robert Nash 51-42 1993 Window Rock (29-2)	2005	Winslow (26-5)	Don Petranovich	Seton Catholic (28-7)	Karen Self	61-35
2002 Tuba City (27-5) Manuel Begay Seton Catholic (31-4) Karen Self 42-32 2001 Tuba City (30-3) Tamrya Rogers Winslow (24-6) Don Petranovich 62-44 2000 Tuba City (27-5) Tamrya Rogers Winslow (23-8) Don Petranovich 41-33 1999 Monument Valley (21-10) Robert Nash Winslow (29-4) Don Petranovich 46-37 1998 Winslow (31-2) Don Petranovich St. Johns (24-9) Ken Pulsopher 74-33 1997 Snowflake (30-2) Don Godfrey Monument Valley Robert Nash 58-45 1996 Window Rock (24-7) Amelia Holtsoi Monument Valley (22-7) Robert Nash 74-49 1995 Window Rock (23-3) Jimmy Skeet Winslow (23-6) Don Petranovich 62-52 1994 Window Rock (22-5) Jimmy Skeet Monument Valley (21-7) Robert Nash 46-45 (OT) 1993 Window Rock (22-5) Jimmy Skeet Monument Valley (21-7) Robert Nash 51-42 1994 Window Rock (22-5) Jimm	2004	Winslow (29-2)	Don Petranovich	Monument Valley (29-5)	Robert Nash	76-69
2001 Tuba City (30-3) Tamrya Rogers Winslow (24-6) Don Petranovich 62-44 2000 Tuba City (27-5) Tamrya Rogers Winslow (23-8) Don Petranovich 41-33 1999 Monument Valley (21-10) Robert Nash Winslow (29-4) Don Petranovich 46-37 1998 Winslow (31-2) Don Petranovich St. Johns (24-9) Ken Pulsopher 74-33 1997 Snowflake (30-2) Don Godfrey Monument Valley Robert Nash 74-49 1996 Window Rock (24-7) Amelia Holtsoi Monument Valley (22-7) Robert Nash 74-49 1995 Window Rock (23-3) Jimmy Skeet Winslow (23-6) Don Petranovich 62-52 1994 Window Rock (23-3) Jimmy Skeet Monument Valley (21-10) Robert Nash 74-49 1993 Window Rock (30-0) Jimmy Skeet Monument Valley (21-7) Robert Nash 51-42 1993 Window Rock (29-2) Jimmy Skeet Winslow (27-4) Don Petranovich 53-47 1991 Snowflake (23-8) Mike McCaul	2003	Round Valley (31-1)	Chris Matthews	Monument Valley (27-4)	Robert Nash	68-63
2000 Tuba City (27-5) Tamrya Rogers Winslow (23-8) Don Petranovich 41-33 1999 Monument Valley (21-10) Robert Nash Winslow (29-4) Don Petranovich 46-37 1998 Winslow (31-2) Don Petranovich St. Johns (24-9) Ken Pulsopher 74-33 1997 Snowflake (30-2) Don Godfrey Monument Valley Robert Nash 58-45 1996 Window Rock (24-7) Amelia Holtsoi Monument Valley (22-7) Robert Nash 74-49 1995 Window Rock (23-3) Jimmy Skeet Winslow (23-6) Don Petranovich 62-52 1994 Window Rock (22-5) Jimmy Skeet Monument Valley (21-10) Robert Nash 46-45 (OT) 1993 Window Rock (30-0) Jimmy Skeet Monument Valley (21-17) Robert Nash 51-42 1992 Window Rock (29-2) Jimmy Skeet Monument Valley (21-17) Robert Nash 51-42 1992 Window Rock (23-8) Mike McCauley Winslow (31-1) Don Petranovich 53-47 1991 Snowflake (23-8) <t< td=""><td>2002</td><td>Tuba City (27-5)</td><td>Manuel Begay</td><td>Seton Catholic (31-4)</td><td>Karen Self</td><td>42-32</td></t<>	2002	Tuba City (27-5)	Manuel Begay	Seton Catholic (31-4)	Karen Self	42-32
1999 Monument Valley (21-10) Robert Nash Winslow (29-4) Don Petranovich 46-37 1998 Winslow (31-2) Don Petranovich St. Johns (24-9) Ken Pulsopher 74-33 1997 Snowflake (30-2) Don Godfrey Monument Valley Robert Nash 58-45 1996 Window Rock (24-7) Amelia Holtsoi Monument Valley (22-7) Robert Nash 74-49 1995 Window Rock (23-3) Jimmy Skeet Winslow (23-6) Don Petranovich 62-52 1994 Window Rock (30-0) Jimmy Skeet Monument Valley (21-10) Robert Nash 46-45 (OT) 1993 Window Rock (30-0) Jimmy Skeet Monument Valley (21-7) Robert Nash 51-42 1992 Window Rock (29-2) Jimmy Skeet Winslow (31-1) Don Petranovich 53-47 1995 Winslow (30-1) Don Petranovich Snowflake (21-9) Mike McCauley 51-50 1986 Winslow (30-1) Don Petranovich Round Valley (16-12) Mike Smith 74-44 1987 Miami (23-3) Larry Ant	2001	Tuba City (30-3)	Tamrya Rogers	Winslow (24-6)	Don Petranovich	62-44
1998 Winslow (31-2) Don Petranovich St. Johns (24-9) Ken Pulsopher 74-33 1997 Snowflake (30-2) Don Godfrey Monument Valley Robert Nash 58-45 1996 Window Rock (24-7) Amelia Holtsoi Monument Valley (22-7) Robert Nash 74-49 1995 Window Rock (23-3) Jimmy Skeet Winslow (23-6) Don Petranovich 62-52 1994 Window Rock (22-5) Jimmy Skeet Monument Valley (21-10) Robert Nash 46-45 (OT) 1993 Window Rock (30-0) Jimmy Skeet Monument Valley (21-7) Robert Nash 51-42 1992 Window Rock (29-2) Jimmy Skeet Winslow (31-1) Don Petranovich 53-47 1991 Snowflake (23-8) Mike McCauley Winslow (27-4) Don Petranovich 49-40 1990 Winslow (29-0) Don Petranovich Snowflake (21-9) Mike McCauley 51-50 1987 Miami (23-3) Larry Anthony Coconino (20-5) Weldon Mickelson 46-39 1986 Window Rock (24-1) Jimmy Skeet	2000	Tuba City (27-5)	Tamrya Rogers	Winslow (23-8)	Don Petranovich	41-33
1997 Snowflake (30-2) Don Godfrey Monument Valley Robert Nash 58-45 1996 Window Rock (24-7) Amelia Holtsoi Monument Valley (22-7) Robert Nash 74-49 1995 Window Rock (23-3) Jimmy Skeet Winslow (23-6) Don Petranovich 62-52 1994 Window Rock (22-5) Jimmy Skeet Monument Valley (21-10) Robert Nash 46-45 (OT) 1993 Window Rock (30-0) Jimmy Skeet Monument Valley (21-7) Robert Nash 51-42 1992 Window Rock (29-2) Jimmy Skeet Winslow (31-1) Don Petranovich 53-47 1991 Snowflake (23-8) Mike McCauley Winslow (27-4) Don Petranovich 49-40 1990 Winslow (30-1) Don Petranovich Snowflake (21-9) Mike McCauley 51-50 1989 Winslow (30-1) Don Petranovich Round Valley (23-7) Mike McCauley 51-50 1989 Winslow (25-3) Jimmy Skeet Round Valley (23-7) Mike McSmith 74-44 1987 Miami (23-3) Larry Anthony<	1999	Monument Valley (21-10)	Robert Nash	Winslow (29-4)	Don Petranovich	46-37
1996 Window Rock (24-7) Amelia Holtsoi Monument Valley (22-7) Robert Nash 74-49 1995 Window Rock (23-3) Jimmy Skeet Winslow (23-6) Don Petranovich 62-52 1994 Window Rock (22-5) Jimmy Skeet Monument Valley (21-10) Robert Nash 46-45 (OT) 1993 Window Rock (30-0) Jimmy Skeet Monument Valley (21-7) Robert Nash 51-42 1992 Window Rock (29-2) Jimmy Skeet Winslow (31-1) Don Petranovich 53-47 1991 Snowflake (23-8) Mike McCauley Winslow (27-4) Don Petranovich 49-40 1990 Winslow (30-1) Don Petranovich Snowflake (21-9) Mike McCauley 51-50 1989 Winslow (29-0) Don Petranovich Round Valley (23-7) Mike Smith 48-36 1988 Window Rock (25.3) Jimmy Skeet Round Valley (16-12) Mike Smith 74-44 1987 Miami (23-3) Larry Anthony Coconino (20-5) Weldon Mickelson 46-39 1986 Window Rock (24-1) Jimmy	1998	Winslow (31-2)	Don Petranovich	St. Johns (24-9)	Ken Pulsopher	74-33
1995 Window Rock (23-3) Jimmy Skeet Winslow (23-6) Don Petranovich 62-52 1994 Window Rock (22-5) Jimmy Skeet Monument Valley (21-10) Robert Nash 46-45 (OT) 1993 Window Rock (30-0) Jimmy Skeet Monument Valley (21-7) Robert Nash 51-42 1992 Window Rock (29-2) Jimmy Skeet Winslow (31-1) Don Petranovich 53-47 1991 Snowflake (23-8) Mike McCauley Winslow (27-4) Don Petranovich 49-40 1990 Winslow (30-1) Don Petranovich Snowflake (21-9) Mike McCauley 51-50 1989 Winslow (29-0) Don Petranovich Round Valley (23-7) Mlke Smith 48-36 1988 Window Rock (25.3) Jimmy Skeet Round Valley (16-12) Mike Smith 74-44 1987 Miami (23-3) Larry Anthony Coconino (20-5) Weldon Mickelson 47-46 (OT) 1985 Round Valley (24-1) Jimmy Skeet Coconino (23-4) Weldon Mickelson 47-46 (OT) 1985 Round Valley (24-3) <t< td=""><td>1997</td><td>Snowflake (30-2)</td><td>Don Godfrey</td><td>Monument Valley</td><td>Robert Nash</td><td>58-45</td></t<>	1997	Snowflake (30-2)	Don Godfrey	Monument Valley	Robert Nash	58-45
1994 Window Rock (22-5) Jimmy Skeet Monument Valley (21-10) Robert Nash 46-45 (OT) 1993 Window Rock (30-0) Jimmy Skeet Monument Valley (21-7) Robert Nash 51-42 1992 Window Rock (29-2) Jimmy Skeet Winslow (31-1) Don Petranovich 53-47 1991 Snowflake (23-8) Mike McCauley Winslow (27-4) Don Petranovich 49-40 1990 Winslow (30-1) Don Petranovich Snowflake (21-9) Mike McCauley 51-50 1989 Winslow (29-0) Don Petranovich Round Valley (23-7) Mike Smith 48-36 1988 Window Rock (25.3) Jimmy Skeet Round Valley (16-12) Mike Smith 74-44 1987 Miami (23-3) Larry Anthony Coconino (20-5) Weldon Mickelson 46-39 1986 Window Rock (24-1) Jimmy Skeet Coconino (23-4) Weldon Mickelson 47-46 (OT) 1985 Round Valley (24-3) Brenda Hall Miami (18-6) Larry Anthony 42-38 (OT) 1984 Snowflake (21-4) Mike	1996	Window Rock (24-7)	Amelia Holtsoi	Monument Valley (22-7)	Robert Nash	74-49
1993 Window Rock (30-0) Jimmy Skeet Monument Valley (21-7) Robert Nash 51-42 1992 Window Rock (29-2) Jimmy Skeet Winslow (31-1) Don Petranovich 53-47 1991 Snowflake (23-8) Mike McCauley Winslow (27-4) Don Petranovich 49-40 1990 Winslow (30-1) Don Petranovich Snowflake (21-9) Mike McCauley 51-50 1989 Winslow (29-0) Don Petranovich Round Valley (23-7) Mlke Smith 48-36 1988 Window Rock (25.3) Jimmy Skeet Round Valley (16-12) Mike Smith 74-44 1987 Miami (23-3) Larry Anthony Coconino (20-5) Weldon Mickelson 46-39 1986 Window Rock (24-1) Jimmy Skeet Coconino (23-4) Weldon Mickelson 47-46 (OT) 1985 Round Valley (24-3) Brenda Hall Miami (18-6) Larry Anthony 42-38 (OT) 1984 Snowflake (21-4) Mike McCauley Safford (19-3) Jack Carrell 38-28 1983 Safford (18-4) Jack Carrell	1995	Window Rock (23-3)	Jimmy Skeet	Winslow (23-6)	Don Petranovich	62-52
1992 Window Rock (29-2) Jimmy Skeet Winslow (31-1) Don Petranovich 53-47 1991 Snowflake (23-8) Mike McCauley Winslow (27-4) Don Petranovich 49-40 1990 Winslow (30-1) Don Petranovich Snowflake (21-9) Mike McCauley 51-50 1989 Winslow (29-0) Don Petranovich Round Valley (23-7) Mlke Smith 48-36 1988 Window Rock (25.3) Jimmy Skeet Round Valley (16-12) Mike Smith 74-44 1987 Miami (23-3) Larry Anthony Coconino (20-5) Weldon Mickelson 46-39 1986 Window Rock (24-1) Jimmy Skeet Coconino (23-4) Weldon Mickelson 47-46 (OT) 1985 Round Valley (24-3) Brenda Hall Miami (18-6) Larry Anthony 42-38 (OT) 1984 Snowflake (21-4) Mike McCauley Safford (19-3) Jack Carrell 38-28 1983 Safford (18-4) Jack Carrell Snowflake (15-8) Mike McCauley 43-39 1982 Snowflake (24-4) Mike McCauley	1994	Window Rock (22-5)	Jimmy Skeet	Monument Valley (21-10)	Robert Nash	46-45 (OT)
1991 Snowflake (23-8) Mike McCauley Winslow (27-4) Don Petranovich 49-40 1990 Winslow (30-1) Don Petranovich Snowflake (21-9) Mike McCauley 51-50 1989 Winslow (29-0) Don Petranovich Round Valley (23-7) Mlke Smith 48-36 1988 Window Rock (25.3) Jimmy Skeet Round Valley (16-12) Mike Smith 74-44 1987 Miami (23-3) Larry Anthony Coconino (20-5) Weldon Mickelson 46-39 1986 Window Rock (24-1) Jimmy Skeet Coconino (23-4) Weldon Mickelson 47-46 (OT) 1985 Round Valley (24-3) Brenda Hall Miami (18-6) Larry Anthony 42-38 (OT) 1984 Snowflake (21-4) Mike McCauley Safford (19-3) Jack Carrell 38-28 1983 Safford (18-4) Jack Carrell Snowflake (15-8) Mike McCauley 43-39 1982 Snowflake (24-4) Mike McCauley Many Farms (unk) (unknown) 50-40 1981 Willcox (21-3) Bob Nelson San	1993	Window Rock (30-0)	Jimmy Skeet	Monument Valley (21-7)	Robert Nash	51-42
1990 Winslow (30-1) Don Petranovich Snowflake (21-9) Mike McCauley 51-50 1989 Winslow (29-0) Don Petranovich Round Valley (23-7) Mlke Smith 48-36 1988 Window Rock (25.3) Jimmy Skeet Round Valley (16-12) Mike Smith 74-44 1987 Miami (23-3) Larry Anthony Coconino (20-5) Weldon Mickelson 46-39 1986 Window Rock (24-1) Jimmy Skeet Coconino (23-4) Weldon Mickelson 47-46 (OT) 1985 Round Valley (24-3) Brenda Hall Miami (18-6) Larry Anthony 42-38 (OT) 1984 Snowflake (21-4) Mike McCauley Safford (19-3) Jack Carrell 38-28 1983 Safford (18-4) Jack Carrell Snowflake (15-8) Mike McCauley 43-39 1982 Snowflake (24-4) Mike McCauley Many Farms (unk) (unknown) 50-40 1981 Willcox (21-3) Bob Nelson San Manuel (19-6) Sheila Baize 41-38 1980 Morenci (19-6) David Woodall Valle	1992	Window Rock (29-2)	Jimmy Skeet	Winslow (31-1)	Don Petranovich	53-47
1989 Winslow (29-0) Don Petranovich Round Valley (23-7) Mike Smith 48-36 1988 Window Rock (25.3) Jimmy Skeet Round Valley (16-12) Mike Smith 74-44 1987 Miami (23-3) Larry Anthony Coconino (20-5) Weldon Mickelson 46-39 1986 Window Rock (24-1) Jimmy Skeet Coconino (23-4) Weldon Mickelson 47-46 (OT) 1985 Round Valley (24-3) Brenda Hall Miami (18-6) Larry Anthony 42-38 (OT) 1984 Snowflake (21-4) Mike McCauley Safford (19-3) Jack Carrell 38-28 1983 Safford (18-4) Jack Carrell Snowflake (15-8) Mike McCauley 43-39 1982 Snowflake (24-4) Mike McCauley Many Farms (unk) (unknown) 50-40 1981 Willcox (21-3) Bob Nelson San Manuel (19-6) Sheila Baize 41-38 1980 Morenci (19-6) David Woodall Valley (Sanders) (19-3) Linda Jones 55-38 1979 Morenci (23-3) Mark Cushman Ray	1991	Snowflake (23-8)	Mike McCauley	Winslow (27-4)	Don Petranovich	49-40
1988 Window Rock (25.3) Jimmy Skeet Round Valley (16-12) Mike Smith 74-44 1987 Miami (23-3) Larry Anthony Coconino (20-5) Weldon Mickelson 46-39 1986 Window Rock (24-1) Jimmy Skeet Coconino (23-4) Weldon Mickelson 47-46 (OT) 1985 Round Valley (24-3) Brenda Hall Miami (18-6) Larry Anthony 42-38 (OT) 1984 Snowflake (21-4) Mike McCauley Safford (19-3) Jack Carrell 38-28 1983 Safford (18-4) Jack Carrell Snowflake (15-8) Mike McCauley 43-39 1982 Snowflake (24-4) Mike McCauley Many Farms (unk) (unknown) 50-40 1981 Willcox (21-3) Bob Nelson San Manuel (19-6) Sheila Baize 41-38 1980 Morenci (19-6) David Woodall Valley (Sanders) (19-3) Linda Jones 55-38 1979 Morenci (23-3) Mark Cushman Ray (16-3) Ken Huish 59-48 1977 Morenci (22-0) Becky Deyo Ray (17-3)	1990	Winslow (30-1)	Don Petranovich	Snowflake (21-9)	Mike McCauley	51-50
1987 Miami (23-3) Larry Anthony Coconino (20-5) Weldon Mickelson 46-39 1986 Window Rock (24-1) Jimmy Skeet Coconino (23-4) Weldon Mickelson 47-46 (OT) 1985 Round Valley (24-3) Brenda Hall Miami (18-6) Larry Anthony 42-38 (OT) 1984 Snowflake (21-4) Mike McCauley Safford (19-3) Jack Carrell 38-28 1983 Safford (18-4) Jack Carrell Snowflake (15-8) Mike McCauley 43-39 1982 Snowflake (24-4) Mike McCauley Many Farms (unk) (unknown) 50-40 1981 Willcox (21-3) Bob Nelson San Manuel (19-6) Sheila Baize 41-38 1980 Morenci (19-6) David Woodall Valley (Sanders) (19-3) Linda Jones 55-38 1979 Morenci (23-3) Mark Cushman Ray (16-3) Ken Huish 59-48 1978 Tuba City (25-1) Janet Lomakema Morenci (17-5) Becky Deyo 53-46 1977 Morenci (22-0) Becky Deyo Ray (17-3)	1989	Winslow (29-0)	Don Petranovich	Round Valley (23-7)	MIke Smith	48-36
1986 Window Rock (24-1) Jimmy Skeet Coconino (23-4) Weldon Mickelson 47-46 (OT) 1985 Round Valley (24-3) Brenda Hall Miami (18-6) Larry Anthony 42-38 (OT) 1984 Snowflake (21-4) Mike McCauley Safford (19-3) Jack Carrell 38-28 1983 Safford (18-4) Jack Carrell Snowflake (15-8) Mike McCauley 43-39 1982 Snowflake (24-4) Mike McCauley Many Farms (unk) (unknown) 50-40 1981 Willcox (21-3) Bob Nelson San Manuel (19-6) Sheila Baize 41-38 1980 Morenci (19-6) David Woodall Valley (Sanders) (19-3) Linda Jones 55-38 1979 Morenci (23-3) Mark Cushman Ray (16-3) Ken Huish 59-48 1978 Tuba City (25-1) Janet Lomakema Morenci (17-5) Becky Deyo 53-46 1977 Morenci (22-0) Becky Deyo Ray (17-3) Edye Alexander 50-38	1988	Window Rock (25.3)	Jimmy Skeet	Round Valley (16-12)	Mike Smith	74-44
1985 Round Valley (24-3) Brenda Hall Miami (18-6) Larry Anthony 42-38 (OT) 1984 Snowflake (21-4) Mike McCauley Safford (19-3) Jack Carrell 38-28 1983 Safford (18-4) Jack Carrell Snowflake (15-8) Mike McCauley 43-39 1982 Snowflake (24-4) Mike McCauley Many Farms (unk) (unknown) 50-40 1981 Willcox (21-3) Bob Nelson San Manuel (19-6) Sheila Baize 41-38 1980 Morenci (19-6) David Woodall Valley (Sanders) (19-3) Linda Jones 55-38 1979 Morenci (23-3) Mark Cushman Ray (16-3) Ken Huish 59-48 1978 Tuba City (25-1) Janet Lomakema Morenci (17-5) Becky Deyo 53-46 1977 Morenci (22-0) Becky Deyo Ray (17-3) Edye Alexander 50-38	1987	Miami (23-3)	Larry Anthony	Coconino (20-5)	Weldon Mickelson	46-39
1984 Snowflake (21-4) Mike McCauley Safford (19-3) Jack Carrell 38-28 1983 Safford (18-4) Jack Carrell Snowflake (15-8) Mike McCauley 43-39 1982 Snowflake (24-4) Mike McCauley Many Farms (unk) (unknown) 50-40 1981 Willcox (21-3) Bob Nelson San Manuel (19-6) Sheila Baize 41-38 1980 Morenci (19-6) David Woodall Valley (Sanders) (19-3) Linda Jones 55-38 1979 Morenci (23-3) Mark Cushman Ray (16-3) Ken Huish 59-48 1978 Tuba City (25-1) Janet Lomakema Morenci (17-5) Becky Deyo 53-46 1977 Morenci (22-0) Becky Deyo Ray (17-3) Edye Alexander 50-38	1986	Window Rock (24-1)	Jimmy Skeet	Coconino (23-4)	Weldon Mickelson	47-46 (OT)
1983 Safford (18-4) Jack Carrell Snowflake (15-8) Mike McCauley 43-39 1982 Snowflake (24-4) Mike McCauley Many Farms (unk) (unknown) 50-40 1981 Willcox (21-3) Bob Nelson San Manuel (19-6) Sheila Baize 41-38 1980 Morenci (19-6) David Woodall Valley (Sanders) (19-3) Linda Jones 55-38 1979 Morenci (23-3) Mark Cushman Ray (16-3) Ken Huish 59-48 1978 Tuba City (25-1) Janet Lomakema Morenci (17-5) Becky Deyo 53-46 1977 Morenci (22-0) Becky Deyo Ray (17-3) Edye Alexander 50-38	1985	Round Valley (24-3)	Brenda Hall	Miami (18-6)	Larry Anthony	42-38 (OT)
1982 Snowflake (24-4) Mike McCauley Many Farms (unk) (unknown) 50-40 1981 Willcox (21-3) Bob Nelson San Manuel (19-6) Sheila Baize 41-38 1980 Morenci (19-6) David Woodall Valley (Sanders) (19-3) Linda Jones 55-38 1979 Morenci (23-3) Mark Cushman Ray (16-3) Ken Huish 59-48 1978 Tuba City (25-1) Janet Lomakema Morenci (17-5) Becky Deyo 53-46 1977 Morenci (22-0) Becky Deyo Ray (17-3) Edye Alexander 50-38	1984	Snowflake (21-4)	Mike McCauley	Safford (19-3)	Jack Carrell	38-28
1981 Willcox (21-3) Bob Nelson San Manuel (19-6) Sheila Baize 41-38 1980 Morenci (19-6) David Woodall Valley (Sanders) (19-3) Linda Jones 55-38 1979 Morenci (23-3) Mark Cushman Ray (16-3) Ken Huish 59-48 1978 Tuba City (25-1) Janet Lomakema Morenci (17-5) Becky Deyo 53-46 1977 Morenci (22-0) Becky Deyo Ray (17-3) Edye Alexander 50-38	1983	Safford (18-4)	Jack Carrell	Snowflake (15-8)	Mike McCauley	43-39
1980 Morenci (19-6) David Woodall Valley (Sanders) (19-3) Linda Jones 55-38 1979 Morenci (23-3) Mark Cushman Ray (16-3) Ken Huish 59-48 1978 Tuba City (25-1) Janet Lomakema Morenci (17-5) Becky Deyo 53-46 1977 Morenci (22-0) Becky Deyo Ray (17-3) Edye Alexander 50-38	1982	Snowflake (24-4)	Mike McCauley	Many Farms (unk)	(unknown)	50-40
1979 Morenci (23-3) Mark Cushman Ray (16-3) Ken Huish 59-48 1978 Tuba City (25-1) Janet Lomakema Morenci (17-5) Becky Deyo 53-46 1977 Morenci (22-0) Becky Deyo Ray (17-3) Edye Alexander 50-38	1981	Willcox (21-3)	Bob Nelson	San Manuel (19-6)	Sheila Baize	41-38
1978 Tuba City (25-1) Janet Lomakema Morenci (17-5) Becky Deyo 53-46 1977 Morenci (22-0) Becky Deyo Ray (17-3) Edye Alexander 50-38	1980	, ,	David Woodall	Valley (Sanders) (19-3)	Linda Jones	55-38
1977 Morenci (22-0) Becky Deyo Ray (17-3) Edye Alexander 50-38	1979	Morenci (23-3)	Mark Cushman	Ray (16-3)	Ken Huish	59-48
	1978	Tuba City (25-1)	Janet Lomakema	Morenci (17-5)	Becky Deyo	53-46
1976 Coolidge (19-2) Beverly Fowler Ray (18-6) Sal Castro 43-40	1977	Morenci (22-0)	Becky Deyo	Ray (17-3)	Edye Alexander	50-38
	1976	Coolidge (19-2)	Beverly Fowler	Ray (18-6)	Sal Castro	43-40



Class 2A

Year	Winning Team	Head Coach	Runner-up Team	Head Coach	Score
2011	Valley Christian (28-2)	Scott Timmer	Thatcher (27-4)	Dave Henson	53-35
2010	Valley Christian	Scott Timmer	Pima	Brad Hemphill	33-28
2009	St. Johns (28-5)	Ken Pulsipher	Willcox (24-4)	Tammy Hall	49-34
2008	Pusch Ridge (32-4)	Lonnie Tvrdy	St. Johns (30-7)	Ken Pulsipher	35-29
2007	Pusch Ridge (32-1)	Lonnie Tvrdy	Camp Verde (26-9)	Mark Showers	46-36
2006	Pusch Ridge (31-2)	Lonnie Tvrdy	Red Mesa (12-14)	Alfred Begay	58-38
2005	Pusch Ridge (30-2)	Lonnie Tvrdy	St. Johns (27-6)	Ken Pulsipher	43-27
2004	Thatcher (27-4)	Lee Marett	St. Johns (29-5)	Ken Pulsipher	46-40
2003	Thatcher (30-3)	Lee Marett	Valley Christian (28-5)	Scott Timmer	38-35
2002	Thatcher (31-1)	David Henson	St. Johns (26-6)	Ken Pulsipher	48-39
2001	Thatcher (29-0)	David Henson	Desert Christian (26-10)	Dennis O'Reilly	53-43 (2OT)
2000	Phoenix Country Day (34-2)	Andy Kiltz	Thatcher (27-1)	David Hensen	38-34 (OT)
1999	Seton Catholic (32-2)	Karen Self	Thatcher (26-4)	David Hensen	39-30
1998	Seton Catholic (32-1)	Karen Self	Thatcher (25-5)	Aaron Crandall	50-43
1997	Seton Catholic (27-3)	Karen Self	Duncan (25-5)	John Payne	65-52
1996	Alchesay (32-1)	Bruce Goode	Seton Catholic (26-2)	Karen Self	55-44
1995	Duncan (28-1)	John Payne	St. Johns (22-10)	Ken Pulsipher	68-49
1994	Tombstone (23-5)	Robert Bristow	Alchesay (23-7)	John Soisson	64-56
1993	St. Johns (22-7)	Ken Pulsipher	Camp Verde (27-3)	John Willey	59-41
1992	St. Johns (26-5)	Ken Pulsipher	Alchesay (22-9)	Downer White	70-51
1991	Arizona Lutheran (24-1)	Bob Gruetzmacher	St. Johns (19-9)	Ken Pulsipher	48-45
1990	Willcox (28-0)	Rodolfo Rivera	Arizona Lutheran (24-2)	Bob Gruetzmacher	60-53
1989	Camp Verde (22-6)	David Williams	Willcox (22-2)	Rodolfo Rivera	40-39
1988	Hopi (26-2)	Kent Knight	Thatcher (21-4)	Bill Sharp	53-50
1987	Thatcher (23-1)	Bill Sharp	Phoenix Christian (19-4)	Mark Shaeffer	37-27
1986	Tombstone (20-2)	John Escarcega	Camp Verde (14-9)	Dave Williams	45-41
1985	Morenci (15-10)	Gary Walton	Benson (20-2)	Peter Bearse	53-36
1984	Round Valley (22-5)	Brenda Hall	Blue Ridge (18-10)	Ferrell Fish	62-48
1983	Thatcher (23-2)	Bill Sharp	Morenci (19-7)	David Woodall	44-43
1982	Blue Ridge (19-8)	Ferrell Fish	Round Valley (24-2)	Brenda Hall	54-53 (OT)
1981	Thatcher (23-3)	Bill Sharp	Round Valley (23-5)	Marlen LeSueur	41-40
1980	Florence (23-1)	John White, Jr.	Round Valley (20-6)	Vernon Jensen	50-31
1979	Florence (18-0)	John White, Jr.	Clifton (20-3)	Don Street	55-31
1978	Florence (20-0)	John White, Jr.	Tombstone (20-6)	Roger Flarrety	39-32
1977	Clifton (18-4)	Don Street	Valley (Sanders) (16-9)	Jeanate Williams	49-47
1976	Clifton (14-2)	Don Street	Round Valley (13-7)	Robert Holland	42-37



Class 1A

2010 Salt Ri 2009 Gilber 2008 Fredor 2007 Fredor	t Christian (27-2) iver (32-4) tt Surrey Garden nia (30-2) nia (19-2) thomas (29-2) nia (25-1)	Daryl Young Shawn Lytle Kerry Pearson Trish Spendlove Noey Tom Vanta Moses	Fort Thomas (22-8) Gila Bend (31-3) Pima Rock Point (23-4) Salt River (14-18)	Lee Haws Dallas Luttrell Brad Hemphill Melvin Arthur	44-31 66-51 42-33 58-53
2009 Gilber 2008 Fredor 2007 Fredor	t Surrey Garden nia (30-2) nia (19-2) 'homas (29-2) nia (25-1)	Kerry Pearson Trish Spendlove Noey Tom	Pima Rock Point (23-4)	Brad Hemphill Melvin Arthur	42-33
2008 Fredor 2007 Fredor	nia (30-2) nia (19-2) 'homas (29-2) nia (25-1)	Trish Spendlove Noey Tom	Rock Point (23-4)	Melvin Arthur	
2007 Fredor	nia (19-2) homas (29-2) nia (25-1)	Noey Tom	The state of the s		58-53
	homas (29-2) nia (25-1)		Salt River (14-18)	Clamater I and -	
2006 Fort T	nia (25-1)	Vanta Moses		Shawn Lytle	50-35
			Pima (20-11)	Brad Hemphill	60-45
2005 Fredo		Linda Kliesen	Salome (21-7)	Byron Maynes	53-34
2004 St. Mic	chael (23-7)	Joe Kubicek	East Fork Lutheran (15-12)	Jess Quintero	65-53
2003 Pima ((24-6)	Brad Hemphill	Cibecue(20-11)	Amy Cole	50-33
2002 Pima ((24-6)	Brad Hemphill	Ft. Thomas (15-7)	Barbara Stauffer	61-48
2001 Joseph	h City (27-5)	Mike Sterkowitz	St. Michael (24-2)	Joey Rollings	52-35
2000 St. Mic	chael (30-6)	Joey Rollings	Joseph City (25-8)	Mike Sterkowitz	57-36
1999 Desert	t Christian (26-6)	Dennis O'Reilly	St. Michael (19-8)	Joey Rollings	38-35
1998 Desert	t Christian (27-4)	Dennis O'Reilly	Seligman (22-9)	Joanne Curley	42-41
1997 St. Mic	chael (21-6)	Joey Rollings	Salome (20-8)	Dan Wolfe	65-41
1996 NW Co	ommunity Christian (22-3)	Phil McKeown	Ft. Thomas (19-5)	Barbara Stauffer	44-37
1995 Seligm	nan (25-3)	Joanne Curley	NW Community Christian (24-3)	Phil McKeown	42-37
1994 St. Mic	chael (26-3)	Gary Morrow	Seligman (24-5)	Joanne Curley	61-49
1993 St. Mic	chael (20-4)	Sister Carol Elya	Seligman (22-3)	Joanne Curley	52-47 (OT)
1992 St. Da	vid (25-4)	Bary Judd	St. Michael (21-7)	Sister Carol Elya	43-37
1991 Fredo	nia (23-3)	Linda Kliesen	Seligman (21-1)	Joanne Curley	55-33
1990 Fredo	nia (24-3)	Linda Kliesen	Joseph City (22-8)	Teddi Baird	34-32
1989 Mayer	r (27-0)	Ray Dowdy	St. Michael (22-5)	Paul Frank	67-53
1988 Joseph	h City (21-5)	Teddi Baird	Mayer (24-1)	Ray Dowdy	55-53
1987 Seligm	nan (21-1)	Joanne Curley	Mayer (18-6)	Ray Dowdy	45-43
1986 Fort T	homas (16-5)	Barbara Stauffer	Tuc. Palo Verde Christian (16-5)	Chuck Winkler	44-37
1985 Fredo	nia (20-2)	Linda Kliesen	St. David (15-7)	Bary Judd	60-56
1984 Pima ((18-6)	Helen Minick	Seligman (22-2)	Gilbert Morales	57-40
1983 St. Da	vid (21-2)	Bary Judd	Tucson Palo Verde Christian (18-4)	Roger Leon	42-34
1982 Seligm	nan (22-1)	Gilbert Morales	St. David (17-8)	Bary Judd	45-39
1981 St. Da	vid (19-4)	Bary Judd	Seligman (20-4)	Gilbert Morales	50-45
1980 St. Da	vid (17-8)	Bary Judd	Grand Canyon (11-5)	Mary Jo Sariscasny	49-37
	h City (27-0)	Duane Jones	Mayer (19-5)	Carrie Soriano	43-28
1978 Joseph	h City (26-1)	Duane Jones	Mayer (20-4)	Carrie Soriano	54-38
1977 Joseph	h City (23-3)	Duane Jones	McNary (unk)	Paul Mata	49-29
1976 Joseph	h City (23-1)	Duane Jones	Valley Union (19-1)	Dale Mortenson	41-35



THE CHECKING ACCOUNT OF CHAMPIONS!

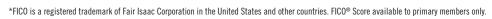


- Easy online and mobile banking
- Tap-to-pay Visa® debit cards
- Free access to your FICO® Score*
- And more!

Special AIA offer

Get \$75 when you open a new MyFree Checking account with eStatements at Mountain America.**





^{**}To qualify for and redeem reward, you must sign up for eStatements at account setup. Reward will be deposited into account within 30 business days after eStatement setup. Account must remain open for minimum of six months from reward date, or it will be debited from account at closing. Limit one reward per person, per household. Offer not available on secondary accounts, account conversions or in combination with any other offer. Employees of Mountain America not eligible. Reward is considered interest and will be reported on IRS Form 1099-INT. Membership required—based on eligibility. Available for a limited time. Promo code: ARIZONAHS







The Preferred Health Care Partner of the Arizona Interscholastic Association

40 Convenient Locations in AZ

NextCare offers affordable, walk-in physicals that will save your family time and money.

- WAHOO!® (Wait At Home Or Office); Pre-register by phone or online and we'll let you know when your exam room will be ready!
- Some other services NextCare offers include:
 - Sprains & Strains
 - Cuts / Lacerations
 - Stitches / Suturing
 - Cold & Flu Treatment
 - And much more
- On-site X-ray & labs to save you time & money.

Sports Physicals \$25

Present at time of visit.

Can only be used for camp & sports physicals

**NextCare does not bill insurance plans for physicals;

payment is due upon service.Offer subject to change. * \$75 with EKG.
Offer valid at all NextCare locations for middle school and high school
athletes and students. Not eligible to enrollees/members of governmental
health plans (e.g., Medicare, Medicaid).



1-888-364-7502 NextCare.com

1-888-364-7502 | NextCare.com

